ALICE IN ALACHUA COUNTY



2021 Point-in-Time Data

Population: 279,238 • Number of Households: 108,189 (5% change from 2019)
Median Household Income: \$56,445 (state average: \$63,062)
Labor Force Participation Rate: 60.3% (state average: 59.1%)
ALICE Households: 32% (state average: 32%) • Households in Poverty: 19% (state average: 13%)

5,000

Total HH's 0

2010

93,820

Financial Hardship Changes Over Time

ALICE is an acronym for Asset Limited, Income Constrained, Employed – households that earn more than the Federal Poverty Level, but less than the basic cost of living for the county (the ALICE Threshold). Households below the ALICE Threshold – ALICE households plus those in poverty – can't afford the essentials.

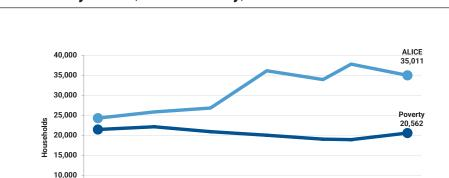
As circumstances change, households may find themselves below or above the ALICE Threshold at different times. While the COVID-19 pandemic brought employment shifts, health struggles, and school/business closures in 2021, it also spurred unprecedented public assistance through pandemic relief measures. In 2019, 56,717 households in Alachua County were below the ALICE Threshold; in 2021 this number changed to 55,573, (a -2% change).

The Cost of Basics Outpaces Wages

The Household Survival Budget reflects the minimum cost to live and work in the modern economy and includes housing, child care, food, transportation, health care, a smartphone plan, and taxes. It does not include savings for emergencies or future goals like college or retirement. The Household Survival Budget is calculated at the county level and varies by household composition, as costs can vary greatly depending on location and household needs.

In 2021, household costs in Alachua County were well above the Federal Poverty Level of \$12,880 for a single adult and \$26,500 for a family of four.

To see costs for different household compositions in Alachua County, visit <u>UnitedForALICE.org/Household-Budgets/</u> <u>Florida</u>



2014

97.215

2016

94,428

2018

97.782

2019

103.024

2021

108,189

Households by Income, Alachua County, 2010-2021

Note: See an interactive version of this data at <u>UnitedForALICE.org/Florida</u> Sources: ALICE Threshold. 2010–2021: American Community Survey. 2010–2021

2012

93,245

Household Survival Budget, Alachua County, 2021

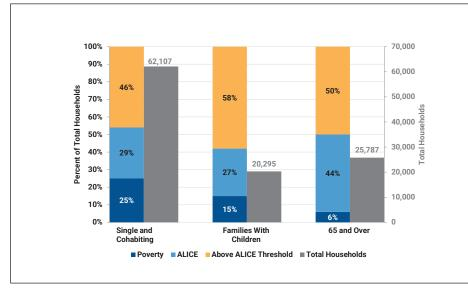
	SINGLE ADULT	2 ADULTS, 1 INFANT, 1 preschooler
Monthly Costs and Credits		
Housing – Rent	\$899	\$1,125
Housing – Utilities	\$154	\$292
Child Care	-	\$1,542
Food	\$486	\$1,326
Transportation	\$359	\$836
Health Care	\$224	\$854
Technology	\$75	\$110
Miscellaneous	\$220	\$608
Tax Payments	\$334	\$1,034
Tax Credits	\$0	-\$1,267
Monthly Total	\$2,751	\$6,460
ANNUAL TOTAL	\$33,012	\$77,520
Hourly Wage*	\$16.51	\$38.76

Groups with the largest number of households below the ALICE Threshold tend to also be the largest demographic groups. However, when looking at the percentage of each group that is below the ALICE Threshold, some groups are more likely to be ALICE than others.

By addressing the disparities in financial hardship by county demographics, community members can move toward more equitable solutions.

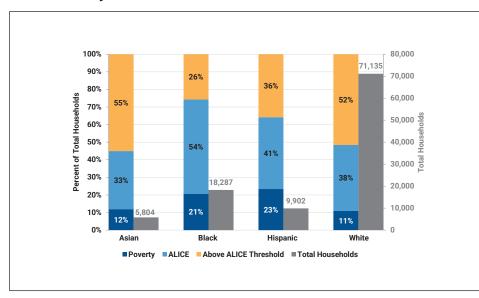
Visit UnitedForALICE.org/Florida to view more national, state, and county data.

Household Financial Status by Household Type, Alachua County, 2021



Source: ALICE Threshold, 2021; American Community Survey, 2021

Household Financial Status by Race/Ethnicity, Alachua County, 2021



Note: All racial categories are for one race alone. Race and ethnicity are overlapping categories; the Asian and Black groups may include Hispanic households. The White group includes only White, non-Hispanic households. The Hispanic group may include households of any race.

Source: ALICE Threshold, 2021; American Community Survey, 2021

Alachua County, 2021

Town	Total Households	% ALICE & Poverty
Gainesville CCD	71,923	59%
Hawthorne CCD	2,110	66%
High Springs-Alachua CCD	16,846	43%
Micanopy CCD	1,313	50%
Newberry-Archer CCD	9,513	38%
Waldo CCD	3,298	61%

ALICE IN BAKER COUNTY

2021 Point-in-Time Data

ALICE

Population: 28,003 • Number of Households: 8,532 (-2% change from 2019)
Median Household Income: \$63,860 (state average: \$63,062)
Labor Force Participation Rate: 54.5% (state average: 59.1%)
ALICE Households: 26% (state average: 32%) • Households in Poverty: 10% (state average: 13%)

Financial Hardship Changes Over Time

ALICE is an acronym for Asset Limited, Income Constrained, Employed – households that earn more than the Federal Poverty Level, but less than the basic cost of living for the county (the ALICE Threshold). Households below the ALICE Threshold – ALICE households plus those in poverty – can't afford the essentials.

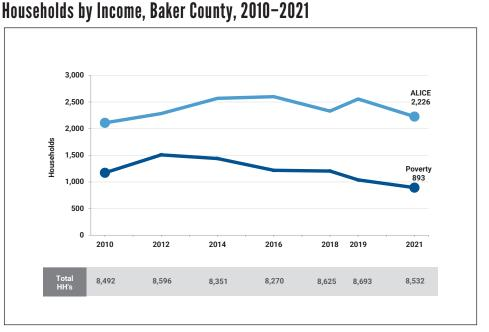
As circumstances change, households may find themselves below or above the ALICE Threshold at different times. While the COVID-19 pandemic brought employment shifts, health struggles, and school/business closures in 2021, it also spurred unprecedented public assistance through pandemic relief measures. In 2019, 3,594 households in Baker County were below the ALICE Threshold; in 2021 this number changed to 3,119, (a -13% change).

The Cost of Basics Outpaces Wages

The Household Survival Budget reflects the minimum cost to live and work in the modern economy and includes housing, child care, food, transportation, health care, a smartphone plan, and taxes. It does not include savings for emergencies or future goals like college or retirement. The Household Survival Budget is calculated at the county level and varies by household composition, as costs can vary greatly depending on location and household needs.

In 2021, household costs in Baker County were well above the Federal Poverty Level of \$12,880 for a single adult and \$26,500 for a family of four.

To see costs for different household compositions in Baker County, visit <u>UnitedForALICE.org/Household-Budgets/</u> <u>Florida</u>



Note: See an interactive version of this data at <u>UnitedForALICE.org/Florida</u> Sources: ALICE Threshold, 2010–2021; American Community Survey, 2010–2021

Household Survival Budget, Baker County, 2021

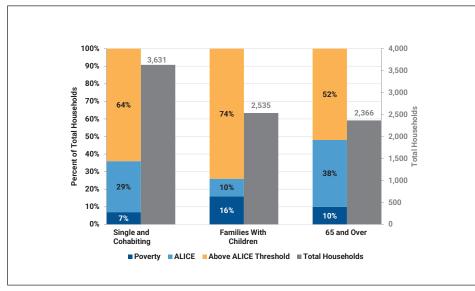
	SINGLE ADULT	2 ADULTS, 1 INFANT, 1 preschooler
Monthly Costs and Credits		
Housing – Rent	\$376	\$498
Housing – Utilities	\$154	\$292
Child Care	-	\$1,021
Food	\$405	\$1,105
Transportation	\$359	\$836
Health Care	\$224	\$854
Technology	\$75	\$110
Miscellaneous	\$159	\$472
Tax Payments	\$206	\$738
Tax Credits	\$0	-\$1,111
Monthly Total	\$1,958	\$4,815
ANNUAL TOTAL	\$23,496	\$57,780
Hourly Wage*	\$11.75	\$28.89

Groups with the largest number of households below the ALICE Threshold tend to also be the largest demographic groups. However, when looking at the percentage of each group that is below the ALICE Threshold, some groups are more likely to be ALICE than others.

By addressing the disparities in financial hardship by county demographics, community members can move toward more equitable solutions.

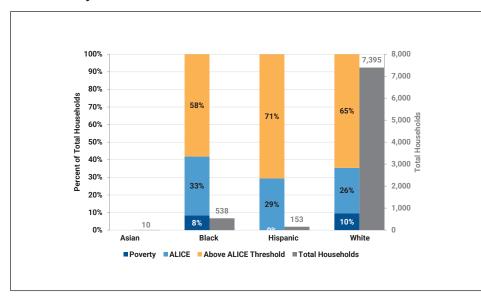
Visit UnitedForALICE.org/Florida to view more national, state, and county data.

Household Financial Status by Household Type, Baker County, 2021



Source: ALICE Threshold, 2021; American Community Survey, 2021

Household Financial Status by Race/Ethnicity, Baker County, 2021



Note: All racial categories are for one race alone. Race and ethnicity are overlapping categories; the Asian and Black groups may include Hispanic households. The White group includes only White, non-Hispanic households. The Hispanic group may include households of any race.

Source: ALICE Threshold, 2021; American Community Survey, 2021

Baker County, 2021

Town	Total Households	% ALICE & Poverty
Macclenny CCD	4,848	32%
Sanderson CCD	3,684	42%

ALICE IN BAY COUNTY





Population: 179,168 • Number of Households: 79,532 (15% change from 2019)
Median Household Income: \$60,557 (state average: \$63,062)
Labor Force Participation Rate: 63.4% (state average: 59.1%)
ALICE Households: 26% (state average: 32%) • Households in Poverty: 12% (state average: 13%)

Financial Hardship Changes Over Time

ALICE is an acronym for Asset Limited, Income Constrained, Employed – households that earn more than the Federal Poverty Level, but less than the basic cost of living for the county (the ALICE Threshold). Households below the ALICE Threshold – ALICE households plus those in poverty – can't afford the essentials.

As circumstances change, households may find themselves below or above the ALICE Threshold at different times. While the COVID-19 pandemic brought employment shifts, health struggles, and school/business closures in 2021, it also spurred unprecedented public assistance through pandemic relief measures. In 2019, 25,784 households in Bay County were below the ALICE Threshold; in 2021 this number changed to 30,168, (a 17% change).

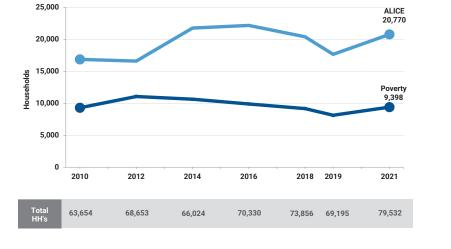
The Cost of Basics Outpaces Wages

The Household Survival Budget reflects the minimum cost to live and work in the modern economy and includes housing, child care, food, transportation, health care, a smartphone plan, and taxes. It does not include savings for emergencies or future goals like college or retirement. The Household Survival Budget is calculated at the county level and varies by household composition, as costs can vary greatly depending on location and household needs.

In 2021, household costs in Bay County were well above the Federal Poverty Level of \$12,880 for a single adult and \$26,500 for a family of four.

To see costs for different household compositions in Bay County, visit <u>UnitedForALICE.org/Household-Budgets/</u> <u>Florida</u>





Note: See an interactive version of this data at <u>UnitedForALICE.org/Florida</u> Sources: ALICE Threshold, 2010–2021; American Community Survey, 2010–2021

Household Survival Budget, Bay County, 2021

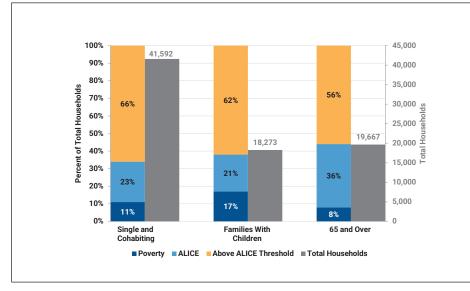
	SINGLE ADULT	2 ADULTS, 1 INFANT, 1 preschooler
Monthly Costs and Credits		
Housing – Rent	\$701	\$796
Housing – Utilities	\$154	\$292
Child Care	-	\$1,396
Food	\$453	\$1,235
Transportation	\$359	\$836
Health Care	\$224	\$854
Technology	\$75	\$110
Miscellaneous	\$197	\$552
Tax Payments	\$284	\$912
Tax Credits	\$0	-\$1,267
Monthly Total	\$2,447	\$5,716
ANNUAL TOTAL	\$29,364	\$68,592
Hourly Wage*	\$14.68	\$34.30

Groups with the largest number of households below the ALICE Threshold tend to also be the largest demographic groups. However, when looking at the percentage of each group that is below the ALICE Threshold, some groups are more likely to be ALICE than others.

By addressing the disparities in financial hardship by county demographics, community members can move toward more equitable solutions.

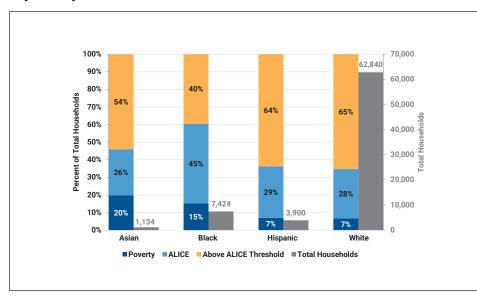
Visit UnitedForALICE.org/Florida to view more national, state, and county data.

Household Financial Status by Household Type, Bay County, 2021



Source: ALICE Threshold, 2021; American Community Survey, 2021

Household Financial Status by Race/Ethnicity, Bay County, 2021



Note: All racial categories are for one race alone. Race and ethnicity are overlapping categories; the Asian and Black groups may include Hispanic households. The White group includes only White, non-Hispanic households. The Hispanic group may include households of any race.

Source: ALICE Threshold, 2021; American Community Survey, 2021

Bay County, 2021

Town	Total Households	% ALICE & Poverty
Lynn Haven CCD	9,030	30%
Mexico Beach CCD	954	28%
Panama City CCD	34,470	45%
Panama City Beaches CCD	21,102	33%
Southport CCD	4,134	44%
Youngstown CCD	3,191	45%

ALICE IN BRADFORD COUNTY





Population: 27,928 • Number of Households: 8,967 (-2% change from 2019)
Median Household Income: \$48,803 (state average: \$63,062)
Labor Force Participation Rate: 48.5% (state average: 59.1%)
ALICE Households: 30% (state average: 32%) • Households in Poverty: 20% (state average: 13%)

Financial Hardship Changes Over Time

ALICE is an acronym for Asset Limited, Income Constrained, Employed – households that earn more than the Federal Poverty Level, but less than the basic cost of living for the county (the ALICE Threshold). Households below the ALICE Threshold – ALICE households plus those in poverty – can't afford the essentials.

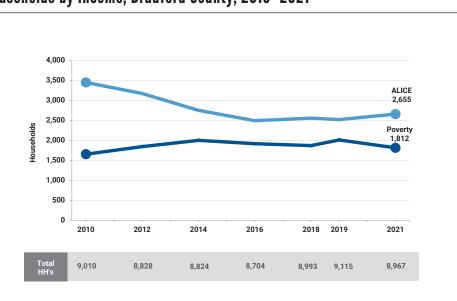
As circumstances change, households may find themselves below or above the ALICE Threshold at different times. While the COVID-19 pandemic brought employment shifts, health struggles, and school/business closures in 2021, it also spurred unprecedented public assistance through pandemic relief measures. In 2019, 4,526 households in Bradford County were below the ALICE Threshold; in 2021 this number changed to 4,467, (a -1% change).

The Cost of Basics Outpaces Wages

The Household Survival Budget reflects the minimum cost to live and work in the modern economy and includes housing, child care, food, transportation, health care, a smartphone plan, and taxes. It does not include savings for emergencies or future goals like college or retirement. The Household Survival Budget is calculated at the county level and varies by household composition, as costs can vary greatly depending on location and household needs.

In 2021, household costs in Bradford County were well above the Federal Poverty Level of \$12,880 for a single adult and \$26,500 for a family of four.

To see costs for different household compositions in Bradford County, visit <u>UnitedForALICE.org/Household-Budgets/</u> <u>Florida</u>



Households by Income, Bradford County, 2010-2021

Note: See an interactive version of this data at <u>UnitedForALICE.org/Florida</u> Sources: ALICE Threshold, 2010–2021; American Community Survey, 2010–2021

Household Survival Budget, Bradford County, 2021

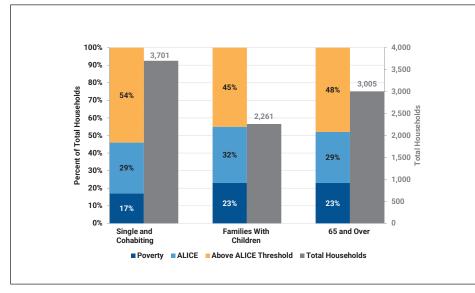
	SINGLE ADULT	2 ADULTS, 1 INFANT, 1 preschooler
Monthly Costs and Credits		
Housing – Rent	\$483	\$451
Housing – Utilities	\$154	\$292
Child Care	-	\$1,229
Food	\$402	\$1,097
Transportation	\$359	\$836
Health Care	\$224	\$854
Technology	\$75	\$110
Miscellaneous	\$170	\$487
Tax Payments	\$226	\$772
Tax Credits	\$0	-\$1,215
Monthly Total	\$2,093	\$4,913
ANNUAL TOTAL	\$25,116	\$58,956
Hourly Wage*	\$12.56	\$29.48

Groups with the largest number of households below the ALICE Threshold tend to also be the largest demographic groups. However, when looking at the percentage of each group that is below the ALICE Threshold, some groups are more likely to be ALICE than others.

By addressing the disparities in financial hardship by county demographics, community members can move toward more equitable solutions.

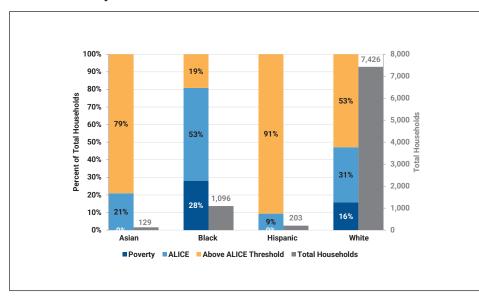
Visit UnitedForALICE.org/Florida to view more national, state, and county data.

Household Financial Status by Household Type, Bradford County, 2021



Source: ALICE Threshold, 2021; American Community Survey, 2021

Household Financial Status by Race/Ethnicity, Bradford County, 2021



Note: All racial categories are for one race alone. Race and ethnicity are overlapping categories; the Asian and Black groups may include Hispanic households. The White group includes only White, non-Hispanic households. The Hispanic group may include households of any race.

Source: ALICE Threshold, 2021; American Community Survey, 2021

Town	Total Households	% ALICE & Poverty
Brooker CCD	367	26%
Hampton CCD	2,374	45%
Lawtey CCD	1,615	47%
Starke CCD	4,611	55%

ALICE IN BREVARD COUNTY





Population: 616,628 • Number of Households: 254,314 (11% change from 2019)
Median Household Income: \$65,333 (state average: \$63,062)
Labor Force Participation Rate: 56.3% (state average: 59.1%)
ALICE Households: 34% (state average: 32%) • Households in Poverty: 11% (state average: 13%)

Financial Hardship Changes Over Time

ALICE is an acronym for Asset Limited, Income Constrained, Employed – households that earn more than the Federal Poverty Level, but less than the basic cost of living for the county (the ALICE Threshold). Households below the ALICE Threshold – ALICE households plus those in poverty – can't afford the essentials.

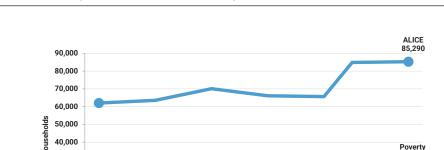
As circumstances change, households may find themselves below or above the ALICE Threshold at different times. While the COVID-19 pandemic brought employment shifts, health struggles, and school/business closures in 2021, it also spurred unprecedented public assistance through pandemic relief measures. In 2019, 103,809 households in Brevard County were below the ALICE Threshold; in 2021 this number changed to 112,197, (a 8% change).

The Cost of Basics Outpaces Wages

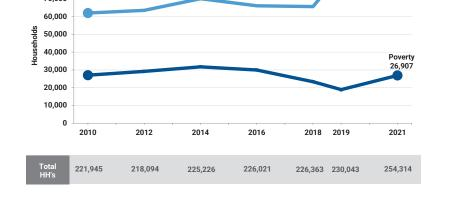
The Household Survival Budget reflects the minimum cost to live and work in the modern economy and includes housing, child care, food, transportation, health care, a smartphone plan, and taxes. It does not include savings for emergencies or future goals like college or retirement. The Household Survival Budget is calculated at the county level and varies by household composition, as costs can vary greatly depending on location and household needs.

In 2021, household costs in Brevard County were well above the Federal Poverty Level of \$12,880 for a single adult and \$26,500 for a family of four.

To see costs for different household compositions in Brevard County, visit <u>UnitedForALICE.org/Household-Budgets/</u> <u>Florida</u>



Households by Income, Brevard County, 2010-2021



Note: See an interactive version of this data at <u>UnitedForALICE.org/Florida</u> Sources: ALICE Threshold, 2010–2021; American Community Survey, 2010–2021

Household Survival Budget, Brevard County, 2021

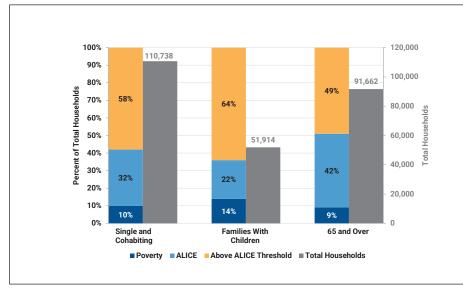
	SINGLE ADULT	2 ADULTS, 1 INFANT, 1 preschooler
Monthly Costs and Credits		
Housing – Rent	\$605	\$842
Housing – Utilities	\$154	\$292
Child Care	-	\$1,562
Food	\$467	\$1,273
Transportation	\$359	\$836
Health Care	\$224	\$854
Technology	\$75	\$110
Miscellaneous	\$188	\$577
Tax Payments	\$267	\$966
Tax Credits	\$0	-\$1,267
Monthly Total	\$2,339	\$6,045
ANNUAL TOTAL	\$28,068	\$72,540
Hourly Wage*	\$14.03	\$36.27

Groups with the largest number of households below the ALICE Threshold tend to also be the largest demographic groups. However, when looking at the percentage of each group that is below the ALICE Threshold, some groups are more likely to be ALICE than others.

By addressing the disparities in financial hardship by county demographics, community members can move toward more equitable solutions.

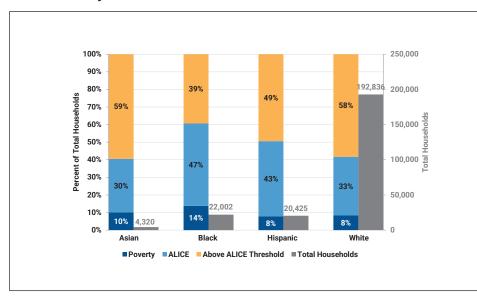
Visit UnitedForALICE.org/Florida to view more national, state, and county data.

Household Financial Status by Household Type, Brevard County, 2021



Source: ALICE Threshold, 2021; American Community Survey, 2021

Household Financial Status by Race/Ethnicity, Brevard County, 2021



Note: All racial categories are for one race alone. Race and ethnicity are overlapping categories; the Asian and Black groups may include Hispanic households. The White group includes only White, non-Hispanic households. The Hispanic group may include households of any race.

Source: ALICE Threshold, 2021; American Community Survey, 2021

Brevard County, 2021

Town	Total Households	% ALICE & Poverty
Cocoa Beach-Cape Canaveral CCD	13,085	44%
Cocoa-Rockledge CCD	51,023	43%
Indialantic-Melbourne Beach CCD	19,880	33%
Malabar CCD	7,979	51%
Melbourne CCD	54,691	44%
Melbourne Shores- Floridana Beach CCD	3,890	35%
Merritt Island CCD	17,550	35%
Palm Bay CCD	41,747	51%
Titusville CCD	29,257	51%
West Brevard CCD	3,555	22%

ALICE IN BROWARD COUNTY



2021 Point-in-Time Data

Population: 1,930,983 • Number of Households: 747,715 (6% change from 2019)
Median Household Income: \$65,747 (state average: \$63,062)
Labor Force Participation Rate: 66.2% (state average: 59.1%)
ALICE Households: 33% (state average: 32%) • Households in Poverty: 13% (state average: 13%)

Financial Hardship Changes Over Time

ALICE is an acronym for Asset Limited, Income Constrained, Employed – households that earn more than the Federal Poverty Level, but less than the basic cost of living for the county (the ALICE Threshold). Households below the ALICE Threshold – ALICE households plus those in poverty – can't afford the essentials.

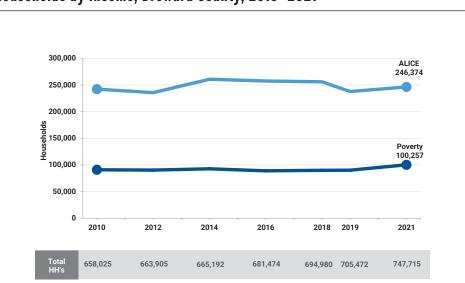
As circumstances change, households may find themselves below or above the ALICE Threshold at different times. While the COVID-19 pandemic brought employment shifts, health struggles, and school/business closures in 2021, it also spurred unprecedented public assistance through pandemic relief measures. In 2019, 327,904 households in Broward County were below the ALICE Threshold; in 2021 this number changed to 346,631, (a 6% change).

The Cost of Basics Outpaces Wages

The Household Survival Budget reflects the minimum cost to live and work in the modern economy and includes housing, child care, food, transportation, health care, a smartphone plan, and taxes. It does not include savings for emergencies or future goals like college or retirement. The Household Survival Budget is calculated at the county level and varies by household composition, as costs can vary greatly depending on location and household needs.

In 2021, household costs in Broward County were well above the Federal Poverty Level of \$12,880 for a single adult and \$26,500 for a family of four.

To see costs for different household compositions in Broward County, visit <u>UnitedForALICE.org/Household-Budgets/</u> <u>Florida</u>



Households by Income, Broward County, 2010-2021

Note: See an interactive version of this data at <u>UnitedForALICE.org/Florida</u> Sources: ALICE Threshold, 2010–2021; American Community Survey, 2010–2021

Household Survival Budget, Broward County, 2021

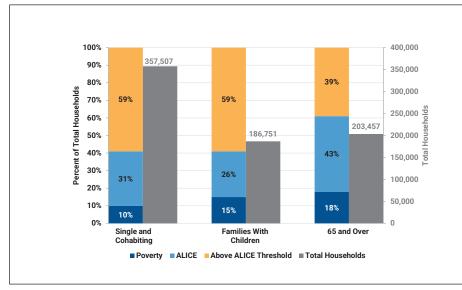
	SINGLE ADULT	2 ADULTS, 1 INFANT, 1 preschooler
Monthly Costs and Credits		
Housing – Rent	\$905	\$1,218
Housing – Utilities	\$154	\$292
Child Care	-	\$1,542
Food	\$481	\$1,311
Transportation	\$359	\$836
Health Care	\$224	\$854
Technology	\$75	\$110
Miscellaneous	\$220	\$616
Tax Payments	\$334	\$1,051
Tax Credits	\$0	-\$1,267
Monthly Total	\$2,752	\$6,563
ANNUAL TOTAL	\$33,024	\$78,756
Hourly Wage*	\$16.51	\$39.38

Groups with the largest number of households below the ALICE Threshold tend to also be the largest demographic groups. However, when looking at the percentage of each group that is below the ALICE Threshold, some groups are more likely to be ALICE than others.

By addressing the disparities in financial hardship by county demographics, community members can move toward more equitable solutions.

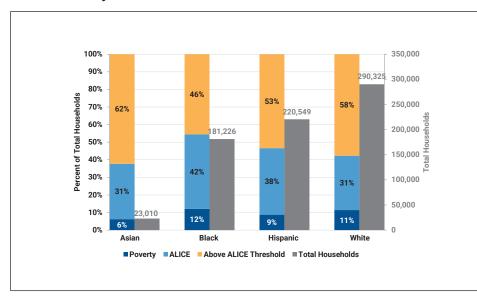
Visit UnitedForALICE.org/Florida to view more national, state, and county data.

Household Financial Status by Household Type, Broward County, 2021



Source: ALICE Threshold, 2021; American Community Survey, 2021

Household Financial Status by Race/Ethnicity, Broward County, 2021



Note: All racial categories are for one race alone. Race and ethnicity are overlapping categories; the Asian and Black groups may include Hispanic households. The White group includes only White, non-Hispanic households. The Hispanic group may include households of any race.

Source: ALICE Threshold, 2021; American Community Survey, 2021

not match county-level numbers because data is not available for the smallest County Subdivisions, and county-level data is often 1-year estimates.

Broward County, 2021

Town	Total Households	% ALICE & Poverty
Coral Springs-Margate CCD	88,829	48%
Davie CCD	73,050	31%
Deerfield Beach CCD	76,888	42%
Fort Lauderdale CCD	129,542	50%
Hallandale Beach CCD	23,470	62%
Hollywood CCD	75,188	53%
Miramar-Pembroke Pines CCD	105,781	41%
Plantation CCD	112,174	50%
Pompano Beach CCD	47,542	55%

ALICE IN CALHOUN COUNTY



2021 Point-in-Time Data

Population: 13,863 • Number of Households: 4,495 (0% change from 2019)
Median Household Income: \$38,098 (state average: \$63,062)
Labor Force Participation Rate: 42.1% (state average: 59.1%)
ALICE Households: 39% (state average: 32%) • Households in Poverty: 19% (state average: 13%)

Financial Hardship Changes Over Time

ALICE is an acronym for Asset Limited, Income Constrained, Employed – households that earn more than the Federal Poverty Level, but less than the basic cost of living for the county (the ALICE Threshold). Households below the ALICE Threshold – ALICE households plus those in poverty – can't afford the essentials.

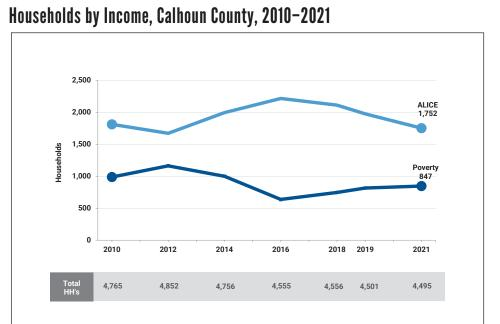
As circumstances change, households may find themselves below or above the ALICE Threshold at different times. While the COVID-19 pandemic brought employment shifts, health struggles, and school/business closures in 2021, it also spurred unprecedented public assistance through pandemic relief measures. In 2019, 2,792 households in Calhoun County were below the ALICE Threshold; in 2021 this number changed to 2,599, (a -7% change).

The Cost of Basics Outpaces Wages

The Household Survival Budget reflects the minimum cost to live and work in the modern economy and includes housing, child care, food, transportation, health care, a smartphone plan, and taxes. It does not include savings for emergencies or future goals like college or retirement. The Household Survival Budget is calculated at the county level and varies by household composition, as costs can vary greatly depending on location and household needs.

In 2021, household costs in Calhoun County were well above the Federal Poverty Level of \$12,880 for a single adult and \$26,500 for a family of four.

To see costs for different household compositions in Calhoun County, visit <u>UnitedForALICE.org/Household-Budgets/</u> <u>Florida</u>



Note: See an interactive version of this data at <u>UnitedForALICE.org/Florida</u> Sources: ALICE Threshold, 2010–2021; American Community Survey, 2010–2021

Household Survival Budget, Calhoun County, 2021

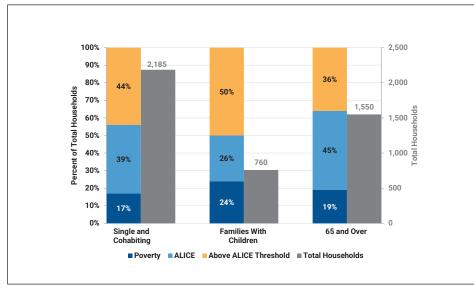
	SINGLE ADULT	2 ADULTS, 1 INFANT, 1 preschooler
Monthly Costs and Credits		
Housing – Rent	\$475	\$442
Housing – Utilities	\$154	\$292
Child Care	-	\$979
Food	\$411	\$1,120
Transportation	\$359	\$836
Health Care	\$224	\$854
Technology	\$75	\$110
Miscellaneous	\$170	\$463
Tax Payments	\$226	\$721
Tax Credits	\$0	-\$1,090
Monthly Total	\$2,094	\$4,727
ANNUAL TOTAL	\$25,128	\$56,724
Hourly Wage*	\$12.56	\$28.36

Groups with the largest number of households below the ALICE Threshold tend to also be the largest demographic groups. However, when looking at the percentage of each group that is below the ALICE Threshold, some groups are more likely to be ALICE than others.

By addressing the disparities in financial hardship by county demographics, community members can move toward more equitable solutions.

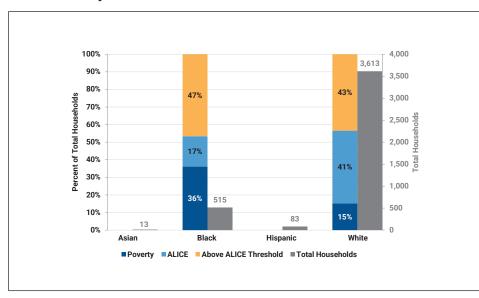
Visit UnitedForALICE.org/Florida to view more national, state, and county data.

Household Financial Status by Household Type, Calhoun County, 2021



Source: ALICE Threshold, 2021; American Community Survey, 2021

Household Financial Status by Race/Ethnicity, Calhoun County, 2021



Note: All racial categories are for one race alone. Race and ethnicity are overlapping categories; the Asian and Black groups may include Hispanic households. The White group includes only White, non-Hispanic households. The Hispanic group may include households of any race.

Source: ALICE Threshold, 2021; American Community Survey, 2021

Town	Total Households	% ALICE & Poverty
Altha CCD	830	62%
Blountstown CCD	2,221	57%
West Calhoun CCD	1,444	57%

Calhoun County, 2021

ALICE IN CHARLOTTE COUNTY



2021 Point-in-Time Data

Population: 194,843 • Number of Households: 88,988 (16% change from 2019)
Median Household Income: \$59,285 (state average: \$63,062)
Labor Force Participation Rate: 42.1% (state average: 59.1%)
ALICE Households: 32% (state average: 32%) • Households in Poverty: 11% (state average: 13%)

Financial Hardship Changes Over Time

ALICE is an acronym for Asset Limited, Income Constrained, Employed – households that earn more than the Federal Poverty Level, but less than the basic cost of living for the county (the ALICE Threshold). Households below the ALICE Threshold – ALICE households plus those in poverty – can't afford the essentials.

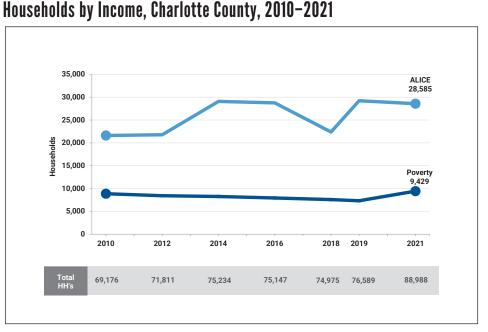
As circumstances change, households may find themselves below or above the ALICE Threshold at different times. While the COVID-19 pandemic brought employment shifts, health struggles, and school/business closures in 2021, it also spurred unprecedented public assistance through pandemic relief measures. In 2019, 36,548 households in Charlotte County were below the ALICE Threshold; in 2021 this number changed to 38,014, (a 4% change).

The Cost of Basics Outpaces Wages

The Household Survival Budget reflects the minimum cost to live and work in the modern economy and includes housing, child care, food, transportation, health care, a smartphone plan, and taxes. It does not include savings for emergencies or future goals like college or retirement. The Household Survival Budget is calculated at the county level and varies by household composition, as costs can vary greatly depending on location and household needs.

In 2021, household costs in Charlotte County were well above the Federal Poverty Level of \$12,880 for a single adult and \$26,500 for a family of four.

To see costs for different household compositions in Charlotte County, visit <u>UnitedForALICE.org/Household-Budgets/</u> <u>Florida</u>



Note: See an interactive version of this data at <u>UnitedForALICE.org/Florida</u> Sources: ALICE Threshold, 2010–2021; American Community Survey, 2010–2021

Household Survival Budget, Charlotte County, 2021

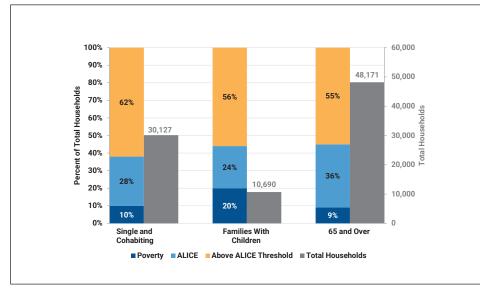
	SINGLE ADULT	2 ADULTS, 1 INFANT, 1 preschooler
Monthly Costs and Credits		
Housing – Rent	\$645	\$775
Housing – Utilities	\$154	\$292
Child Care	-	\$1,458
Food	\$450	\$1,227
Transportation	\$359	\$836
Health Care	\$224	\$854
Technology	\$75	\$110
Miscellaneous	\$191	\$555
Tax Payments	\$272	\$919
Tax Credits	\$0	-\$1,267
Monthly Total	\$2,370	\$5,759
ANNUAL TOTAL	\$28,440	\$69,108
Hourly Wage*	\$14.22	\$34.55

Groups with the largest number of households below the ALICE Threshold tend to also be the largest demographic groups. However, when looking at the percentage of each group that is below the ALICE Threshold, some groups are more likely to be ALICE than others.

By addressing the disparities in financial hardship by county demographics, community members can move toward more equitable solutions.

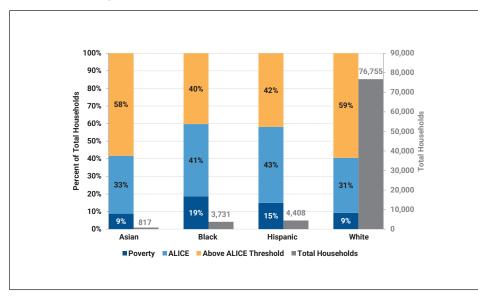
Visit UnitedForALICE.org/Florida to view more national, state, and county data.

Household Financial Status by Household Type, Charlotte County, 2021



Source: ALICE Threshold, 2021; American Community Survey, 2021

Household Financial Status by Race/Ethnicity, Charlotte County, 2021



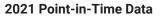
Note: All racial categories are for one race alone. Race and ethnicity are overlapping categories; the Asian and Black groups may include Hispanic households. The White group includes only White, non-Hispanic households. The Hispanic group may include households of any race.

Source: ALICE Threshold, 2021; American Community Survey, 2021

Charlotte County, 2021

Town	Total Households	% ALICE & Poverty
Grove City-Rotonda CCD	21,068	43%
Port Charlotte CCD	42,262	44%
Punta Gorda CCD	19,425	41%

ALICE IN CITRUS COUNTY





Population: 158,083 • Number of Households: 68,269 (6% change from 2019)
Median Household Income: \$47,197 (state average: \$63,062)
Labor Force Participation Rate: 36.8% (state average: 59.1%)
ALICE Households: 38% (state average: 32%) • Households in Poverty: 15% (state average: 13%)

Financial Hardship Changes Over Time

ALICE is an acronym for Asset Limited, Income Constrained, Employed – households that earn more than the Federal Poverty Level, but less than the basic cost of living for the county (the ALICE Threshold). Households below the ALICE Threshold – ALICE households plus those in poverty – can't afford the essentials.

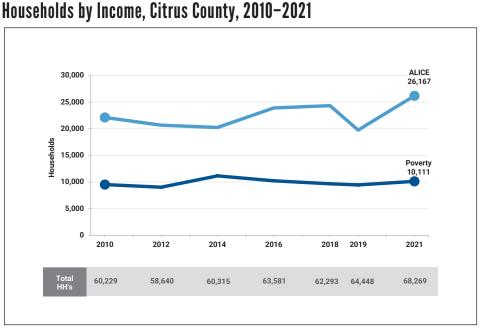
As circumstances change, households may find themselves below or above the ALICE Threshold at different times. While the COVID-19 pandemic brought employment shifts, health struggles, and school/business closures in 2021, it also spurred unprecedented public assistance through pandemic relief measures. In 2019, 29,170 households in Citrus County were below the ALICE Threshold; in 2021 this number changed to 36,278, (a 24% change).

The Cost of Basics Outpaces Wages

The Household Survival Budget reflects the minimum cost to live and work in the modern economy and includes housing, child care, food, transportation, health care, a smartphone plan, and taxes. It does not include savings for emergencies or future goals like college or retirement. The Household Survival Budget is calculated at the county level and varies by household composition, as costs can vary greatly depending on location and household needs.

In 2021, household costs in Citrus County were well above the Federal Poverty Level of \$12,880 for a single adult and \$26,500 for a family of four.

To see costs for different household compositions in Citrus County, visit <u>UnitedForALICE.org/Household-Budgets/</u> <u>Florida</u>



Note: See an interactive version of this data at <u>UnitedForALICE.org/Florida</u> Sources: ALICE Threshold, 2010–2021; American Community Survey, 2010–2021

Household Survival Budget, Citrus County, 2021

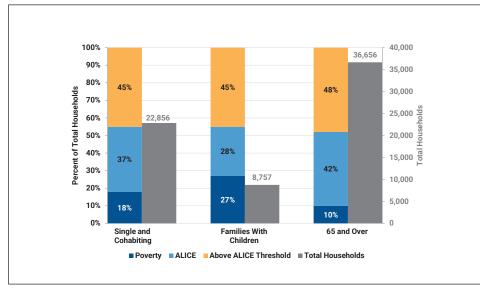
	SINGLE ADULT	2 ADULTS, 1 INFANT, 1 preschooler
Monthly Costs and Credits		
Housing – Rent	\$505	\$603
Housing – Utilities	\$154	\$292
Child Care	-	\$1,083
Food	\$464	\$1,265
Transportation	\$359	\$836
Health Care	\$224	\$854
Technology	\$75	\$110
Miscellaneous	\$178	\$504
Tax Payments	\$244	\$809
Tax Credits	\$0	-\$1,142
Monthly Total	\$2,203	\$5,214
ANNUAL TOTAL	\$26,436	\$62,568
Hourly Wage*	\$13.22	\$31.28

Groups with the largest number of households below the ALICE Threshold tend to also be the largest demographic groups. However, when looking at the percentage of each group that is below the ALICE Threshold, some groups are more likely to be ALICE than others.

By addressing the disparities in financial hardship by county demographics, community members can move toward more equitable solutions.

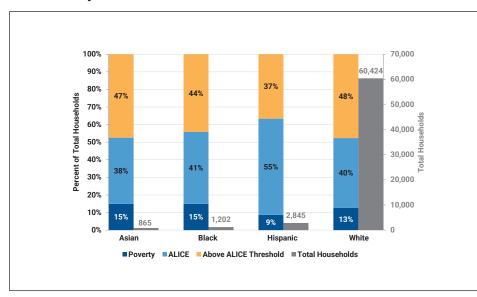
Visit UnitedForALICE.org/Florida to view more national, state, and county data.

Household Financial Status by Household Type, Citrus County, 2021



Source: ALICE Threshold, 2021; American Community Survey, 2021

Household Financial Status by Race/Ethnicity, Citrus County, 2021



Note: All racial categories are for one race alone. Race and ethnicity are overlapping categories; the Asian and Black groups may include Hispanic households. The White group includes only White, non-Hispanic households. The Hispanic group may include households of any race.

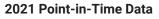
Source: ALICE Threshold, 2021; American Community Survey, 2021

Town Total % ALICE & Households Poverty

Crystal River CCD	32,166	49%
Inverness CCD	33,677	56%

Citrus County, 2021

ALICE IN CLAY COUNTY





Population: 222,361 • Number of Households: 80,459 (6% change from 2019)
Median Household Income: \$76,679 (state average: \$63,062)
Labor Force Participation Rate: 62.1% (state average: 59.1%)
ALICE Households: 27% (state average: 32%) • Households in Poverty: 7% (state average: 13%)

Financial Hardship Changes Over Time

ALICE is an acronym for Asset Limited, Income Constrained, Employed – households that earn more than the Federal Poverty Level, but less than the basic cost of living for the county (the ALICE Threshold). Households below the ALICE Threshold – ALICE households plus those in poverty – can't afford the essentials.

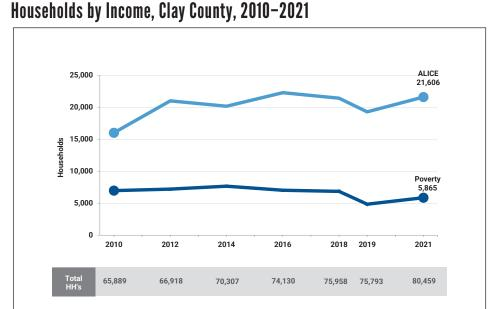
As circumstances change, households may find themselves below or above the ALICE Threshold at different times. While the COVID-19 pandemic brought employment shifts, health struggles, and school/business closures in 2021, it also spurred unprecedented public assistance through pandemic relief measures. In 2019, 24,147 households in Clay County were below the ALICE Threshold; in 2021 this number changed to 27,471, (a 14% change).

The Cost of Basics Outpaces Wages

The Household Survival Budget reflects the minimum cost to live and work in the modern economy and includes housing, child care, food, transportation, health care, a smartphone plan, and taxes. It does not include savings for emergencies or future goals like college or retirement. The Household Survival Budget is calculated at the county level and varies by household composition, as costs can vary greatly depending on location and household needs.

In 2021, household costs in Clay County were well above the Federal Poverty Level of \$12,880 for a single adult and \$26,500 for a family of four.

To see costs for different household compositions in Clay County, visit <u>UnitedForALICE.org/Household-Budgets/</u> <u>Florida</u>



Note: See an interactive version of this data at <u>UnitedForALICE.org/Florida</u>

Sources: ALICE Threshold, 2010–2021; American Community Survey, 2010–2021

Household Survival Budget, Clay County, 2021

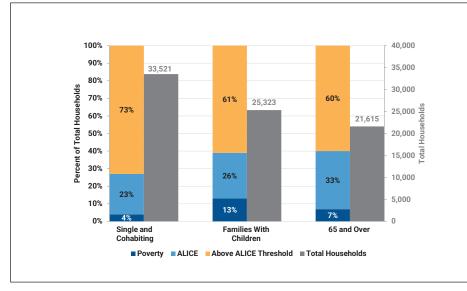
	SINGLE ADULT	2 ADULTS, 1 INFANT, 1 preschooler
Monthly Costs and Credits		
Housing – Rent	\$699	\$980
Housing – Utilities	\$154	\$292
Child Care	-	\$1,396
Food	\$442	\$1,204
Transportation	\$359	\$836
Health Care	\$224	\$854
Technology	\$75	\$110
Miscellaneous	\$195	\$567
Tax Payments	\$282	\$945
Tax Credits	\$0	-\$1,267
Monthly Total	\$2,430	\$5,917
ANNUAL TOTAL	\$29,160	\$71,004
Hourly Wage*	\$14.58	\$35.50

Groups with the largest number of households below the ALICE Threshold tend to also be the largest demographic groups. However, when looking at the percentage of each group that is below the ALICE Threshold, some groups are more likely to be ALICE than others.

By addressing the disparities in financial hardship by county demographics, community members can move toward more equitable solutions.

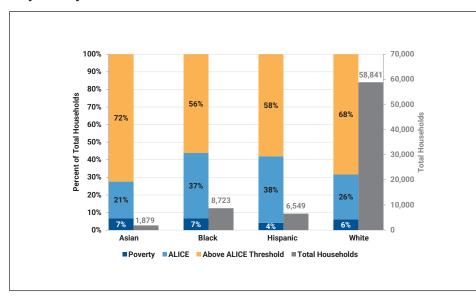
Visit UnitedForALICE.org/Florida to view more national, state, and county data.

Household Financial Status by Household Type, Clay County, 2021



Source: ALICE Threshold, 2021; American Community Survey, 2021

Household Financial Status by Race/Ethnicity, Clay County, 2021



Note: All racial categories are for one race alone. Race and ethnicity are overlapping categories; the Asian and Black groups may include Hispanic households. The White group includes only White, non-Hispanic households. The Hispanic group may include households of any race.

Source: ALICE Threshold, 2021; American Community Survey, 2021

Clay County, 2021

Town	Total Households	% ALICE & Poverty
Green Cove Springs CCD	6,447	46%
Keystone Heights CCD	6,607	45%
Middleburg-Clay Hill CCD	23,019	37%
Orange Park CCD	35,249	33%
Penney Farms CCD	6,112	43%

ALICE IN COLLIER COUNTY



2021 Point-in-Time Data

Population: 385,980 • Number of Households: 163,943 (17% change from 2019)
Median Household Income: \$74,215 (state average: \$63,062)
Labor Force Participation Rate: 51.6% (state average: 59.1%)
ALICE Households: 27% (state average: 32%) • Households in Poverty: 9% (state average: 13%)

Financial Hardship Changes Over Time

ALICE is an acronym for Asset Limited, Income Constrained, Employed – households that earn more than the Federal Poverty Level, but less than the basic cost of living for the county (the ALICE Threshold). Households below the ALICE Threshold – ALICE households plus those in poverty – can't afford the essentials.

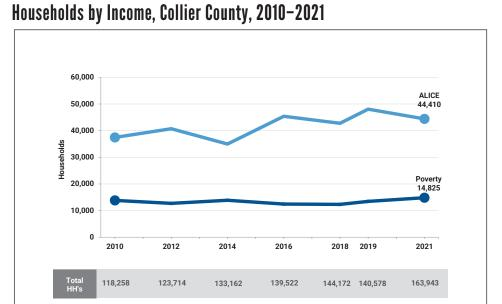
As circumstances change, households may find themselves below or above the ALICE Threshold at different times. While the COVID-19 pandemic brought employment shifts, health struggles, and school/business closures in 2021, it also spurred unprecedented public assistance through pandemic relief measures. In 2019, 61,509 households in Collier County were below the ALICE Threshold; in 2021 this number changed to 59,235, (a -4% change).

The Cost of Basics Outpaces Wages

The Household Survival Budget reflects the minimum cost to live and work in the modern economy and includes housing, child care, food, transportation, health care, a smartphone plan, and taxes. It does not include savings for emergencies or future goals like college or retirement. The Household Survival Budget is calculated at the county level and varies by household composition, as costs can vary greatly depending on location and household needs.

In 2021, household costs in Collier County were well above the Federal Poverty Level of \$12,880 for a single adult and \$26,500 for a family of four.

To see costs for different household compositions in Collier County, visit <u>UnitedForALICE.org/Household-Budgets/</u> <u>Florida</u>



Note: See an interactive version of this data at <u>UnitedForALICE.org/Florida</u>

Sources: ALICE Threshold, 2010–2021; American Community Survey, 2010–2021

Household Survival Budget, Collier County, 2021

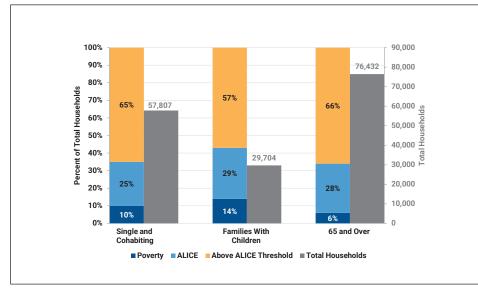
	SINGLE ADULT	2 ADULTS, 1 INFANT, 1 preschooler
Monthly Costs and Credits		
Housing – Rent	\$794	\$1,084
Housing – Utilities	\$154	\$292
Child Care	-	\$1,396
Food	\$500	\$1,364
Transportation	\$359	\$836
Health Care	\$224	\$854
Technology	\$75	\$110
Miscellaneous	\$211	\$594
Tax Payments	\$315	\$1,002
Tax Credits	\$0	-\$1,267
Monthly Total	\$2,632	\$6,265
ANNUAL TOTAL	\$31,584	\$75,180
Hourly Wage*	\$15.79	\$37.59

Groups with the largest number of households below the ALICE Threshold tend to also be the largest demographic groups. However, when looking at the percentage of each group that is below the ALICE Threshold, some groups are more likely to be ALICE than others.

By addressing the disparities in financial hardship by county demographics, community members can move toward more equitable solutions.

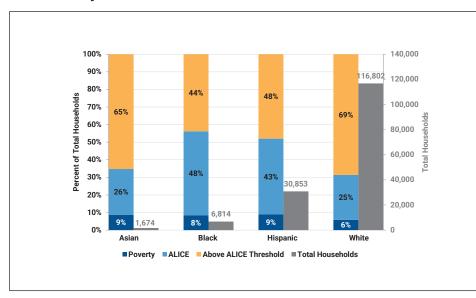
Visit UnitedForALICE.org/Florida to view more national, state, and county data.

Household Financial Status by Household Type, Collier County, 2021



Source: ALICE Threshold, 2021; American Community Survey, 2021

Household Financial Status by Race/Ethnicity, Collier County, 2021



Note: All racial categories are for one race alone. Race and ethnicity are overlapping categories; the Asian and Black groups may include Hispanic households. The White group includes only White, non-Hispanic households. The Hispanic group may include households of any race.

Source: ALICE Threshold, 2021; American Community Survey, 2021

Collier County, 2021			
Town	Total Households	% ALICE & Poverty	
Everglades CCD	9,173	39%	
Immokalee CCD 22,506 40%			
Marco Island CCD 8,191 29%			
Naples CCD 113,841 37%			

ALICE IN COLUMBIA COUNTY



2021 Point-in-Time Data

Population: 70,385 • Number of Households: 25,728 (2% change from 2019)
Median Household Income: \$54,077 (state average: \$63,062)
Labor Force Participation Rate: 54.4% (state average: 59.1%)
ALICE Households: 36% (state average: 32%) • Households in Poverty: 15% (state average: 13%)

Financial Hardship Changes Over Time

ALICE is an acronym for Asset Limited, Income Constrained, Employed – households that earn more than the Federal Poverty Level, but less than the basic cost of living for the county (the ALICE Threshold). Households below the ALICE Threshold – ALICE households plus those in poverty – can't afford the essentials.

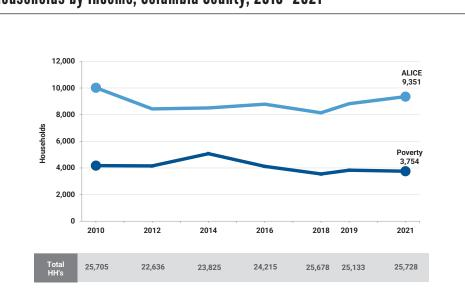
As circumstances change, households may find themselves below or above the ALICE Threshold at different times. While the COVID-19 pandemic brought employment shifts, health struggles, and school/business closures in 2021, it also spurred unprecedented public assistance through pandemic relief measures. In 2019, 12,650 households in Columbia County were below the ALICE Threshold; in 2021 this number changed to 13,105, (a 4% change).

The Cost of Basics Outpaces Wages

The Household Survival Budget reflects the minimum cost to live and work in the modern economy and includes housing, child care, food, transportation, health care, a smartphone plan, and taxes. It does not include savings for emergencies or future goals like college or retirement. The Household Survival Budget is calculated at the county level and varies by household composition, as costs can vary greatly depending on location and household needs.

In 2021, household costs in Columbia County were well above the Federal Poverty Level of \$12,880 for a single adult and \$26,500 for a family of four.

To see costs for different household compositions in Columbia County, visit <u>UnitedForALICE.org/Household-Budgets/</u> <u>Florida</u>



Households by Income, Columbia County, 2010-2021

Note: See an interactive version of this data at <u>UnitedForALICE.org/Florida</u> Sources: ALICE Threshold, 2010–2021; American Community Survey, 2010–2021

Household Survival Budget, Columbia County, 2021

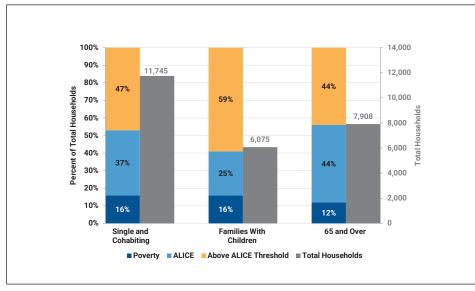
	SINGLE ADULT	2 ADULTS, 1 INFANT, 1 preschooler
Monthly Costs and Credits		
Housing – Rent	\$480	\$577
Housing – Utilities	\$154	\$292
Child Care	-	\$1,000
Food	\$405	\$1,105
Transportation	\$359	\$836
Health Care	\$224	\$854
Technology	\$75	\$110
Miscellaneous	\$170	\$477
Tax Payments	\$226	\$751
Tax Credits	\$0	-\$1,100
Monthly Total	\$2,093	\$4,902
ANNUAL TOTAL	\$25,116	\$58,824
Hourly Wage*	\$12.56	\$29.41

Groups with the largest number of households below the ALICE Threshold tend to also be the largest demographic groups. However, when looking at the percentage of each group that is below the ALICE Threshold, some groups are more likely to be ALICE than others.

By addressing the disparities in financial hardship by county demographics, community members can move toward more equitable solutions.

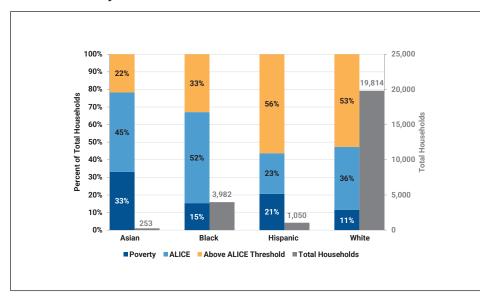
Visit UnitedForALICE.org/Florida to view more national, state, and county data.

Household Financial Status by Household Type, Columbia County, 2021



Source: ALICE Threshold, 2021; American Community Survey, 2021

Household Financial Status by Race/Ethnicity, Columbia County, 2021




Note: All racial categories are for one race alone. Race and ethnicity are overlapping categories; the Asian and Black groups may include Hispanic households. The White group includes only White, non-Hispanic households. The Hispanic group may include households of any race.

Source: ALICE Threshold, 2021; American Community Survey, 2021

Columbia County, 2021

Town	Total Households	% ALICE & Poverty
Fort White CCD	6,012	52%
Lake City CCD	19,243	50%
North Columbia CCD	473	58%

ALICE IN DESOTO COUNTY





Population: 34,027 • Number of Households: 12,207 (1% change from 2019)
Median Household Income: \$39,945 (state average: \$63,062)
Labor Force Participation Rate: 47.2% (state average: 59.1%)
ALICE Households: 46% (state average: 32%) • Households in Poverty: 20% (state average: 13%)

Financial Hardship Changes Over Time

ALICE is an acronym for Asset Limited, Income Constrained, Employed – households that earn more than the Federal Poverty Level, but less than the basic cost of living for the county (the ALICE Threshold). Households below the ALICE Threshold – ALICE households plus those in poverty – can't afford the essentials.

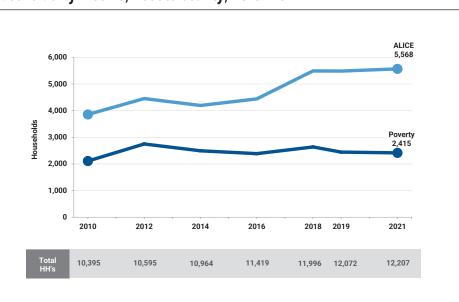
As circumstances change, households may find themselves below or above the ALICE Threshold at different times. While the COVID-19 pandemic brought employment shifts, health struggles, and school/business closures in 2021, it also spurred unprecedented public assistance through pandemic relief measures. In 2019, 7,930 households in DeSoto County were below the ALICE Threshold; in 2021 this number changed to 7,983, (a 1% change).

The Cost of Basics Outpaces Wages

The Household Survival Budget reflects the minimum cost to live and work in the modern economy and includes housing, child care, food, transportation, health care, a smartphone plan, and taxes. It does not include savings for emergencies or future goals like college or retirement. The Household Survival Budget is calculated at the county level and varies by household composition, as costs can vary greatly depending on location and household needs.

In 2021, household costs in DeSoto County were well above the Federal Poverty Level of \$12,880 for a single adult and \$26,500 for a family of four.

To see costs for different household compositions in DeSoto County, visit <u>UnitedForALICE.org/Household-Budgets/</u> <u>Florida</u>



Households by Income, DeSoto County, 2010-2021

Note: See an interactive version of this data at <u>UnitedForALICE.org/Florida</u> Sources: ALICE Threshold, 2010–2021; American Community Survey, 2010–2021

Household Survival Budget, DeSoto County, 2021

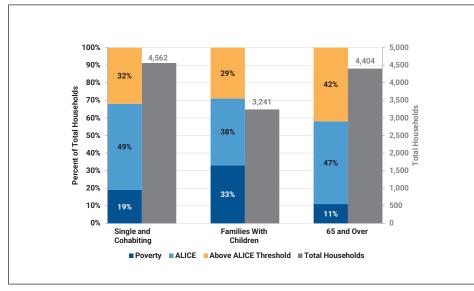
	SINGLE ADULT	2 ADULTS, 1 INFANT, 1 preschooler
Monthly Costs and Credits		
Housing – Rent	\$468	\$446
Housing – Utilities	\$154	\$292
Child Care	-	\$1,154
Food	\$411	\$1,120
Transportation	\$359	\$836
Health Care	\$224	\$854
Technology	\$75	\$110
Miscellaneous	\$169	\$481
Tax Payments	\$225	\$759
Tax Credits	\$0	-\$1,177
Monthly Total	\$2,085	\$4,875
ANNUAL TOTAL	\$25,020	\$58,500
Hourly Wage*	\$12.51	\$29.25

Groups with the largest number of households below the ALICE Threshold tend to also be the largest demographic groups. However, when looking at the percentage of each group that is below the ALICE Threshold, some groups are more likely to be ALICE than others.

By addressing the disparities in financial hardship by county demographics, community members can move toward more equitable solutions.

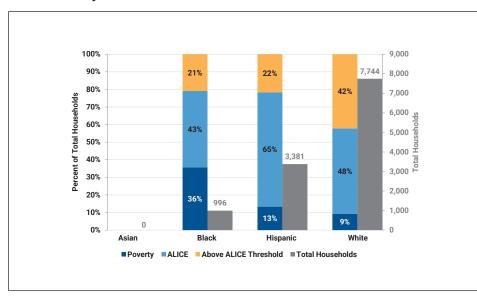
Visit UnitedForALICE.org/Florida to view more national, state, and county data.

Household Financial Status by Household Type, DeSoto County, 2021



Source: ALICE Threshold, 2021; American Community Survey, 2021

Household Financial Status by Race/Ethnicity, DeSoto County, 2021



Note: All racial categories are for one race alone. Race and ethnicity are overlapping categories; the Asian and Black groups may include Hispanic households. The White group includes only White, non-Hispanic households. The Hispanic group may include households of any race.

Source: ALICE Threshold, 2021; American Community Survey, 2021

 DeSoto County, 2021

 Town
 Total Households
 % ALICE & Poverty

 Arcadia East CCD
 7,847
 69%

 Arcadia West CCD
 4,360
 59%

ALICE IN DIXIE COUNTY

2021 Point-in-Time Data



Population: 16,701 • Number of Households: 6,071 (-7% change from 2019)
Median Household Income: \$44,287 (state average: \$63,062)
Labor Force Participation Rate: 41.1% (state average: 59.1%)
ALICE Households: 45% (state average: 32%) • Households in Poverty: 16% (state average: 13%)

Financial Hardship Changes Over Time

ALICE is an acronym for Asset Limited, Income Constrained, Employed – households that earn more than the Federal Poverty Level, but less than the basic cost of living for the county (the ALICE Threshold). Households below the ALICE Threshold – ALICE households plus those in poverty – can't afford the essentials.

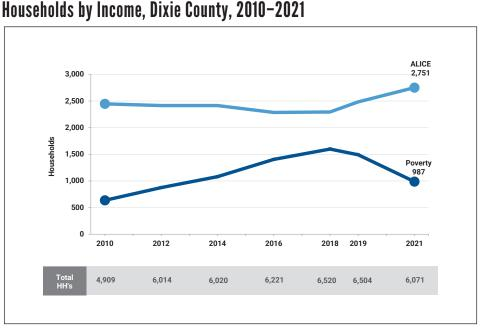
As circumstances change, households may find themselves below or above the ALICE Threshold at different times. While the COVID-19 pandemic brought employment shifts, health struggles, and school/business closures in 2021, it also spurred unprecedented public assistance through pandemic relief measures. In 2019, 3,974 households in Dixie County were below the ALICE Threshold; in 2021 this number changed to 3,738, (a -6% change).

The Cost of Basics Outpaces Wages

The Household Survival Budget reflects the minimum cost to live and work in the modern economy and includes housing, child care, food, transportation, health care, a smartphone plan, and taxes. It does not include savings for emergencies or future goals like college or retirement. The Household Survival Budget is calculated at the county level and varies by household composition, as costs can vary greatly depending on location and household needs.

In 2021, household costs in Dixie County were well above the Federal Poverty Level of \$12,880 for a single adult and \$26,500 for a family of four.

To see costs for different household compositions in Dixie County, visit <u>UnitedForALICE.org/Household-Budgets/</u> <u>Florida</u>



Note: See an interactive version of this data at <u>UnitedForALICE.org/Florida</u> Sources: ALICE Threshold, 2010–2021; American Community Survey, 2010–2021

Household Survival Budget, Dixie County, 2021

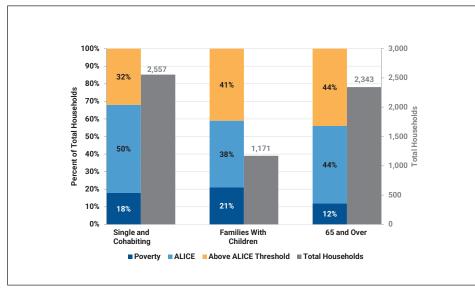
	SINGLE ADULT	2 ADULTS, 1 INFANT, 1 preschooler
Monthly Costs and Credits		
Housing – Rent	\$475	\$442
Housing – Utilities	\$154	\$292
Child Care	-	\$979
Food	\$408	\$1,113
Transportation	\$359	\$836
Health Care	\$224	\$854
Technology	\$75	\$110
Miscellaneous	\$170	\$463
Tax Payments	\$226	\$719
Tax Credits	\$0	-\$1,090
Monthly Total	\$2,091	\$4,718
ANNUAL TOTAL	\$25,092	\$56,616
Hourly Wage*	\$12.55	\$28.31

Groups with the largest number of households below the ALICE Threshold tend to also be the largest demographic groups. However, when looking at the percentage of each group that is below the ALICE Threshold, some groups are more likely to be ALICE than others.

By addressing the disparities in financial hardship by county demographics, community members can move toward more equitable solutions.

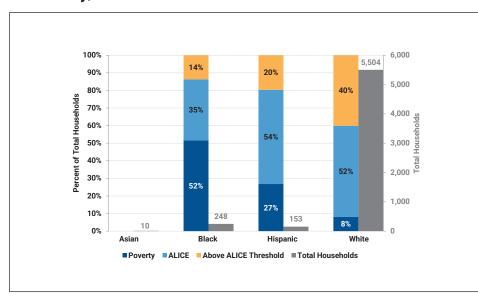
Visit UnitedForALICE.org/Florida to view more national, state, and county data.

Household Financial Status by Household Type, Dixie County, 2021



Source: ALICE Threshold, 2021; American Community Survey, 2021

Household Financial Status by Race/Ethnicity, Dixie County, 2021



Note: All racial categories are for one race alone. Race and ethnicity are overlapping categories; the Asian and Black groups may include Hispanic households. The White group includes only White, non-Hispanic households. The Hispanic group may include households of any race.

Source: ALICE Threshold, 2021; American Community Survey, 2021

 IOWN
 Households
 Poverty

 Cross City North CCD
 4,640
 62%

 Cross City South CCD
 1,431
 62%

Total

% ALICE &

Dixie County, 2021

Town

ALICE IN DUVAL COUNTY





Population: 999,935 • Number of Households: 406,301 (10% change from 2019)
Median Household Income: \$59,980 (state average: \$63,062)
Labor Force Participation Rate: 65.2% (state average: 59.1%)
ALICE Households: 27% (state average: 32%) • Households in Poverty: 14% (state average: 13%)

Financial Hardship Changes Over Time

ALICE is an acronym for Asset Limited, Income Constrained, Employed – households that earn more than the Federal Poverty Level, but less than the basic cost of living for the county (the ALICE Threshold). Households below the ALICE Threshold – ALICE households plus those in poverty – can't afford the essentials.

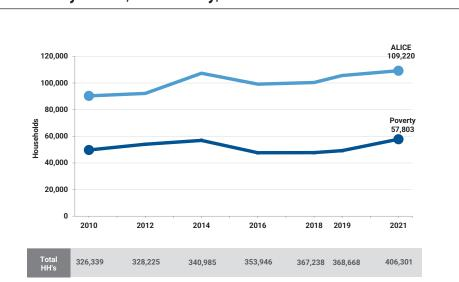
As circumstances change, households may find themselves below or above the ALICE Threshold at different times. While the COVID-19 pandemic brought employment shifts, health struggles, and school/business closures in 2021, it also spurred unprecedented public assistance through pandemic relief measures. In 2019, 154,871 households in Duval County were below the ALICE Threshold; in 2021 this number changed to 167,023, (a 8% change).

The Cost of Basics Outpaces Wages

The Household Survival Budget reflects the minimum cost to live and work in the modern economy and includes housing, child care, food, transportation, health care, a smartphone plan, and taxes. It does not include savings for emergencies or future goals like college or retirement. The Household Survival Budget is calculated at the county level and varies by household composition, as costs can vary greatly depending on location and household needs.

In 2021, household costs in Duval County were well above the Federal Poverty Level of \$12,880 for a single adult and \$26,500 for a family of four.

To see costs for different household compositions in Duval County, visit <u>UnitedForALICE.org/Household-Budgets/</u> <u>Florida</u>



Households by Income, Duval County, 2010-2021

Note: See an interactive version of this data at <u>UnitedForALICE.org/Florida</u> Sources: ALICE Threshold, 2010–2021; American Community Survey, 2010–2021

Household Survival Budget, Duval County, 2021

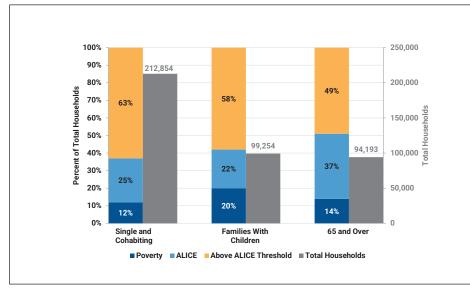
		2 ADULTS 1 INFANT
	SINGLE ADULT	2 ADULTS, 1 INFANT, 1 preschooler
Monthly Costs and Credits		
Housing – Rent	\$646	\$902
Housing – Utilities	\$154	\$292
Child Care	-	\$1,312
Food	\$442	\$1,204
Transportation	\$359	\$836
Health Care	\$224	\$854
Technology	\$75	\$110
Miscellaneous	\$190	\$551
Tax Payments	\$270	\$910
Tax Credits	\$0	-\$1,256
Monthly Total	\$2,360	\$5,715
ANNUAL TOTAL	\$28,320	\$68,580
Hourly Wage*	\$14.16	\$34.29

Groups with the largest number of households below the ALICE Threshold tend to also be the largest demographic groups. However, when looking at the percentage of each group that is below the ALICE Threshold, some groups are more likely to be ALICE than others.

By addressing the disparities in financial hardship by county demographics, community members can move toward more equitable solutions.

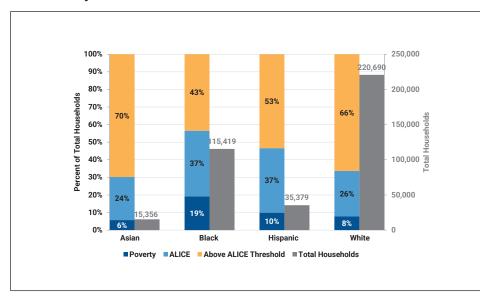
Visit UnitedForALICE.org/Florida to view more national, state, and county data.

Household Financial Status by Household Type, Duval County, 2021



Source: ALICE Threshold, 2021; American Community Survey, 2021

Household Financial Status by Race/Ethnicity, Duval County, 2021



Note: All racial categories are for one race alone. Race and ethnicity are overlapping categories; the Asian and Black groups may include Hispanic households. The White group includes only White, non-Hispanic households. The Hispanic group may include households of any race.

Source: ALICE Threshold, 2021; American Community Survey, 2021

Duval County, 2021

Town	Total Households	% ALICE & Poverty
Baldwin CCD	2,869	44%
Jacksonville Beaches CCD	24,057	29%
Jacksonville East CCD	194,366	37%
Jacksonville North CCD	32,008	37%
Jacksonville West CCD	133,708	52%

ALICE IN ESCAMBIA COUNTY



2021 Point-in-Time Data

Population: 322,390 • Number of Households: 126,980 (5% change from 2019)
Median Household Income: \$54,228 (state average: \$63,062)
Labor Force Participation Rate: 62% (state average: 59.1%)
ALICE Households: 29% (state average: 32%) • Households in Poverty: 17% (state average: 13%)

Financial Hardship Changes Over Time

ALICE is an acronym for Asset Limited, Income Constrained, Employed – households that earn more than the Federal Poverty Level, but less than the basic cost of living for the county (the ALICE Threshold). Households below the ALICE Threshold – ALICE households plus those in poverty – can't afford the essentials.

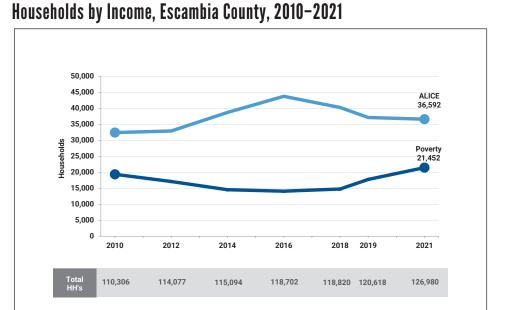
As circumstances change, households may find themselves below or above the ALICE Threshold at different times. While the COVID-19 pandemic brought employment shifts, health struggles, and school/business closures in 2021, it also spurred unprecedented public assistance through pandemic relief measures. In 2019, 54,901 households in Escambia County were below the ALICE Threshold; in 2021 this number changed to 58,044, (a 6% change).

The Cost of Basics Outpaces Wages

The Household Survival Budget reflects the minimum cost to live and work in the modern economy and includes housing, child care, food, transportation, health care, a smartphone plan, and taxes. It does not include savings for emergencies or future goals like college or retirement. The Household Survival Budget is calculated at the county level and varies by household composition, as costs can vary greatly depending on location and household needs.

In 2021, household costs in Escambia County were well above the Federal Poverty Level of \$12,880 for a single adult and \$26,500 for a family of four.

To see costs for different household compositions in Escambia County, visit <u>UnitedForALICE.org/Household-Budgets/</u> <u>Florida</u>



Note: See an interactive version of this data at <u>UnitedForALICE.org/Florida</u> Sources: ALICE Threshold, 2010–2021; American Community Survey, 2010–2021

Household Survival Budget, Escambia County, 2021

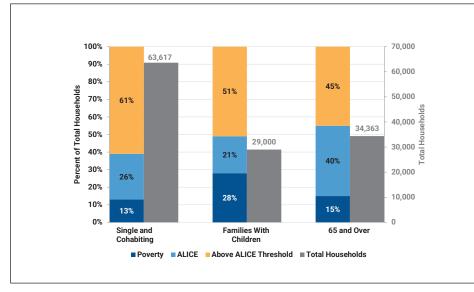
	SINGLE ADULT	2 ADULTS, 1 INFANT, 1 preschooler
Monthly Costs and Credits		
Housing – Rent	\$622	\$695
Housing – Utilities	\$154	\$292
Child Care	-	\$1,271
Food	\$430	\$1,174
Transportation	\$359	\$836
Health Care	\$224	\$854
Technology	\$75	\$110
Miscellaneous	\$186	\$523
Tax Payments	\$262	\$850
Tax Credits	\$0	-\$1,235
Monthly Total	\$2,312	\$5,370
ANNUAL TOTAL	\$27,744	\$64,440
Hourly Wage*	\$13.87	\$32.22

Groups with the largest number of households below the ALICE Threshold tend to also be the largest demographic groups. However, when looking at the percentage of each group that is below the ALICE Threshold, some groups are more likely to be ALICE than others.

By addressing the disparities in financial hardship by county demographics, community members can move toward more equitable solutions.

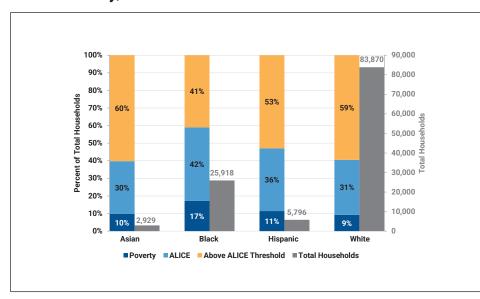
Visit UnitedForALICE.org/Florida to view more national, state, and county data.

Household Financial Status by Household Type, Escambia County, 2021



Source: ALICE Threshold, 2021; American Community Survey, 2021

Household Financial Status by Race/Ethnicity, Escambia County, 2021



Note: All racial categories are for one race alone. Race and ethnicity are overlapping categories; the Asian and Black groups may include Hispanic households. The White group includes only White, non-Hispanic households. The Hispanic group may include households of any race.

Source: ALICE Threshold, 2021; American Community Survey, 2021

Town	Total Households	% ALICE & Poverty
Cantonment CCD	21,468	31%
Century CCD	3,000	51%
Northwest Escambia CCD	1,768	38%
Pensacola CCD	98,258	46%

ALICE IN FLAGLER COUNTY





2021 Point-in-Time Data

Population: 120,932 • Number of Households: 45,491 (2% change from 2019) Median Household Income: \$62,618 (state average: \$63,062) Labor Force Participation Rate: 48% (state average: 59.1%) ALICE Households: 34% (state average: 32%) • Households in Poverty: 9% (state average: 13%)

Financial Hardship Changes Over Time

ALICE is an acronym for Asset Limited, Income Constrained, Employed households that earn more than the Federal Poverty Level, but less than the basic cost of living for the county (the ALICE Threshold). Households below the ALICE Threshold – ALICE households plus those in poverty - can't afford the essentials.

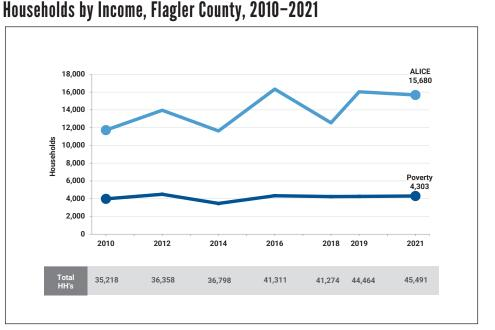
As circumstances change, households may find themselves below or above the ALICE Threshold at different times. While the COVID-19 pandemic brought employment shifts, health struggles, and school/business closures in 2021, it also spurred unprecedented public assistance through pandemic relief measures. In 2019, 20,295 households in Flagler County were below the ALICE Threshold; in 2021 this number changed to 19,983, (a -2% change).

The Cost of Basics **Outpaces Wages**

The Household Survival Budget reflects the minimum cost to live and work in the modern economy and includes housing, child care, food, transportation, health care, a smartphone plan, and taxes. It does not include savings for emergencies or future goals like college or retirement. The Household Survival Budget is calculated at the county level and varies by household composition, as costs can vary greatly depending on location and household needs.

In 2021, household costs in Flagler County were well above the Federal Poverty Level of \$12,880 for a single adult and \$26,500 for a family of four.

To see costs for different household compositions in Flagler County, visit UnitedForALICE.org/Household-Budgets/ Florida



Note: See an interactive version of this data at UnitedForALICE.org/Florida Sources: ALICE Threshold. 2010–2021: American Community Survey. 2010–2021

Household Survival Budget, Flagler County, 2021

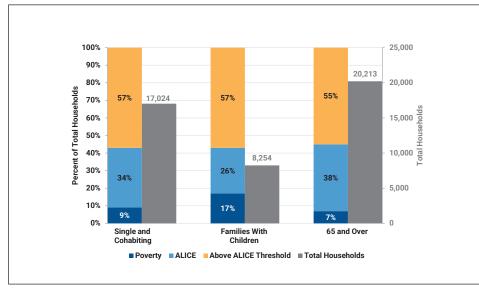
	SINGLE ADULT	2 ADULTS, 1 INFANT, 1 preschooler
Monthly Costs and Credits		
Housing – Rent	\$600	\$808
Housing – Utilities	\$154	\$292
Child Care	-	\$1,416
Food	\$486	\$1,326
Transportation	\$359	\$836
Health Care	\$224	\$854
Technology	\$75	\$110
Miscellaneous	\$190	\$564
Tax Payments	\$270	\$938
Tax Credits	\$0	-\$1,267
Monthly Total	\$2,358	\$5,877
ANNUAL TOTAL	\$28,296	\$70,524
Hourly Wage*	\$14.15	\$35.26

Groups with the largest number of households below the ALICE Threshold tend to also be the largest demographic groups. However, when looking at the percentage of each group that is below the ALICE Threshold, some groups are more likely to be ALICE than others.

By addressing the disparities in financial hardship by county demographics, community members can move toward more equitable solutions.

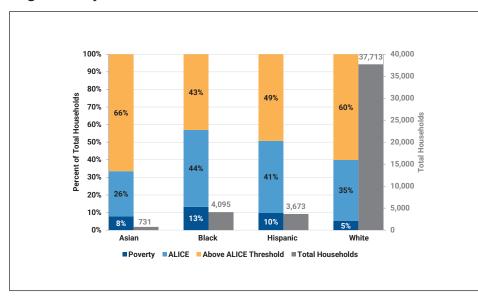
Visit UnitedForALICE.org/Florida to view more national, state, and county data.

Household Financial Status by Household Type, Flagler County, 2021



Source: ALICE Threshold, 2021; American Community Survey, 2021

Household Financial Status by Race/Ethnicity, Flagler County, 2021



Note: All racial categories are for one race alone. Race and ethnicity are overlapping categories; the Asian and Black groups may include Hispanic households. The White group includes only White, non-Hispanic households. The Hispanic group may include households of any race.

Source: ALICE Threshold, 2021; American Community Survey, 2021

16,216 40%

% ALICE &

Poverty

46%

Total

Households

29.275

Flagler County, 2021

Town

Bunnell CCD

Flagler Beach CCD

ALICE IN FRANKLIN COUNTY



2021 Point-in-Time Data

Population: 12,232 • Number of Households: 4,559 (3% change from 2019)
Median Household Income: \$52,679 (state average: \$63,062)
Labor Force Participation Rate: 45.8% (state average: 59.1%)
ALICE Households: 27% (state average: 32%) • Households in Poverty: 17% (state average: 13%)

Financial Hardship Changes Over Time

ALICE is an acronym for Asset Limited, Income Constrained, Employed – households that earn more than the Federal Poverty Level, but less than the basic cost of living for the county (the ALICE Threshold). Households below the ALICE Threshold – ALICE households plus those in poverty – can't afford the essentials.

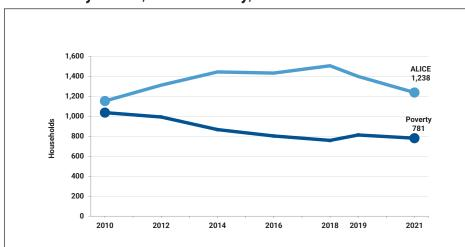
As circumstances change, households may find themselves below or above the ALICE Threshold at different times. While the COVID-19 pandemic brought employment shifts, health struggles, and school/business closures in 2021, it also spurred unprecedented public assistance through pandemic relief measures. In 2019, 2,212 households in Franklin County were below the ALICE Threshold; in 2021 this number changed to 2,019, (a -9% change).

The Cost of Basics Outpaces Wages

The Household Survival Budget reflects the minimum cost to live and work in the modern economy and includes housing, child care, food, transportation, health care, a smartphone plan, and taxes. It does not include savings for emergencies or future goals like college or retirement. The Household Survival Budget is calculated at the county level and varies by household composition, as costs can vary greatly depending on location and household needs.

In 2021, household costs in Franklin County were well above the Federal Poverty Level of \$12,880 for a single adult and \$26,500 for a family of four.

To see costs for different household compositions in Franklin County, visit <u>UnitedForALICE.org/Household-Budgets/</u> <u>Florida</u>



4.253

4,250

4.297

4.444

4,559

Households by Income, Franklin County, 2010-2021

Note: See an interactive version of this data at <u>UnitedForALICE.org/Florida</u>

4,479

Tota HH's

4,699

Sources: ALICE Threshold, 2010–2021; American Community Survey, 2010–2021

Household Survival Budget, Franklin County, 2021

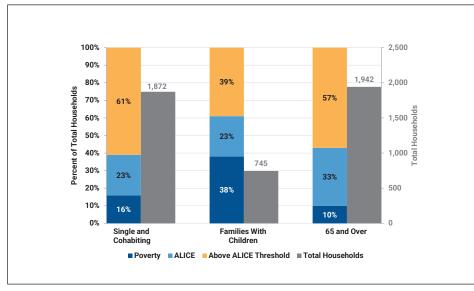
	SINGLE ADULT	2 ADULTS, 1 INFANT, 1 preschooler
Monthly Costs and Credits		
Housing – Rent	\$491	\$461
Housing – Utilities	\$154	\$292
Child Care	-	\$979
Food	\$411	\$1,120
Transportation	\$359	\$836
Health Care	\$224	\$854
Technology	\$75	\$110
Miscellaneous	\$171	\$465
Tax Payments	\$230	\$725
Tax Credits	\$0	-\$1,090
Monthly Total	\$2,115	\$4,752
ANNUAL TOTAL	\$25,380	\$57,024
Hourly Wage*	\$12.69	\$28.51

Groups with the largest number of households below the ALICE Threshold tend to also be the largest demographic groups. However, when looking at the percentage of each group that is below the ALICE Threshold, some groups are more likely to be ALICE than others.

By addressing the disparities in financial hardship by county demographics, community members can move toward more equitable solutions.

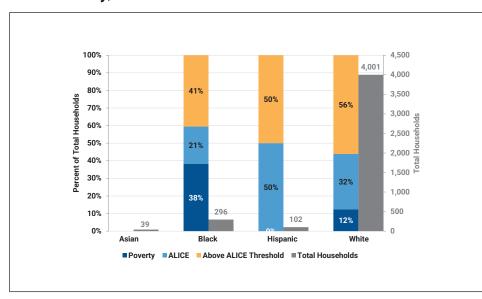
Visit UnitedForALICE.org/Florida to view more national, state, and county data.

Household Financial Status by Household Type, Franklin County, 2021



Source: ALICE Threshold, 2021; American Community Survey, 2021

Household Financial Status by Race/Ethnicity, Franklin County, 2021



Note: All racial categories are for one race alone. Race and ethnicity are overlapping categories; the Asian and Black groups may include Hispanic households. The White group includes only White, non-Hispanic households. The Hispanic group may include households of any race.

Source: ALICE Threshold, 2021; American Community Survey, 2021

Note: Municipal-level data on this page is 5-year averages for Census County Subdivisions. Totals will not match county-level numbers because data is not available for the smallest County Subdivisions, and county-level data is often 1-year estimates.

Franklin County, 2021

Town	Total Households	% ALICE & Poverty
Apalachicola CCD	2,324	39%
Carrabelle CCD	980	47%
Eastpoint CCD	1,255	52%

ALICE IN GADSDEN COUNTY



2021 Point-in-Time Data

Population: 44,233 • Number of Households: 15,769 (-8% change from 2019) Median Household Income: \$42,661 (state average: \$63,062) Labor Force Participation Rate: 49.3% (state average: 59.1%) ALICE Households: 44% (state average: 32%) • Households in Poverty: 20% (state average: 13%)

Financial Hardship Changes Over Time

ALICE is an acronym for Asset Limited, Income Constrained, Employed households that earn more than the Federal Poverty Level, but less than the basic cost of living for the county (the ALICE Threshold). Households below the ALICE Threshold – ALICE households plus those in poverty - can't afford the essentials.

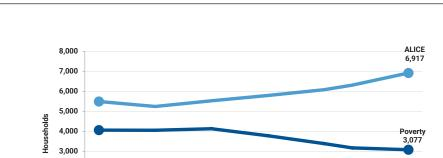
As circumstances change, households may find themselves below or above the ALICE Threshold at different times. While the COVID-19 pandemic brought employment shifts, health struggles, and school/business closures in 2021, it also spurred unprecedented public assistance through pandemic relief measures. In 2019, 9,477 households in Gadsden County were below the ALICE Threshold; in 2021 this number changed to 9,994, (a 5% change).

The Cost of Basics **Outpaces Wages**

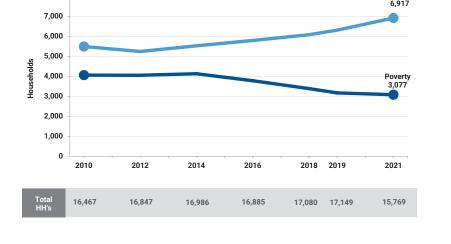
The Household Survival Budget reflects the minimum cost to live and work in the modern economy and includes housing, child care, food, transportation, health care, a smartphone plan, and taxes. It does not include savings for emergencies or future goals like college or retirement. The Household Survival Budget is calculated at the county level and varies by household composition, as costs can vary greatly depending on location and household needs.

In 2021, household costs in Gadsden County were well above the Federal Poverty Level of \$12,880 for a single adult and \$26,500 for a family of four.

To see costs for different household compositions in Gadsden County, visit UnitedForALICE.org/Household-Budgets/ Florida



Households by Income, Gadsden County, 2010–2021



Note: See an interactive version of this data at UnitedForALICE.org/Florida Sources: ALICE Threshold. 2010–2021: American Community Survey. 2010–2021

Household Survival Budget, Gadsden County, 2021

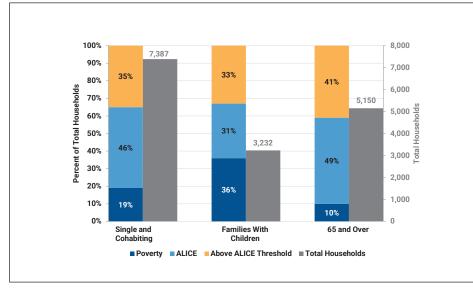
	SINGLE ADULT	2 ADULTS, 1 INFANT, 1 preschooler
Monthly Costs and Credits		
Housing – Rent	\$633	\$743
Housing – Utilities	\$154	\$292
Child Care	-	\$1,082
Food	\$391	\$1,067
Transportation	\$359	\$836
Health Care	\$224	\$854
Technology	\$75	\$110
Miscellaneous	\$184	\$498
Tax Payments	\$256	\$796
Tax Credits	\$0	-\$1,141
Monthly Total	\$2,276	\$5,137
ANNUAL TOTAL	\$27,312	\$61,644
Hourly Wage*	\$13.66	\$30.82

Groups with the largest number of households below the ALICE Threshold tend to also be the largest demographic groups. However, when looking at the percentage of each group that is below the ALICE Threshold, some groups are more likely to be ALICE than others.

By addressing the disparities in financial hardship by county demographics, community members can move toward more equitable solutions.

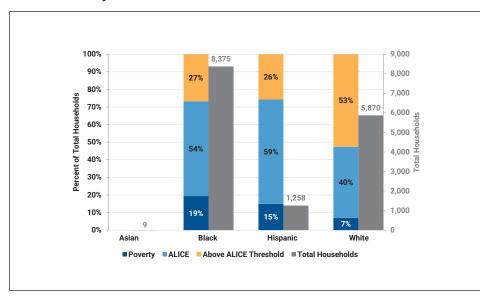
Visit UnitedForALICE.org/Florida to view more national, state, and county data.

Household Financial Status by Household Type, Gadsden County, 2021



Source: ALICE Threshold, 2021; American Community Survey, 2021

Household Financial Status by Race/Ethnicity, Gadsden County, 2021



Note: All racial categories are for one race alone. Race and ethnicity are overlapping categories; the Asian and Black groups may include Hispanic households. The White group includes only White, non-Hispanic households. The Hispanic group may include households of any race.

Source: ALICE Threshold, 2021; American Community Survey, 2021

Gadsden County, 2021

Town	Total Households	% ALICE & Poverty
Chattahoochee CCD	1,880	65%
Greensboro CCD	1,076	60%
Havana CCD	5,733	52%
Quincy CCD	7,080	72%

ALICE IN GILCHRIST COUNTY





2021 Point-in-Time Data

Population: 17,759 • Number of Households: 6,659 (3% change from 2019) Median Household Income: \$50,983 (state average: \$63,062) Labor Force Participation Rate: 50.2% (state average: 59.1%) ALICE Households: 43% (state average: 32%) • Households in Poverty: 14% (state average: 13%)

Financial Hardship Changes Over Time

ALICE is an acronym for Asset Limited, Income Constrained, Employed households that earn more than the Federal Poverty Level, but less than the basic cost of living for the county (the ALICE Threshold). Households below the ALICE Threshold – ALICE households plus those in poverty - can't afford the essentials.

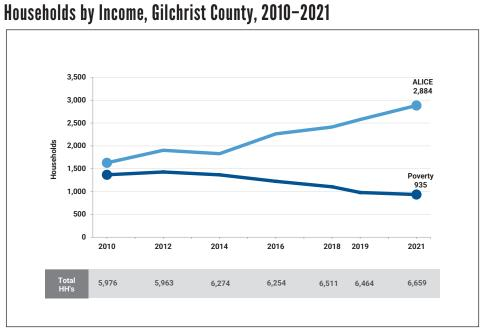
As circumstances change, households may find themselves below or above the ALICE Threshold at different times. While the COVID-19 pandemic brought employment shifts, health struggles, and school/business closures in 2021, it also spurred unprecedented public assistance through pandemic relief measures. In 2019, 3,556 households in Gilchrist County were below the ALICE Threshold; in 2021 this number changed to 3,819, (a 7% change).

The Cost of Basics **Outpaces Wages**

The Household Survival Budget reflects the minimum cost to live and work in the modern economy and includes housing, child care, food, transportation, health care, a smartphone plan, and taxes. It does not include savings for emergencies or future goals like college or retirement. The Household Survival Budget is calculated at the county level and varies by household composition, as costs can vary greatly depending on location and household needs.

In 2021, household costs in Gilchrist County were well above the Federal Poverty Level of \$12,880 for a single adult and \$26,500 for a family of four.

To see costs for different household compositions in Gilchrist County, visit UnitedForALICE.org/Household-Budgets/ Florida



Note: See an interactive version of this data at UnitedForALICE.org/Florida Sources: ALICE Threshold. 2010–2021: American Community Survey. 2010–2021

Household Survival Budget, Gilchrist County, 2021

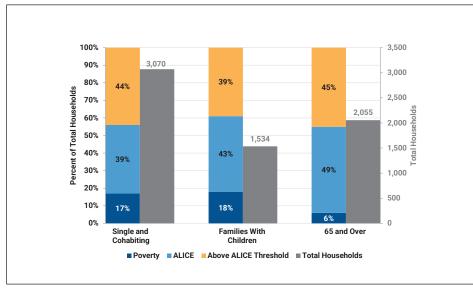
	SINGLE ADULT	2 ADULTS, 1 INFANT, 1 preschooler
Monthly Costs and Credits		
Housing – Rent	\$651	\$791
Housing – Utilities	\$154	\$292
Child Care	-	\$1,250
Food	\$408	\$1,113
Transportation	\$359	\$836
Health Care	\$224	\$854
Technology	\$75	\$110
Miscellaneous	\$187	\$525
Tax Payments	\$264	\$853
Tax Credits	\$0	-\$1,225
Monthly Total	\$2,322	\$5,399
ANNUAL TOTAL	\$27,864	\$64,788
Hourly Wage*	\$13.93	\$32.39

Groups with the largest number of households below the ALICE Threshold tend to also be the largest demographic groups. However, when looking at the percentage of each group that is below the ALICE Threshold, some groups are more likely to be ALICE than others.

By addressing the disparities in financial hardship by county demographics, community members can move toward more equitable solutions.

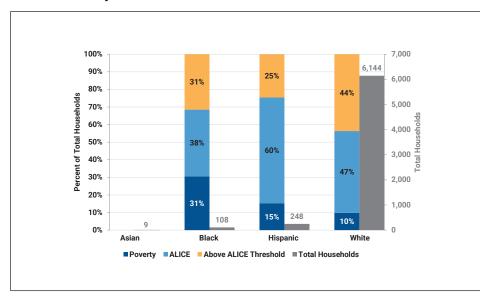
Visit UnitedForALICE.org/Florida to view more national, state, and county data.

Household Financial Status by Household Type, Gilchrist County, 2021



Source: ALICE Threshold, 2021; American Community Survey, 2021

Household Financial Status by Race/Ethnicity, Gilchrist County, 2021




Note: All racial categories are for one race alone. Race and ethnicity are overlapping categories; the Asian and Black groups may include Hispanic households. The White group includes only White, non-Hispanic households. The Hispanic group may include households of any race.

Source: ALICE Threshold, 2021; American Community Survey, 2021

Gilchrist County, 2021

Town	Total Households	% ALICE & Poverty
Bell CCD	2,536	62%
Trenton CCD	4,123	55%

ALICE IN GLADES COUNTY





Population: 12,183 • Number of Households: 4,572 (-3% change from 2019)
Median Household Income: \$38,088 (state average: \$63,062)
Labor Force Participation Rate: 34.2% (state average: 59.1%)
ALICE Households: 47% (state average: 32%) • Households in Poverty: 17% (state average: 13%)

Financial Hardship Changes Over Time

ALICE is an acronym for Asset Limited, Income Constrained, Employed – households that earn more than the Federal Poverty Level, but less than the basic cost of living for the county (the ALICE Threshold). Households below the ALICE Threshold – ALICE households plus those in poverty – can't afford the essentials.

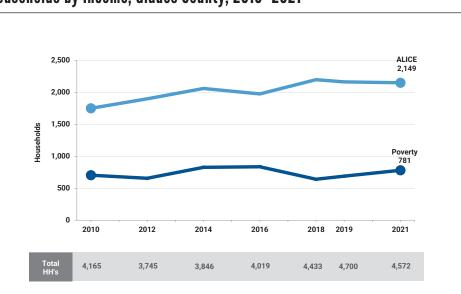
As circumstances change, households may find themselves below or above the ALICE Threshold at different times. While the COVID-19 pandemic brought employment shifts, health struggles, and school/business closures in 2021, it also spurred unprecedented public assistance through pandemic relief measures. In 2019, 2,853 households in Glades County were below the ALICE Threshold; in 2021 this number changed to 2,930, (a 3% change).

The Cost of Basics Outpaces Wages

The Household Survival Budget reflects the minimum cost to live and work in the modern economy and includes housing, child care, food, transportation, health care, a smartphone plan, and taxes. It does not include savings for emergencies or future goals like college or retirement. The Household Survival Budget is calculated at the county level and varies by household composition, as costs can vary greatly depending on location and household needs.

In 2021, household costs in Glades County were well above the Federal Poverty Level of \$12,880 for a single adult and \$26,500 for a family of four.

To see costs for different household compositions in Glades County, visit <u>UnitedForALICE.org/Household-Budgets/</u> <u>Florida</u>



Note: See an interactive version of this data at <u>UnitedForALICE.org/Florida</u> Sources: ALICE Threshold, 2010–2021; American Community Survey, 2010–2021

Household Survival Budget, Glades County, 2021

	SINGLE ADULT	2 ADULTS, 1 INFANT, 1 preschooler
Monthly Costs and Credits		
Housing – Rent	\$519	\$493
Housing – Utilities	\$154	\$292
Child Care	-	\$1,396
Food	\$377	\$1,029
Transportation	\$359	\$836
Health Care	\$224	\$854
Technology	\$75	\$110
Miscellaneous	\$171	\$501
Tax Payments	\$229	\$802
Tax Credits	\$0	-\$1,267
Monthly Total	\$2,108	\$5,046
ANNUAL TOTAL	\$25,296	\$60,552
Hourly Wage*	\$12.65	\$30.28

*Wage working full-time required to support this budget For ALICE Survival Budget sources, visit <u>UnitedForALICE.org/Methodology</u>

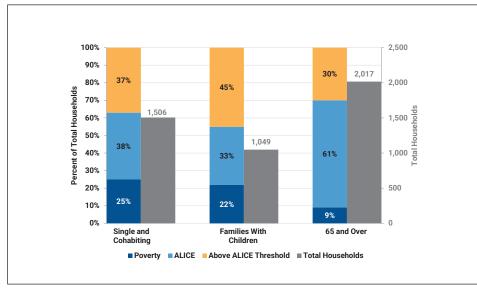
Households by Income, Glades County, 2010-2021

Groups with the largest number of households below the ALICE Threshold tend to also be the largest demographic groups. However, when looking at the percentage of each group that is below the ALICE Threshold, some groups are more likely to be ALICE than others.

By addressing the disparities in financial hardship by county demographics, community members can move toward more equitable solutions.

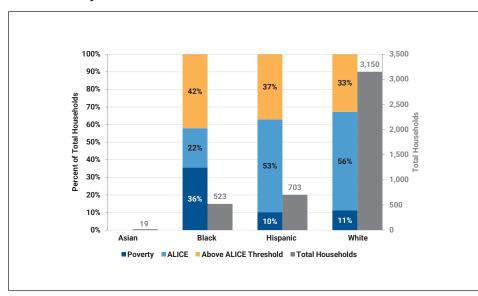
Visit UnitedForALICE.org/Florida to view more national, state, and county data.

Household Financial Status by Household Type, Glades County, 2021



Source: ALICE Threshold, 2021; American Community Survey, 2021

Household Financial Status by Race/Ethnicity, Glades County, 2021



Note: All racial categories are for one race alone. Race and ethnicity are overlapping categories; the Asian and Black groups may include Hispanic households. The White group includes only White, non-Hispanic households. The Hispanic group may include households of any race.

Source: ALICE Threshold, 2021; American Community Survey, 2021

Town	Total Households	% ALICE & Poverty
Northeast Glades CCD	1,712	69%
Southwest Glades CCD	2,860	61%

ALICE IN GULF COUNTY

2021 Point-in-Time Data

Population: 15,205 • Number of Households: 5,519 (-4% change from 2019) Median Household Income: \$53,812 (state average: \$63,062) Labor Force Participation Rate: 42% (state average: 59.1%) ALICE Households: 36% (state average: 32%) • Households in Poverty: 12% (state average: 13%)

Financial Hardship Changes Over Time

ALICE is an acronym for Asset Limited, Income Constrained, Employed households that earn more than the Federal Poverty Level, but less than the basic cost of living for the county (the ALICE Threshold). Households below the ALICE Threshold – ALICE households plus those in poverty - can't afford the essentials.

As circumstances change, households may find themselves below or above the ALICE Threshold at different times. While the COVID-19 pandemic brought employment shifts, health struggles, and school/business closures in 2021, it also spurred unprecedented public assistance through pandemic relief measures. In 2019, 2,868 households in Gulf County were below the ALICE Threshold; in 2021 this number changed to 2,675, (a -7% change).

The Cost of Basics **Outpaces Wages**

The Household Survival Budget reflects the minimum cost to live and work in the modern economy and includes housing, child care, food, transportation, health care, a smartphone plan, and taxes. It does not include savings for emergencies or future goals like college or retirement. The Household Survival Budget is calculated at the county level and varies by household composition, as costs can vary greatly depending on location and household needs.

In 2021, household costs in Gulf County were well above the Federal Poverty Level of \$12,880 for a single adult and \$26,500 for a family of four.

To see costs for different household compositions in Gulf County, visit UnitedForALICE.org/Household-Budgets/ Florida





Note: See an interactive version of this data at UnitedForALICE.org/Florida Sources: ALICE Threshold, 2010-2021; American Community Survey, 2010-2021

Household Survival Budget, Gulf County, 2021

	SINGLE ADULT	2 ADULTS, 1 INFANT, 1 preschooler
Monthly Costs and Credits		
Housing – Rent	\$605	\$715
Housing – Utilities	\$154	\$292
Child Care	-	\$979
Food	\$453	\$1,235
Transportation	\$359	\$836
Health Care	\$224	\$854
Technology	\$75	\$110
Miscellaneous	\$187	\$502
Tax Payments	\$264	\$804
Tax Credits	\$0	-\$1,090
Monthly Total	\$2,321	\$5,237
ANNUAL TOTAL	\$27,852	\$62,844
Hourly Wage*	\$13.93	\$31.42

*Wage working full-time required to support this budget For ALICE Survival Budget sources, visit UnitedForALICE.org/Methodology

Households by Income, Gulf County, 2010–2021

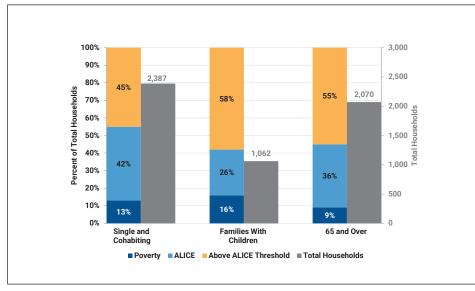


Groups with the largest number of households below the ALICE Threshold tend to also be the largest demographic groups. However, when looking at the percentage of each group that is below the ALICE Threshold, some groups are more likely to be ALICE than others.

By addressing the disparities in financial hardship by county demographics, community members can move toward more equitable solutions.

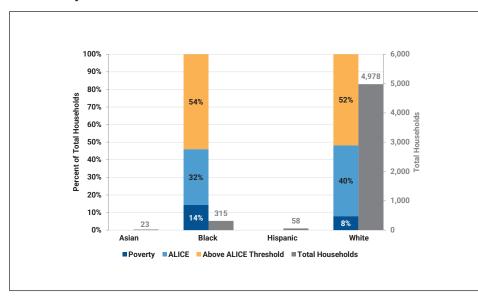
Visit UnitedForALICE.org/Florida to view more national, state, and county data.

Household Financial Status by Household Type, Gulf County, 2021



Source: ALICE Threshold, 2021; American Community Survey, 2021

Household Financial Status by Race/Ethnicity, Gulf County, 2021



Note: All racial categories are for one race alone. Race and ethnicity are overlapping categories; the Asian and Black groups may include Hispanic households. The White group includes only White, non-Hispanic households. The Hispanic group may include households of any race.

Source: ALICE Threshold, 2021; American Community Survey, 2021

Town	Total Households	% ALICE & Poverty
Port St. Joe CCD	3,616	44%
Wewahitchka CCD	1,903	58%

ALICE IN HAMILTON COUNTY



2021 Point-in-Time Data

Population: 13,973 • Number of Households: 4,208 (-4% change from 2019)
Median Household Income: \$39,346 (state average: \$63,062)
Labor Force Participation Rate: 37% (state average: 59.1%)
ALICE Households: 34% (state average: 32%) • Households in Poverty: 25% (state average: 13%)

Financial Hardship Changes Over Time

ALICE is an acronym for Asset Limited, Income Constrained, Employed – households that earn more than the Federal Poverty Level, but less than the basic cost of living for the county (the ALICE Threshold). Households below the ALICE Threshold – ALICE households plus those in poverty – can't afford the essentials.

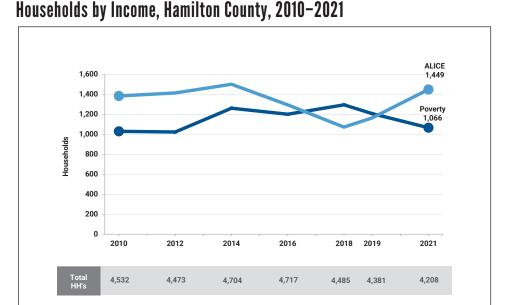
As circumstances change, households may find themselves below or above the ALICE Threshold at different times. While the COVID-19 pandemic brought employment shifts, health struggles, and school/business closures in 2021, it also spurred unprecedented public assistance through pandemic relief measures. In 2019, 2,371 households in Hamilton County were below the ALICE Threshold; in 2021 this number changed to 2,515, (a 6% change).

The Cost of Basics Outpaces Wages

The Household Survival Budget reflects the minimum cost to live and work in the modern economy and includes housing, child care, food, transportation, health care, a smartphone plan, and taxes. It does not include savings for emergencies or future goals like college or retirement. The Household Survival Budget is calculated at the county level and varies by household composition, as costs can vary greatly depending on location and household needs.

In 2021, household costs in Hamilton County were well above the Federal Poverty Level of \$12,880 for a single adult and \$26,500 for a family of four.

To see costs for different household compositions in Hamilton County, visit <u>UnitedForALICE.org/Household-Budgets/</u> <u>Florida</u>



Note: See an interactive version of this data at <u>UnitedForALICE.org/Florida</u> Sources: ALICE Threshold, 2010–2021; American Community Survey, 2010–2021

Household Survival Budget, Hamilton County, 2021

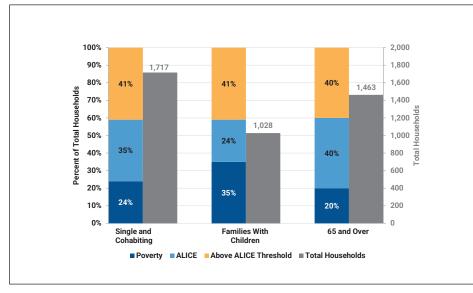
	SINGLE ADULT	2 ADULTS, 1 INFANT, 1 preschooler
Monthly Costs and Credits		
Housing – Rent	\$399	\$442
Housing – Utilities	\$154	\$292
Child Care	-	\$1,010
Food	\$408	\$1,113
Transportation	\$359	\$836
Health Care	\$224	\$854
Technology	\$75	\$110
Miscellaneous	\$162	\$466
Tax Payments	\$211	\$726
Tax Credits	\$0	-\$1,105
Monthly Total	\$1,992	\$4,744
ANNUAL TOTAL	\$23,904	\$56,928
Hourly Wage*	\$11.95	\$28.46

Groups with the largest number of households below the ALICE Threshold tend to also be the largest demographic groups. However, when looking at the percentage of each group that is below the ALICE Threshold, some groups are more likely to be ALICE than others.

By addressing the disparities in financial hardship by county demographics, community members can move toward more equitable solutions.

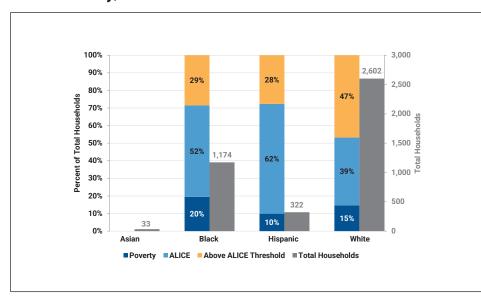
Visit UnitedForALICE.org/Florida to view more national, state, and county data.

Household Financial Status by Household Type, Hamilton County, 2021



Source: ALICE Threshold, 2021; American Community Survey, 2021

Household Financial Status by Race/Ethnicity, Hamilton County, 2021




Note: All racial categories are for one race alone. Race and ethnicity are overlapping categories; the Asian and Black groups may include Hispanic households. The White group includes only White, non-Hispanic households. The Hispanic group may include households of any race.

Source: ALICE Threshold, 2021; American Community Survey, 2021

Hamilton County, 2021

_	Total	% ALICE &
Town	Households	Poverty
Jasper CCD	1,929	59%
Jennings CCD	1,580	63%
White Springs CCD	699	56%

ALICE IN HARDEE COUNTY





Population: 25,632 • Number of Households: 8,032 (2% change from 2019)
Median Household Income: \$41,395 (state average: \$63,062)
Labor Force Participation Rate: 49.5% (state average: 59.1%)
ALICE Households: 27% (state average: 32%) • Households in Poverty: 26% (state average: 13%)

Financial Hardship Changes Over Time

ALICE is an acronym for Asset Limited, Income Constrained, Employed – households that earn more than the Federal Poverty Level, but less than the basic cost of living for the county (the ALICE Threshold). Households below the ALICE Threshold – ALICE households plus those in poverty – can't afford the essentials.

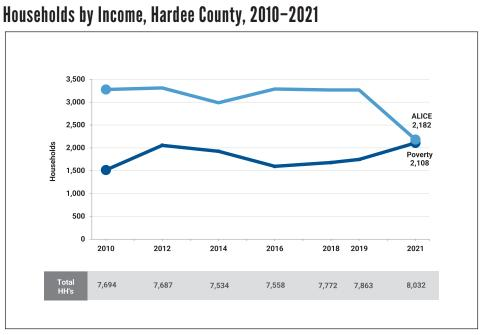
As circumstances change, households may find themselves below or above the ALICE Threshold at different times. While the COVID-19 pandemic brought employment shifts, health struggles, and school/business closures in 2021, it also spurred unprecedented public assistance through pandemic relief measures. In 2019, 5,014 households in Hardee County were below the ALICE Threshold; in 2021 this number changed to 4,290, (a -14% change).

The Cost of Basics Outpaces Wages

The Household Survival Budget reflects the minimum cost to live and work in the modern economy and includes housing, child care, food, transportation, health care, a smartphone plan, and taxes. It does not include savings for emergencies or future goals like college or retirement. The Household Survival Budget is calculated at the county level and varies by household composition, as costs can vary greatly depending on location and household needs.

In 2021, household costs in Hardee County were well above the Federal Poverty Level of \$12,880 for a single adult and \$26,500 for a family of four.

To see costs for different household compositions in Hardee County, visit <u>UnitedForALICE.org/Household-Budgets/</u> <u>Florida</u>



Note: See an interactive version of this data at <u>UnitedForALICE.org/Florida</u> Sources: ALICE Threshold, 2010–2021; American Community Survey, 2010–2021

Household Survival Budget, Hardee County, 2021

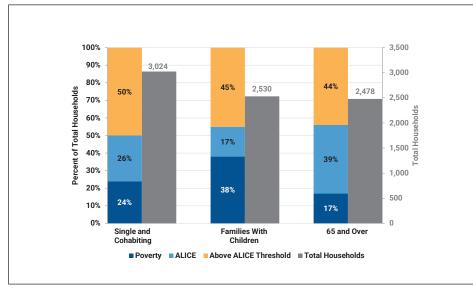
	SINGLE ADULT	2 ADULTS, 1 INFANT, 1 preschooler
Monthly Costs and Credits		
Housing – Rent	\$411	\$458
Housing – Utilities	\$154	\$292
Child Care	-	\$938
Food	\$377	\$1,029
Transportation	\$359	\$836
Health Care	\$224	\$854
Technology	\$75	\$110
Miscellaneous	\$160	\$452
Tax Payments	\$207	\$695
Tax Credits	\$0	-\$1,069
Monthly Total	\$1,967	\$4,595
ANNUAL TOTAL	\$23,604	\$55,140
Hourly Wage*	\$11.80	\$27.57

Groups with the largest number of households below the ALICE Threshold tend to also be the largest demographic groups. However, when looking at the percentage of each group that is below the ALICE Threshold, some groups are more likely to be ALICE than others.

By addressing the disparities in financial hardship by county demographics, community members can move toward more equitable solutions.

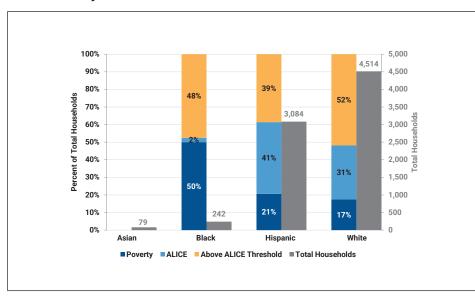
Visit UnitedForALICE.org/Florida to view more national, state, and county data.

Household Financial Status by Household Type, Hardee County, 2021



Source: ALICE Threshold, 2021; American Community Survey, 2021

Household Financial Status by Race/Ethnicity, Hardee County, 2021



Note: All racial categories are for one race alone. Race and ethnicity are overlapping categories; the Asian and Black groups may include Hispanic households. The White group includes only White, non-Hispanic households. The Hispanic group may include households of any race.

Source: ALICE Threshold, 2021; American Community Survey, 2021

 Hardee County, 2021


 Town
 Total Households
 Y ALICE & Poverty

 Bowling Green CCD
 1,474
 46%

 Wauchula CCD
 4,292
 58%

 Zolfo Springs CCD
 2,266
 48%

ALICE IN HENDRY COUNTY



UNITED F

Population: 39,439 • Number of Households: 12,821 (2% change from 2019)
Median Household Income: \$38,843 (state average: \$63,062)
Labor Force Participation Rate: 62.1% (state average: 59.1%)
ALICE Households: 38% (state average: 32%) • Households in Poverty: 23% (state average: 13%)

Financial Hardship Changes Over Time

ALICE is an acronym for Asset Limited, Income Constrained, Employed – households that earn more than the Federal Poverty Level, but less than the basic cost of living for the county (the ALICE Threshold). Households below the ALICE Threshold – ALICE households plus those in poverty – can't afford the essentials.

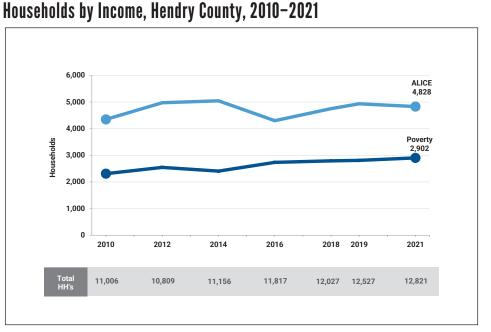
As circumstances change, households may find themselves below or above the ALICE Threshold at different times. While the COVID-19 pandemic brought employment shifts, health struggles, and school/business closures in 2021, it also spurred unprecedented public assistance through pandemic relief measures. In 2019, 7,741 households in Hendry County were below the ALICE Threshold; in 2021 this number changed to 7,730, (a 0% change).

The Cost of Basics Outpaces Wages

The Household Survival Budget reflects the minimum cost to live and work in the modern economy and includes housing, child care, food, transportation, health care, a smartphone plan, and taxes. It does not include savings for emergencies or future goals like college or retirement. The Household Survival Budget is calculated at the county level and varies by household composition, as costs can vary greatly depending on location and household needs.

In 2021, household costs in Hendry County were well above the Federal Poverty Level of \$12,880 for a single adult and \$26,500 for a family of four.

To see costs for different household compositions in Hendry County, visit <u>UnitedForALICE.org/Household-Budgets/</u> <u>Florida</u>



Note: See an interactive version of this data at <u>UnitedForALICE.org/Florida</u> Sources: ALICE Threshold, 2010–2021; American Community Survey, 2010–2021

Household Survival Budget, Hendry County, 2021

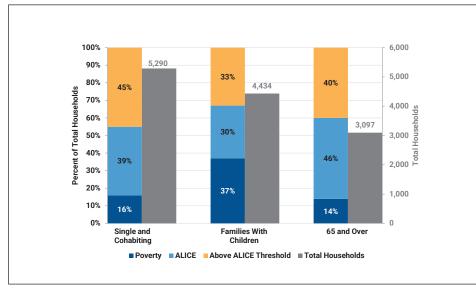
	SINGLE ADULT	2 ADULTS, 1 INFANT, 1 preschooler
Monthly Costs and Credits		
Housing – Rent	\$475	\$442
Housing – Utilities	\$154	\$292
Child Care	-	\$1,271
Food	\$377	\$1,029
Transportation	\$359	\$836
Health Care	\$224	\$854
Technology	\$75	\$110
Miscellaneous	\$166	\$483
Tax Payments	\$220	\$764
Tax Credits	\$0	-\$1,235
Monthly Total	\$2,050	\$4,846
ANNUAL TOTAL	\$24,600	\$58,152
Hourly Wage*	\$12.30	\$29.08

Groups with the largest number of households below the ALICE Threshold tend to also be the largest demographic groups. However, when looking at the percentage of each group that is below the ALICE Threshold, some groups are more likely to be ALICE than others.

By addressing the disparities in financial hardship by county demographics, community members can move toward more equitable solutions.

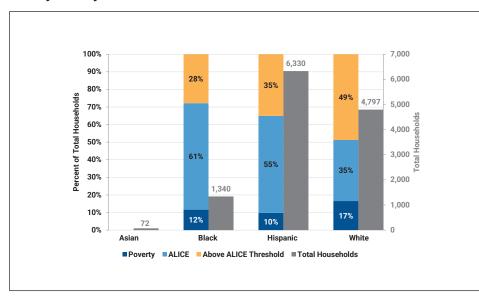
Visit UnitedForALICE.org/Florida to view more national, state, and county data.

Household Financial Status by Household Type, Hendry County, 2021



Source: ALICE Threshold, 2021; American Community Survey, 2021

Household Financial Status by Race/Ethnicity, Hendry County, 2021



Note: All racial categories are for one race alone. Race and ethnicity are overlapping categories; the Asian and Black groups may include Hispanic households. The White group includes only White, non-Hispanic households. The Hispanic group may include households of any race.

Source: ALICE Threshold, 2021; American Community Survey, 2021

 Hendry County, 2021

 Town
 Total Households
 % ALICE & Poverty

 Clewiston CCD
 6,366
 58%

 LaBelle CCD
 6,455
 62%

ALICE IN HERNANDO COUNTY



2021 Point-in-Time Data

Population: 200,638 • Number of Households: 81,497 (3% change from 2019)
Median Household Income: \$56,868 (state average: \$63,062)
Labor Force Participation Rate: 51.7% (state average: 59.1%)
ALICE Households: 38% (state average: 32%) • Households in Poverty: 11% (state average: 13%)

Financial Hardship Changes Over Time

ALICE is an acronym for Asset Limited, Income Constrained, Employed – households that earn more than the Federal Poverty Level, but less than the basic cost of living for the county (the ALICE Threshold). Households below the ALICE Threshold – ALICE households plus those in poverty – can't afford the essentials.

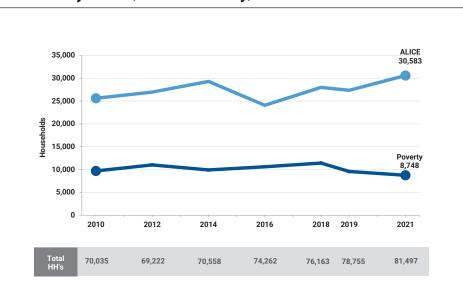
As circumstances change, households may find themselves below or above the ALICE Threshold at different times. While the COVID-19 pandemic brought employment shifts, health struggles, and school/business closures in 2021, it also spurred unprecedented public assistance through pandemic relief measures. In 2019, 36,935 households in Hernando County were below the ALICE Threshold; in 2021 this number changed to 39,331, (a 6% change).

The Cost of Basics Outpaces Wages

The Household Survival Budget reflects the minimum cost to live and work in the modern economy and includes housing, child care, food, transportation, health care, a smartphone plan, and taxes. It does not include savings for emergencies or future goals like college or retirement. The Household Survival Budget is calculated at the county level and varies by household composition, as costs can vary greatly depending on location and household needs.

In 2021, household costs in Hernando County were well above the Federal Poverty Level of \$12,880 for a single adult and \$26,500 for a family of four.

To see costs for different household compositions in Hernando County, visit <u>UnitedForALICE.org/Household-Budgets/</u> <u>Florida</u>



Households by Income, Hernando County, 2010-2021

Note: See an interactive version of this data at <u>UnitedForALICE.org/Florida</u> Sources: ALICE Threshold, 2010–2021; American Community Survey, 2010–2021

Household Survival Budget, Hernando County, 2021

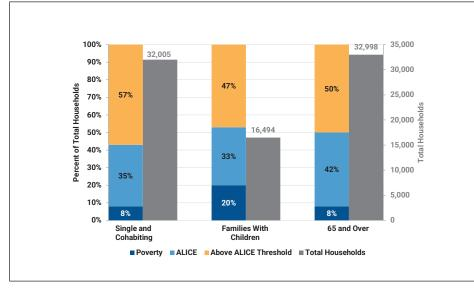
	SINGLE ADULT	2 ADULTS, 1 INFANT, 1 preschooler
Monthly Costs and Credits		
Housing – Rent	\$835	\$979
Housing – Utilities	\$154	\$292
Child Care	-	\$1,250
Food	\$425	\$1,158
Transportation	\$359	\$836
Health Care	\$224	\$854
Technology	\$75	\$110
Miscellaneous	\$207	\$548
Tax Payments	\$307	\$903
Tax Credits	\$0	-\$1,225
Monthly Total	\$2,586	\$5,705
ANNUAL TOTAL	\$31,032	\$68,460
Hourly Wage*	\$15.52	\$34.23

Groups with the largest number of households below the ALICE Threshold tend to also be the largest demographic groups. However, when looking at the percentage of each group that is below the ALICE Threshold, some groups are more likely to be ALICE than others.

By addressing the disparities in financial hardship by county demographics, community members can move toward more equitable solutions.

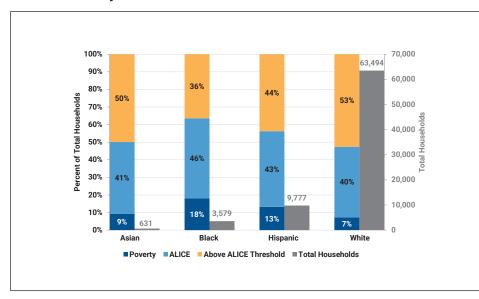
Visit UnitedForALICE.org/Florida to view more national, state, and county data.

Household Financial Status by Household Type, Hernando County, 2021



Source: ALICE Threshold, 2021; American Community Survey, 2021

Household Financial Status by Race/Ethnicity, Hernando County, 2021



Note: All racial categories are for one race alone. Race and ethnicity are overlapping categories; the Asian and Black groups may include Hispanic households. The White group includes only White, non-Hispanic households. The Hispanic group may include households of any race.

Source: ALICE Threshold, 2021; American Community Survey, 2021

Note: Municipal-level data on this page is 5-year averages for Census County Subdivisions. Totals will not match county-level numbers because data is not available for the smallest County Subdivisions, and county-level data is often 1-year estimates.

Hernando County, 2021

Town	Total Households	% ALICE & Poverty
Brooksville CCD	14,486	57%
Hernando Beach CCD	5,702	51%
Ridge Manor CCD	3,066	60%
Spring Hill CCD	54,787	51%

ALICE IN HIGHLANDS COUNTY



2021 Point-in-Time Data

Population: 103,296 • Number of Households: 46,166 (6% change from 2019)
Median Household Income: \$48,564 (state average: \$63,062)
Labor Force Participation Rate: 44.5% (state average: 59.1%)
ALICE Households: 34% (state average: 32%) • Households in Poverty: 15% (state average: 13%)

Financial Hardship Changes Over Time

ALICE is an acronym for Asset Limited, Income Constrained, Employed – households that earn more than the Federal Poverty Level, but less than the basic cost of living for the county (the ALICE Threshold). Households below the ALICE Threshold – ALICE households plus those in poverty – can't afford the essentials.

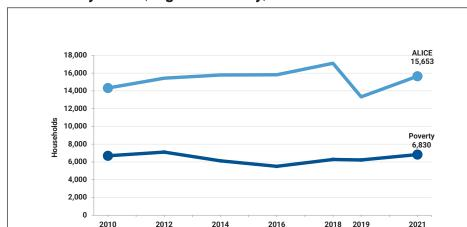
As circumstances change, households may find themselves below or above the ALICE Threshold at different times. While the COVID-19 pandemic brought employment shifts, health struggles, and school/business closures in 2021, it also spurred unprecedented public assistance through pandemic relief measures. In 2019, 19,554 households in Highlands County were below the ALICE Threshold; in 2021 this number changed to 22,483, (a 15% change).

The Cost of Basics Outpaces Wages

The Household Survival Budget reflects the minimum cost to live and work in the modern economy and includes housing, child care, food, transportation, health care, a smartphone plan, and taxes. It does not include savings for emergencies or future goals like college or retirement. The Household Survival Budget is calculated at the county level and varies by household composition, as costs can vary greatly depending on location and household needs.

In 2021, household costs in Highlands County were well above the Federal Poverty Level of \$12,880 for a single adult and \$26,500 for a family of four.

To see costs for different household compositions in Highlands County, visit <u>UnitedForALICE.org/Household-Budgets/</u> <u>Florida</u>



39.288

38,808

40.573

43.351

46,166

Households by Income, Highlands County, 2010-2021

Note: See an interactive version of this data at <u>UnitedForALICE.org/Florida</u>

39,112

Total HH's 39,675

Sources: ALICE Threshold, 2010–2021; American Community Survey, 2010–2021

Household Survival Budget, Highlands County, 2021

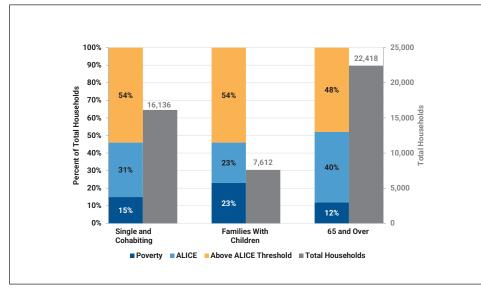
	SINGLE ADULT	2 ADULTS, 1 INFANT, 1 preschooler
Monthly Costs and Credits		
Housing – Rent	\$421	\$579
Housing – Utilities	\$154	\$292
Child Care	-	\$938
Food	\$428	\$1,166
Transportation	\$359	\$836
Health Care	\$224	\$854
Technology	\$75	\$110
Miscellaneous	\$166	\$478
Tax Payments	\$219	\$751
Tax Credits	\$0	-\$1,069
Monthly Total	\$2,046	\$4,935
ANNUAL TOTAL	\$24,552	\$59,220
Hourly Wage*	\$12.28	\$29.61

Groups with the largest number of households below the ALICE Threshold tend to also be the largest demographic groups. However, when looking at the percentage of each group that is below the ALICE Threshold, some groups are more likely to be ALICE than others.

By addressing the disparities in financial hardship by county demographics, community members can move toward more equitable solutions.

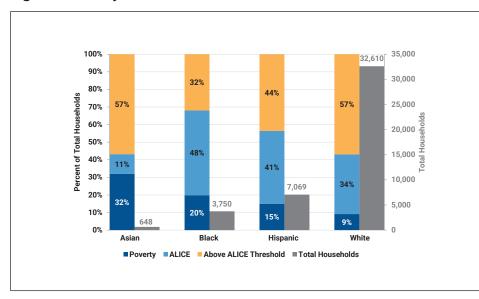
Visit UnitedForALICE.org/Florida to view more national, state, and county data.

Household Financial Status by Household Type, Highlands County, 2021



Source: ALICE Threshold, 2021; American Community Survey, 2021

Household Financial Status by Race/Ethnicity, Highlands County, 2021



Note: All racial categories are for one race alone. Race and ethnicity are overlapping categories; the Asian and Black groups may include Hispanic households. The White group includes only White, non-Hispanic households. The Hispanic group may include households of any race.

Source: ALICE Threshold, 2021; American Community Survey, 2021

Highlands County, 2021

Town	Total Households	% ALICE & Poverty
Avon Park CCD	14,792	47%
Lake Placid CCD	10,163	49%
Sebring CCD	19,022	52%

Note: Municipal-level data on this page is 5-year

averages for Census County Subdivisions. Totals will

not match county-level numbers because data is not

available for the smallest County Subdivisions, and county-level data is often 1-year estimates.

ALICE IN HILLSBOROUGH COUNTY



2021 Point-in-Time Data

Population: 1,478,194 • Number of Households: 578,259 (7% change from 2019)
Median Household Income: \$65,905 (state average: \$63,062)
Labor Force Participation Rate: 65.6% (state average: 59.1%)
ALICE Households: 31% (state average: 32%) • Households in Poverty: 14% (state average: 13%)

Financial Hardship Changes Over Time

ALICE is an acronym for Asset Limited, Income Constrained, Employed – households that earn more than the Federal Poverty Level, but less than the basic cost of living for the county (the ALICE Threshold). Households below the ALICE Threshold – ALICE households plus those in poverty – can't afford the essentials.

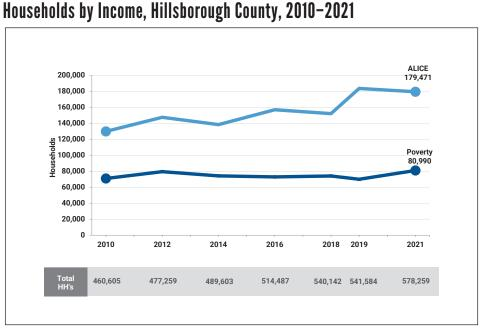
As circumstances change, households may find themselves below or above the ALICE Threshold at different times. While the COVID-19 pandemic brought employment shifts, health struggles, and school/business closures in 2021, it also spurred unprecedented public assistance through pandemic relief measures. In 2019, 253,634 households in Hillsborough County were below the ALICE Threshold; in 2021 this number changed to 260,461, (a 3% change).

The Cost of Basics Outpaces Wages

The Household Survival Budget reflects the minimum cost to live and work in the modern economy and includes housing, child care, food, transportation, health care, a smartphone plan, and taxes. It does not include savings for emergencies or future goals like college or retirement. The Household Survival Budget is calculated at the county level and varies by household composition, as costs can vary greatly depending on location and household needs.

In 2021, household costs in Hillsborough County were well above the Federal Poverty Level of \$12,880 for a single adult and \$26,500 for a family of four.

To see costs for different household compositions in Hillsborough County, visit <u>UnitedForALICE.org/Household-Budgets/</u> <u>Florida</u>



Note: See an interactive version of this data at <u>UnitedForALICE.org/Florida</u> Sources: ALICE Threshold, 2010–2021; American Community Survey, 2010–2021

Household Survival Budget, Hillsborough County, 2021

	SINGLE ADULT	2 ADULTS, 1 INFANT, 1 preschooler
Monthly Costs and Credits		
Housing – Rent	\$982	\$1,168
Housing – Utilities	\$154	\$292
Child Care	-	\$1,375
Food	\$458	\$1,250
Transportation	\$359	\$836
Health Care	\$224	\$854
Technology	\$75	\$110
Miscellaneous	\$225	\$588
Tax Payments	\$346	\$991
Tax Credits	\$0	-\$1,267
Monthly Total	\$2,823	\$6,197
ANNUAL TOTAL	\$33,876	\$74,364
Hourly Wage*	\$16.94	\$37.18

*Wage working full-time required to support this budget For ALICE Survival Budget sources, visit <u>UnitedForALICE.org/Methodology</u>

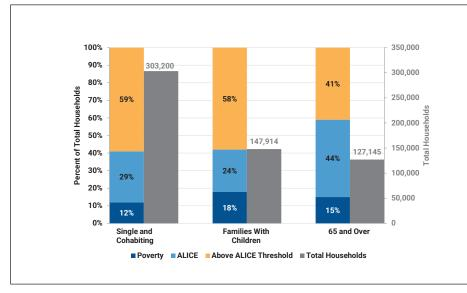
Lille and a la time and a la time a

Groups with the largest number of households below the ALICE Threshold tend to also be the largest demographic groups. However, when looking at the percentage of each group that is below the ALICE Threshold, some groups are more likely to be ALICE than others.

By addressing the disparities in financial hardship by county demographics, community members can move toward more equitable solutions.

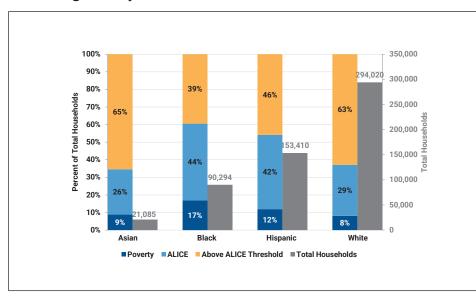
Visit UnitedForALICE.org/Florida to view more national, state, and county data.

Household Financial Status by Household Type, Hillsborough County, 2021



Source: ALICE Threshold, 2021; American Community Survey, 2021

Household Financial Status by Race/Ethnicity, Hillsborough County, 2021




Note: All racial categories are for one race alone. Race and ethnicity are overlapping categories; the Asian and Black groups may include Hispanic households. The White group includes only White, non-Hispanic households. The Hispanic group may include households of any race.

Source: ALICE Threshold, 2021; American Community Survey, 2021

Town	Total Households	% ALICE & Poverty
Brandon CCD	70,648	45%
Keystone-Citrus Park CCD	54,846	33%
Palm River-Gibsonton CCD	19,936	52%
Plant City CCD	31,072	52%
Ruskin CCD	33,883	45%
Tampa CCD	279,195	52%
Wimauma-Riverview CCD	57,998	34%

ALICE IN HOLMES COUNTY





Population: 19,622 • Number of Households: 6,995 (-1% change from 2019) Median Household Income: \$41,809 (state average: \$63,062) Labor Force Participation Rate: 47.8% (state average: 59.1%) ALICE Households: 35% (state average: 32%) • Households in Poverty: 19% (state average: 13%)

Financial Hardship Changes Over Time

ALICE is an acronym for Asset Limited, Income Constrained, Employed households that earn more than the Federal Poverty Level, but less than the basic cost of living for the county (the ALICE Threshold). Households below the ALICE Threshold – ALICE households plus those in poverty - can't afford the essentials.

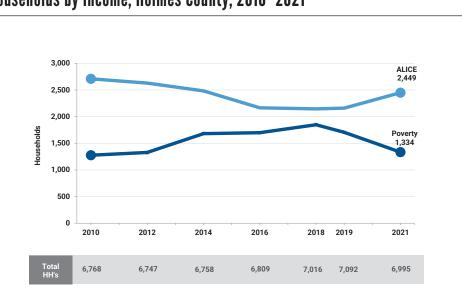
As circumstances change, households may find themselves below or above the ALICE Threshold at different times. While the COVID-19 pandemic brought employment shifts, health struggles, and school/business closures in 2021, it also spurred unprecedented public assistance through pandemic relief measures. In 2019, 3,865 households in Holmes County were below the ALICE Threshold; in 2021 this number changed to 3,783, (a -2% change).

The Cost of Basics **Outpaces Wages**

The Household Survival Budget reflects the minimum cost to live and work in the modern economy and includes housing, child care, food, transportation, health care, a smartphone plan, and taxes. It does not include savings for emergencies or future goals like college or retirement. The Household Survival Budget is calculated at the county level and varies by household composition, as costs can vary greatly depending on location and household needs.

In 2021, household costs in Holmes County were well above the Federal Poverty Level of \$12,880 for a single adult and \$26,500 for a family of four.

To see costs for different household compositions in Holmes County, visit UnitedForALICE.org/Household-Budgets/ Florida



Note: See an interactive version of this data at UnitedForALICE.org/Florida Sources: ALICE Threshold, 2010-2021; American Community Survey, 2010-2021

Household Survival Budget, Holmes County, 2021

	SINGLE ADULT	2 ADULTS, 1 INFANT, 1 preschooler
Monthly Costs and Credits		
Housing – Rent	\$399	\$442
Housing – Utilities	\$154	\$292
Child Care	-	\$979
Food	\$386	\$1,052
Transportation	\$359	\$836
Health Care	\$224	\$854
Technology	\$75	\$110
Miscellaneous	\$160	\$456
Tax Payments	\$207	\$706
Tax Credits	\$0	-\$1,090
Monthly Total	\$1,964	\$4,637
ANNUAL TOTAL	\$23,568	\$55,644
Hourly Wage*	\$11.78	\$27.82

*Wage working full-time required to support this budget For ALICE Survival Budget sources, visit UnitedForALICE.org/Methodology

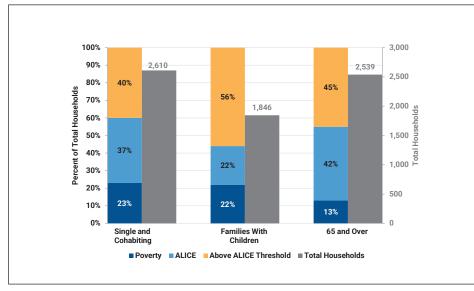
Households by Income, Holmes County, 2010–2021

Groups with the largest number of households below the ALICE Threshold tend to also be the largest demographic groups. However, when looking at the percentage of each group that is below the ALICE Threshold, some groups are more likely to be ALICE than others.

By addressing the disparities in financial hardship by county demographics, community members can move toward more equitable solutions.

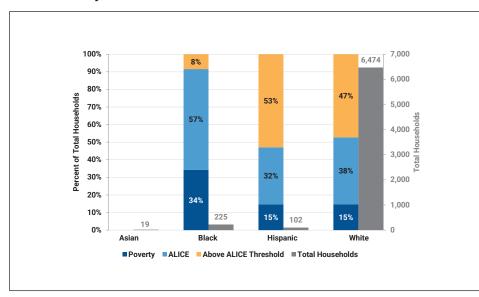
Visit UnitedForALICE.org/Florida to view more national, state, and county data.

Household Financial Status by Household Type, Holmes County, 2021



Source: ALICE Threshold, 2021; American Community Survey, 2021

Household Financial Status by Race/Ethnicity, Holmes County, 2021



Note: All racial categories are for one race alone. Race and ethnicity are overlapping categories; the Asian and Black groups may include Hispanic households. The White group includes only White, non-Hispanic households. The Hispanic group may include households of any race.

Source: ALICE Threshold, 2021; American Community Survey, 2021

ALICE IN INDIAN RIVER COUNTY



2021 Point-in-Time Data

Population: 163,662 • Number of Households: 69,974 (9% change from 2019)
Median Household Income: \$58,972 (state average: \$63,062)
Labor Force Participation Rate: 48.6% (state average: 59.1%)
ALICE Households: 35% (state average: 32%) • Households in Poverty: 10% (state average: 13%)

Financial Hardship Changes Over Time

ALICE is an acronym for Asset Limited, Income Constrained, Employed – households that earn more than the Federal Poverty Level, but less than the basic cost of living for the county (the ALICE Threshold). Households below the ALICE Threshold – ALICE households plus those in poverty – can't afford the essentials.

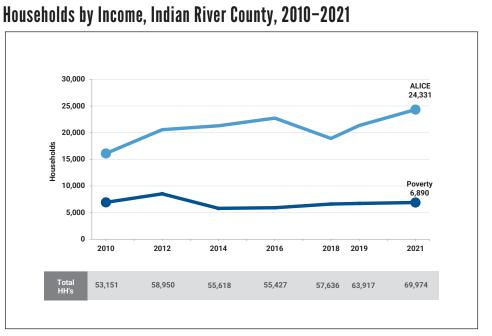
As circumstances change, households may find themselves below or above the ALICE Threshold at different times. While the COVID-19 pandemic brought employment shifts, health struggles, and school/business closures in 2021, it also spurred unprecedented public assistance through pandemic relief measures. In 2019, 28,052 households in Indian River County were below the ALICE Threshold; in 2021 this number changed to 31,221, (a 11% change).

The Cost of Basics Outpaces Wages

The Household Survival Budget reflects the minimum cost to live and work in the modern economy and includes housing, child care, food, transportation, health care, a smartphone plan, and taxes. It does not include savings for emergencies or future goals like college or retirement. The Household Survival Budget is calculated at the county level and varies by household composition, as costs can vary greatly depending on location and household needs.

In 2021, household costs in Indian River County were well above the Federal Poverty Level of \$12,880 for a single adult and \$26,500 for a family of four.

To see costs for different household compositions in Indian River County, visit <u>UnitedForALICE.org/Household-Budgets/</u> <u>Florida</u>



Note: See an interactive version of this data at <u>UnitedForALICE.org/Florida</u> Sources: ALICE Threshold, 2010–2021; American Community Survey, 2010–2021

Household Survival Budget, Indian River County, 2021

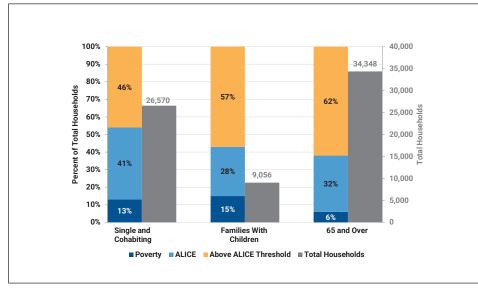
	SINGLE ADULT	2 ADULTS, 1 INFANT, 1 preschooler
Monthly Costs and Credits		
Housing – Rent	\$545	\$767
Housing – Utilities	\$154	\$292
Child Care	_	\$1,375
Food	\$492	\$1,341
Transportation	\$359	\$836
Health Care	\$224	\$854
Technology	\$75	\$110
Miscellaneous	\$185	\$558
Tax Payments	\$259	\$924
Tax Credits	\$0	-\$1,267
Monthly Total	\$2,293	\$5,790
ANNUAL TOTAL	\$27,516	\$69,480
Hourly Wage*	\$13.76	\$34.74

Groups with the largest number of households below the ALICE Threshold tend to also be the largest demographic groups. However, when looking at the percentage of each group that is below the ALICE Threshold, some groups are more likely to be ALICE than others.

By addressing the disparities in financial hardship by county demographics, community members can move toward more equitable solutions.

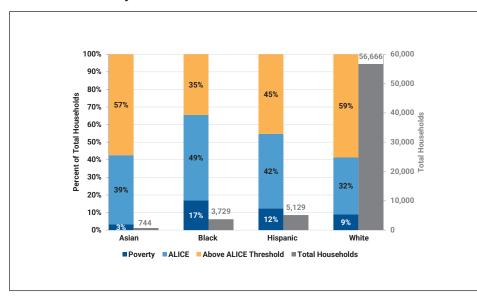
Visit UnitedForALICE.org/Florida to view more national, state, and county data.

Household Financial Status by Household Type, Indian River County, 2021



Source: ALICE Threshold, 2021; American Community Survey, 2021

Household Financial Status by Race/Ethnicity, Indian River County, 2021



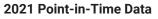
Note: All racial categories are for one race alone. Race and ethnicity are overlapping categories; the Asian and Black groups may include Hispanic households. The White group includes only White, non-Hispanic households. The Hispanic group may include households of any race.

Source: ALICE Threshold, 2021; American Community Survey, 2021

Indian River County, 2021

Town	Total Households	% ALICE & Poverty
Fellsmere CCD	7,596	53%
Vero Beach CCD	55,781	43%

ALICE IN JACKSON COUNTY



Population: 48,067 • Number of Households: 16,859 (-2% change from 2019) Median Household Income: \$43,416 (state average: \$63,062) Labor Force Participation Rate: 43% (state average: 59.1%) ALICE Households: 34% (state average: 32%) • Households in Poverty: 19% (state average: 13%)

Financial Hardship Changes Over Time

ALICE is an acronym for Asset Limited, Income Constrained, Employed households that earn more than the Federal Poverty Level, but less than the basic cost of living for the county (the ALICE Threshold). Households below the ALICE Threshold – ALICE households plus those in poverty - can't afford the essentials.

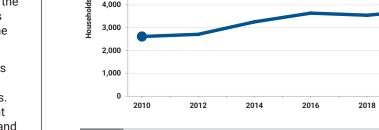
As circumstances change, households may find themselves below or above the ALICE Threshold at different times. While the COVID-19 pandemic brought employment shifts, health struggles, and school/business closures in 2021, it also spurred unprecedented public assistance through pandemic relief measures. In 2019, 9,625 households in Jackson County were below the ALICE Threshold; in 2021 this number changed to 8,933, (a -7% change).

The Cost of Basics **Outpaces Wages**

The Household Survival Budget reflects the minimum cost to live and work in the modern economy and includes housing, child care, food, transportation, health care, a smartphone plan, and taxes. It does not include savings for emergencies or future goals like college or retirement. The Household Survival Budget is calculated at the county level and varies by household composition, as costs can vary greatly depending on location and household needs.

In 2021, household costs in Jackson County were well above the Federal Poverty Level of \$12,880 for a single adult and \$26,500 for a family of four.

To see costs for different household compositions in Jackson County, visit UnitedForALICE.org/Household-Budgets/ Florida



15,148

15.961

16,744

7,000

6,000

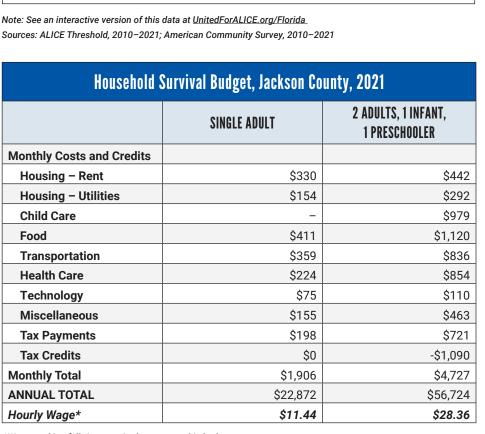
5,000

4,000

Tota HH's

16,597

Households by Income, Jackson County, 2010–2021



*Wage working full-time required to support this budget For ALICE Survival Budget sources, visit UnitedForALICE.org/Methodology



ALICE 5.699

Povert

3.234

2021

16,859

2019

17.149

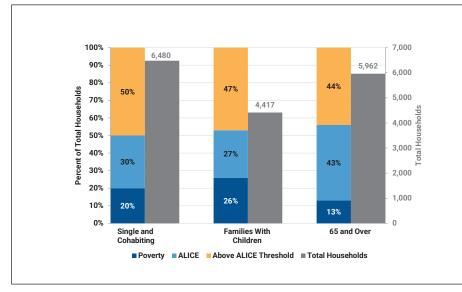
16.894

Groups with the largest number of households below the ALICE Threshold tend to also be the largest demographic groups. However, when looking at the percentage of each group that is below the ALICE Threshold, some groups are more likely to be ALICE than others.

By addressing the disparities in financial hardship by county demographics, community members can move toward more equitable solutions.

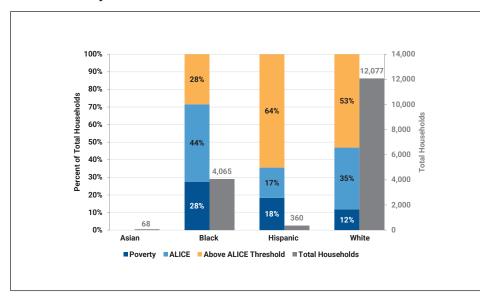
Visit UnitedForALICE.org/Florida to view more national, state, and county data.

Household Financial Status by Household Type, Jackson County, 2021



Source: ALICE Threshold, 2021; American Community Survey, 2021

Household Financial Status by Race/Ethnicity, Jackson County, 2021



Note: All racial categories are for one race alone. Race and ethnicity are overlapping categories; the Asian and Black groups may include Hispanic households. The White group includes only White, non-Hispanic households. The Hispanic group may include households of any race.

Source: ALICE Threshold, 2021; American Community Survey, 2021

Town	Total Households	% ALICE & Poverty
Alford CCD	1,932	53%
Campbellton CCD	477	67%
Cottondale CCD	1,399	47%
Cypress CCD	1,978	54%
Graceville CCD	1,495	49%
Greenwood CCD	1,489	57%
Malone CCD	1,007	50%
Marianna CCD	5,293	55%
Sneads CCD	1,789	50%

ALICE IN JEFFERSON COUNTY



2021 Point-in-Time Data

Population: 14,405 • Number of Households: 5,394 (-7% change from 2019) Median Household Income: \$53,080 (state average: \$63,062) Labor Force Participation Rate: 51.3% (state average: 59.1%) ALICE Households: 36% (state average: 32%) • Households in Poverty: 16% (state average: 13%)

Financial Hardship Changes Over Time

ALICE is an acronym for Asset Limited, Income Constrained, Employed households that earn more than the Federal Poverty Level, but less than the basic cost of living for the county (the ALICE Threshold). Households below the ALICE Threshold – ALICE households plus those in poverty - can't afford the essentials.

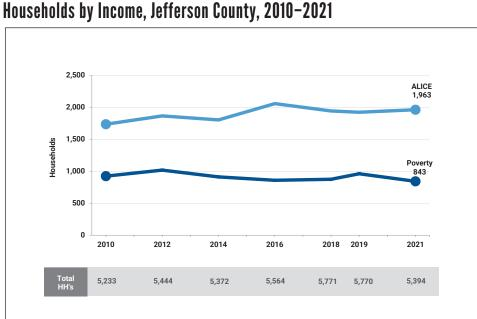
As circumstances change, households may find themselves below or above the ALICE Threshold at different times. While the COVID-19 pandemic brought employment shifts, health struggles, and school/business closures in 2021, it also spurred unprecedented public assistance through pandemic relief measures. In 2019, 2,884 households in Jefferson County were below the ALICE Threshold; in 2021 this number changed to 2,806, (a -3% change).

The Cost of Basics **Outpaces Wages**

The Household Survival Budget reflects the minimum cost to live and work in the modern economy and includes housing, child care, food, transportation, health care, a smartphone plan, and taxes. It does not include savings for emergencies or future goals like college or retirement. The Household Survival Budget is calculated at the county level and varies by household composition, as costs can vary greatly depending on location and household needs.

In 2021, household costs in Jefferson County were well above the Federal Poverty Level of \$12,880 for a single adult and \$26,500 for a family of four.

To see costs for different household compositions in Jefferson County, visit UnitedForALICE.org/Household-Budgets/ Florida



Note: See an interactive version of this data at UnitedForALICE.org/Florida Sources: ALICE Threshold, 2010-2021; American Community Survey, 2010-2021

Household Survival Budget, Jefferson County, 2021

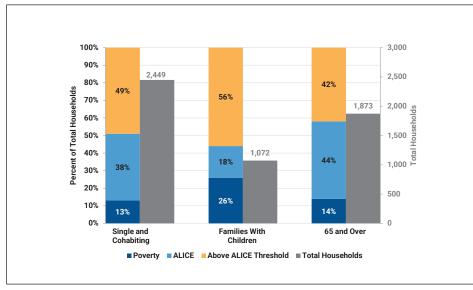
	SINGLE ADULT	2 ADULTS, 1 INFANT, 1 preschooler
Monthly Costs and Credits		
Housing – Rent	\$624	\$732
Housing – Utilities	\$154	\$292
Child Care	-	\$1,250
Food	\$470	\$1,280
Transportation	\$359	\$836
Health Care	\$224	\$854
Technology	\$75	\$110
Miscellaneous	\$191	\$535
Tax Payments	\$271	\$876
Tax Credits	\$0	-\$1,225
Monthly Total	\$2,368	\$5,540
ANNUAL TOTAL	\$28,416	\$66,480
Hourly Wage*	\$14.21	\$33.24

Groups with the largest number of households below the ALICE Threshold tend to also be the largest demographic groups. However, when looking at the percentage of each group that is below the ALICE Threshold, some groups are more likely to be ALICE than others.

By addressing the disparities in financial hardship by county demographics, community members can move toward more equitable solutions.

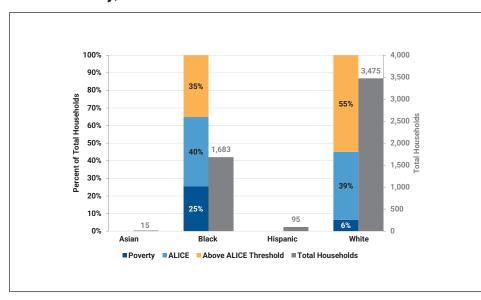
Visit UnitedForALICE.org/Florida to view more national, state, and county data.

Household Financial Status by Household Type, Jefferson County, 2021



Source: ALICE Threshold, 2021; American Community Survey, 2021

Household Financial Status by Race/Ethnicity, Jefferson County, 2021



Note: All racial categories are for one race alone. Race and ethnicity are overlapping categories; the Asian and Black groups may include Hispanic households. The White group includes only White, non-Hispanic households. The Hispanic group may include households of any race.

Source: ALICE Threshold, 2021; American Community Survey, 2021

Jefferson County, 2021

Town	Total Households	% ALICE & Poverty
Monticello CCD	3,553	54%
Wacissa CCD	1,841	49%

ALICE IN LAFAYETTE COUNTY



2021 Point-in-Time Data

Population: 8,343 • Number of Households: 2,486 (14% change from 2019)
Median Household Income: \$56,458 (state average: \$63,062)
Labor Force Participation Rate: 47.2% (state average: 59.1%)
ALICE Households: 34% (state average: 32%) • Households in Poverty: 18% (state average: 13%)

Financial Hardship Changes Over Time

ALICE is an acronym for Asset Limited, Income Constrained, Employed – households that earn more than the Federal Poverty Level, but less than the basic cost of living for the county (the ALICE Threshold). Households below the ALICE Threshold – ALICE households plus those in poverty – can't afford the essentials.

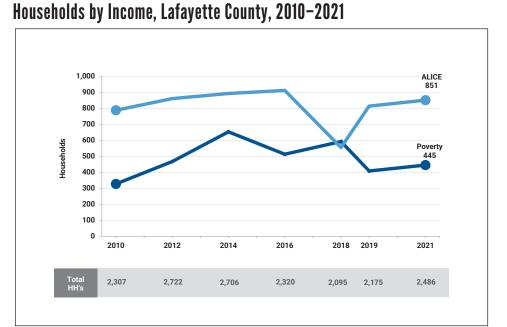
As circumstances change, households may find themselves below or above the ALICE Threshold at different times. While the COVID-19 pandemic brought employment shifts, health struggles, and school/business closures in 2021, it also spurred unprecedented public assistance through pandemic relief measures. In 2019, 1,222 households in Lafayette County were below the ALICE Threshold; in 2021 this number changed to 1,296, (a 6% change).

The Cost of Basics Outpaces Wages

The Household Survival Budget reflects the minimum cost to live and work in the modern economy and includes housing, child care, food, transportation, health care, a smartphone plan, and taxes. It does not include savings for emergencies or future goals like college or retirement. The Household Survival Budget is calculated at the county level and varies by household composition, as costs can vary greatly depending on location and household needs.

In 2021, household costs in Lafayette County were well above the Federal Poverty Level of \$12,880 for a single adult and \$26,500 for a family of four.

To see costs for different household compositions in Lafayette County, visit <u>UnitedForALICE.org/Household-Budgets/</u> <u>Florida</u>



Note: See an interactive version of this data at <u>UnitedForALICE.org/Florida</u> Sources: ALICE Threshold, 2010–2021; American Community Survey, 2010–2021

Household Survival Budget, Lafayette County, 2021

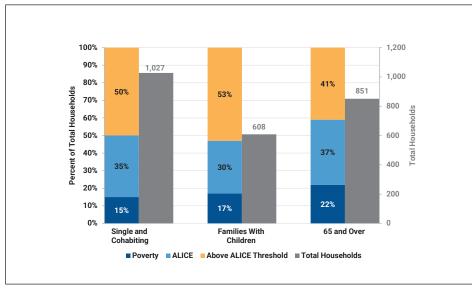
	SINGLE ADULT	2 ADULTS, 1 INFANT, 1 preschooler
Monthly Costs and Credits		
Housing – Rent	\$532	\$508
Housing – Utilities	\$154	\$292
Child Care	-	\$979
Food	\$408	\$1,113
Transportation	\$359	\$836
Health Care	\$224	\$854
Technology	\$75	\$110
Miscellaneous	\$175	\$469
Tax Payments	\$238	\$733
Tax Credits	\$0	-\$1,090
Monthly Total	\$2,165	\$4,804
ANNUAL TOTAL	\$25,980	\$57,648
Hourly Wage*	\$12.99	\$28.82

Groups with the largest number of households below the ALICE Threshold tend to also be the largest demographic groups. However, when looking at the percentage of each group that is below the ALICE Threshold, some groups are more likely to be ALICE than others.

By addressing the disparities in financial hardship by county demographics, community members can move toward more equitable solutions.

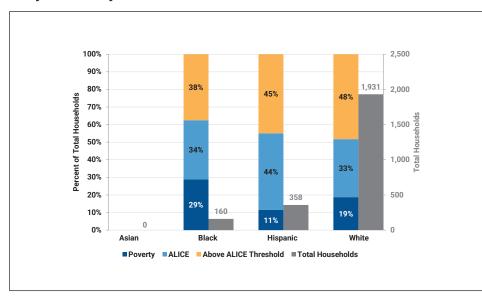
Visit UnitedForALICE.org/Florida to view more national, state, and county data.

Household Financial Status by Household Type, Lafayette County, 2021



Source: ALICE Threshold, 2021; American Community Survey, 2021

Household Financial Status by Race/Ethnicity, Lafayette County, 2021



Note: All racial categories are for one race alone. Race and ethnicity are overlapping categories; the Asian and Black groups may include Hispanic households. The White group includes only White, non-Hispanic households. The Hispanic group may include households of any race.

Source: ALICE Threshold, 2021; American Community Survey, 2021

Town	Total Households	% ALICE & Poverty
Day CCD	353	51%
Mayo CCD	2,133	52%

ALICE IN LAKE COUNTY



2021 Point-in-Time Data

Population: 395,804 • Number of Households: 156,435 (12% change from 2019)
Median Household Income: \$64,795 (state average: \$63,062)
Labor Force Participation Rate: 52.3% (state average: 59.1%)
ALICE Households: 33% (state average: 32%) • Households in Poverty: 10% (state average: 13%)

Financial Hardship Changes Over Time

ALICE is an acronym for Asset Limited, Income Constrained, Employed – households that earn more than the Federal Poverty Level, but less than the basic cost of living for the county (the ALICE Threshold). Households below the ALICE Threshold – ALICE households plus those in poverty – can't afford the essentials.

As circumstances change, households may find themselves below or above the ALICE Threshold at different times. While the COVID-19 pandemic brought employment shifts, health struggles, and school/business closures in 2021, it also spurred unprecedented public assistance through pandemic relief measures. In 2019, 63,432 households in Lake County were below the ALICE Threshold; in 2021 this number changed to 66,621, (a 5% change).

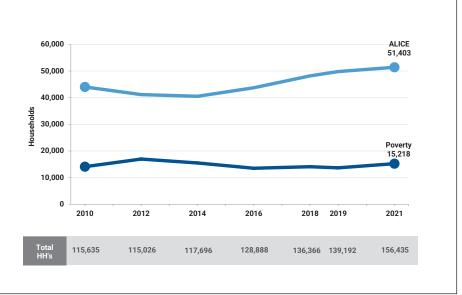
The Cost of Basics Outpaces Wages

The Household Survival Budget reflects the minimum cost to live and work in the modern economy and includes housing, child care, food, transportation, health care, a smartphone plan, and taxes. It does not include savings for emergencies or future goals like college or retirement. The Household Survival Budget is calculated at the county level and varies by household composition, as costs can vary greatly depending on location and household needs.

In 2021, household costs in Lake County were well above the Federal Poverty Level of \$12,880 for a single adult and \$26,500 for a family of four.

To see costs for different household compositions in Lake County, visit <u>UnitedForALICE.org/Household-Budgets/</u> <u>Florida</u>





Note: See an interactive version of this data at <u>UnitedForALICE.org/Florida</u> Sources: ALICE Threshold, 2010–2021; American Community Survey, 2010–2021

Household Survival Budget, Lake County, 2021

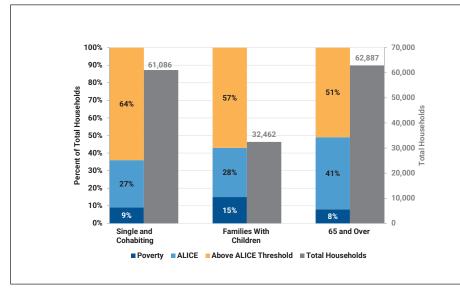
	SINGLE ADULT	2 ADULTS, 1 INFANT, 1 preschooler
Monthly Costs and Credits		
Housing – Rent	\$901	\$1,029
Housing – Utilities	\$154	\$292
Child Care	-	\$1,375
Food	\$453	\$1,235
Transportation	\$359	\$836
Health Care	\$224	\$854
Technology	\$75	\$110
Miscellaneous	\$217	\$573
Tax Payments	\$328	\$958
Tax Credits	\$0	-\$1,267
Monthly Total	\$2,711	\$5,995
ANNUAL TOTAL	\$32,532	\$71,940
Hourly Wage*	\$16.27	\$35.97

Groups with the largest number of households below the ALICE Threshold tend to also be the largest demographic groups. However, when looking at the percentage of each group that is below the ALICE Threshold, some groups are more likely to be ALICE than others.

By addressing the disparities in financial hardship by county demographics, community members can move toward more equitable solutions.

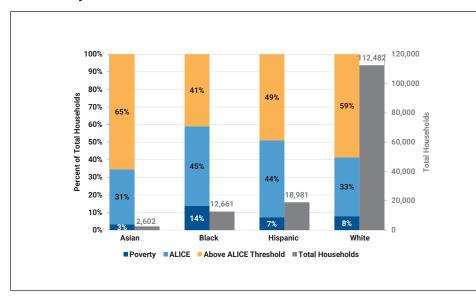
Visit UnitedForALICE.org/Florida to view more national, state, and county data.

Household Financial Status by Household Type, Lake County, 2021



Source: ALICE Threshold, 2021; American Community Survey, 2021

Household Financial Status by Race/Ethnicity, Lake County, 2021



Note: All racial categories are for one race alone. Race and ethnicity are overlapping categories; the Asian and Black groups may include Hispanic households. The White group includes only White, non-Hispanic households. The Hispanic group may include households of any race.

Source: ALICE Threshold, 2021; American Community Survey, 2021

county-level data is often 1-year estimates

Lake County, 2021

Town	Total Households	% ALICE & Poverty
Clermont CCD	39,166	37%
Eustis CCD	13,636	47%
Fruitland Park-Lady Lake CCD	15,317	56%
Groveland-Mascotte CCD	14,287	38%
Howey-in-the-Hills- Okahumpka CCD	8,633	39%
Leesburg CCD	11,972	65%
Leesburg East CCD	11,528	56%
Mount Dora CCD	12,322	44%
Tavares CCD	11,823	55%
Umatilla CCD	10,771	42%

ALICE IN LEE COUNTY



320,466

2021 Point-in-Time Data

Population: 787,976 • Number of Households: 320,466 (12% change from 2019)
Median Household Income: \$66,256 (state average: \$63,062)
Labor Force Participation Rate: 53.4% (state average: 59.1%)
ALICE Households: 30% (state average: 32%) • Households in Poverty: 12% (state average: 13%)

Financial Hardship Changes Over Time

ALICE is an acronym for Asset Limited, Income Constrained, Employed – households that earn more than the Federal Poverty Level, but less than the basic cost of living for the county (the ALICE Threshold). Households below the ALICE Threshold – ALICE households plus those in poverty – can't afford the essentials.

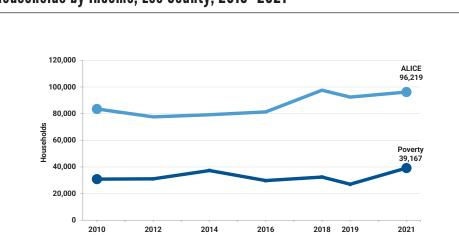
As circumstances change, households may find themselves below or above the ALICE Threshold at different times. While the COVID-19 pandemic brought employment shifts, health struggles, and school/business closures in 2021, it also spurred unprecedented public assistance through pandemic relief measures. In 2019, 119,463 households in Lee County were below the ALICE Threshold; in 2021 this number changed to 135,386, (a 13% change).

The Cost of Basics Outpaces Wages

The Household Survival Budget reflects the minimum cost to live and work in the modern economy and includes housing, child care, food, transportation, health care, a smartphone plan, and taxes. It does not include savings for emergencies or future goals like college or retirement. The Household Survival Budget is calculated at the county level and varies by household composition, as costs can vary greatly depending on location and household needs.

In 2021, household costs in Lee County were well above the Federal Poverty Level of \$12,880 for a single adult and \$26,500 for a family of four.

To see costs for different household compositions in Lee County, visit <u>UnitedForALICE.org/Household-Budgets/</u> <u>Florida</u>



Households by Income, Lee County, 2010-2021

Note: See an interactive version of this data at <u>UnitedForALICE.org/Florida</u>

245,100

Tota HH's 233,693

Sources: ALICE Threshold, 2010–2021; American Community Survey, 2010–2021

Household Survival Budget, Lee County, 2021

263.295

261,735

281.222 286.887

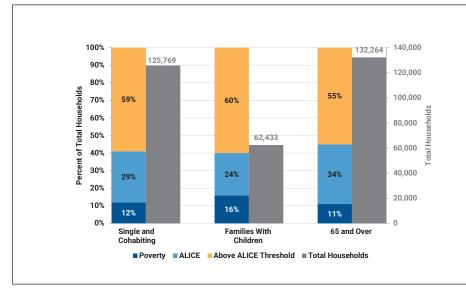
	SINGLE ADULT	2 ADULTS, 1 INFANT, 1 preschooler	
Monthly Costs and Credits			
Housing – Rent	\$777	\$905	
Housing – Utilities	\$154	\$292	
Child Care	-	\$1,208	
Food	\$467	\$1,273	
Transportation	\$359	\$836	
Health Care	\$224	\$854	
Technology	\$75	\$110	
Miscellaneous	\$206	\$548	
Tax Payments	\$304	\$903	
Tax Credits	\$0	-\$1,204	
Monthly Total	\$2,566	\$5,725	
ANNUAL TOTAL	\$30,792	\$68,700	
Hourly Wage*	\$15.40	\$34.35	

Groups with the largest number of households below the ALICE Threshold tend to also be the largest demographic groups. However, when looking at the percentage of each group that is below the ALICE Threshold, some groups are more likely to be ALICE than others.

By addressing the disparities in financial hardship by county demographics, community members can move toward more equitable solutions.

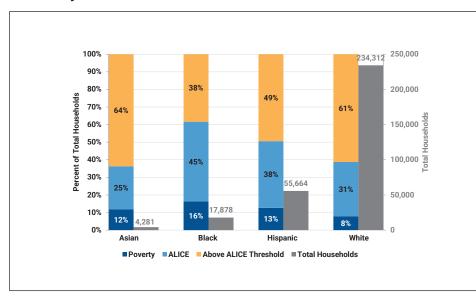
Visit UnitedForALICE.org/Florida to view more national, state, and county data.

Household Financial Status by Household Type, Lee County, 2021



Source: ALICE Threshold, 2021; American Community Survey, 2021

Household Financial Status by Race/Ethnicity, Lee County, 2021




Note: All racial categories are for one race alone. Race and ethnicity are overlapping categories; the Asian and Black groups may include Hispanic households. The White group includes only White, non-Hispanic households. The Hispanic group may include households of any race.

Source: ALICE Threshold, 2021; American Community Survey, 2021

Lee County, 2021

Town	Total Households	% ALICE & Poverty
Boca Grande CCD	315	36%
Bonita Springs CCD	51,073	32%
Cape Coral CCD	81,831	43%
Estero Island CCD	3,926	38%
Fort Myers CCD	71,346	53%
Fort Myers Shores CCD	6,207	39%
Lehigh Acres CCD	58,026	44%
North Fort Myers CCD	18,169	56%
Pine Island CCD	3,944	50%
Sanibel Island CCD	3,506	30%

ALICE IN LEON COUNTY





Population: 292,817 • Number of Households: 121,423 (4% change from 2019)
Median Household Income: \$58,118 (state average: \$63,062)
Labor Force Participation Rate: 66.8% (state average: 59.1%)
ALICE Households: 35% (state average: 32%) • Households in Poverty: 16% (state average: 13%)

Financial Hardship Changes Over Time

ALICE is an acronym for Asset Limited, Income Constrained, Employed – households that earn more than the Federal Poverty Level, but less than the basic cost of living for the county (the ALICE Threshold). Households below the ALICE Threshold – ALICE households plus those in poverty – can't afford the essentials.

As circumstances change, households may find themselves below or above the ALICE Threshold at different times. While the COVID-19 pandemic brought employment shifts, health struggles, and school/business closures in 2021, it also spurred unprecedented public assistance through pandemic relief measures. In 2019, 61,703 households in Leon County were below the ALICE Threshold; in 2021 this number changed to 62,391, (a 1% change).

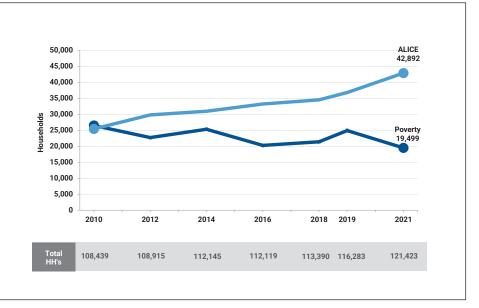
The Cost of Basics Outpaces Wages

The Household Survival Budget reflects the minimum cost to live and work in the modern economy and includes housing, child care, food, transportation, health care, a smartphone plan, and taxes. It does not include savings for emergencies or future goals like college or retirement. The Household Survival Budget is calculated at the county level and varies by household composition, as costs can vary greatly depending on location and household needs.

In 2021, household costs in Leon County were well above the Federal Poverty Level of \$12,880 for a single adult and \$26,500 for a family of four.

To see costs for different household compositions in Leon County, visit <u>UnitedForALICE.org/Household-Budgets/</u> <u>Florida</u>

Households by Income, Leon County, 2010-2021



Note: See an interactive version of this data at <u>UnitedForALICE.org/Florida</u> Sources: ALICE Threshold, 2010–2021; American Community Survey, 2010–2021

Household Survival Budget, Leon County, 2021

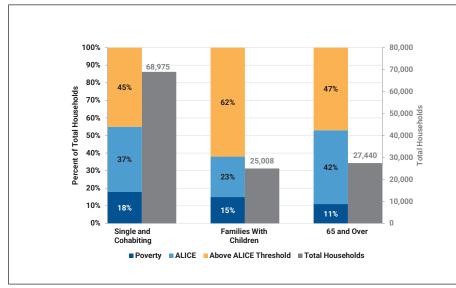
	SINGLE ADULT	2 ADULTS, 1 INFANT, 1 preschooler
Monthly Costs and Credits		
Housing – Rent	\$961	\$1,175
Housing – Utilities	\$154	\$292
Child Care	-	\$1,224
Food	\$470	\$1,280
Transportation	\$359	\$836
Health Care	\$224	\$854
Technology	\$75	\$110
Miscellaneous	\$224	\$577
Tax Payments	\$344	\$967
Tax Credits	\$0	-\$1,212
Monthly Total	\$2,811	\$6,103
ANNUAL TOTAL	\$33,732	\$73,236
Hourly Wage*	\$16.87	\$36.62

Groups with the largest number of households below the ALICE Threshold tend to also be the largest demographic groups. However, when looking at the percentage of each group that is below the ALICE Threshold, some groups are more likely to be ALICE than others.

By addressing the disparities in financial hardship by county demographics, community members can move toward more equitable solutions.

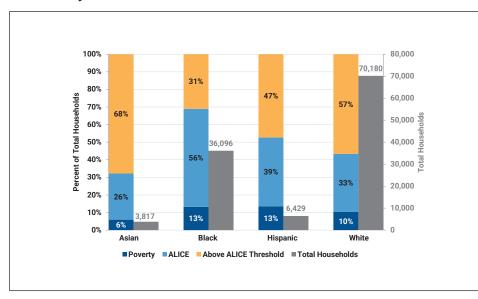
Visit UnitedForALICE.org/Florida to view more national, state, and county data.

Household Financial Status by Household Type, Leon County, 2021



Source: ALICE Threshold, 2021; American Community Survey, 2021

Household Financial Status by Race/Ethnicity, Leon County, 2021



Note: All racial categories are for one race alone. Race and ethnicity are overlapping categories; the Asian and Black groups may include Hispanic households. The White group includes only White, non-Hispanic households. The Hispanic group may include households of any race.

Source: ALICE Threshold, 2021; American Community Survey, 2021

Leon County, 2021

Town	Total Households	% ALICE & Poverty
East Leon CCD	14,539	33%
Northeast Leon CCD	20,902	28%
Northwest Leon CCD	10,451	43%
Southeast Leon CCD	6,602	40%
Southwest Leon CCD	4,394	59%
Tallahassee Central CCD	17,191	76%
Tallahassee East CCD	10,944	55%
Tallahassee Northeast CCD	7,557	51%
Tallahassee Northwest CCD	12,083	74%
Tallahassee South CCD	6,169	64%
Tallahassee Southwest CCD	6,845	79%

ALICE IN LEVY COUNTY

2021 Point-in-Time Data



Population: 42,392 • Number of Households: 17,248 (5% change from 2019)
Median Household Income: \$43,029 (state average: \$63,062)
Labor Force Participation Rate: 49.9% (state average: 59.1%)
ALICE Households: 34% (state average: 32%) • Households in Poverty: 18% (state average: 13%)

Financial Hardship Changes Over Time

ALICE is an acronym for Asset Limited, Income Constrained, Employed – households that earn more than the Federal Poverty Level, but less than the basic cost of living for the county (the ALICE Threshold). Households below the ALICE Threshold – ALICE households plus those in poverty – can't afford the essentials.

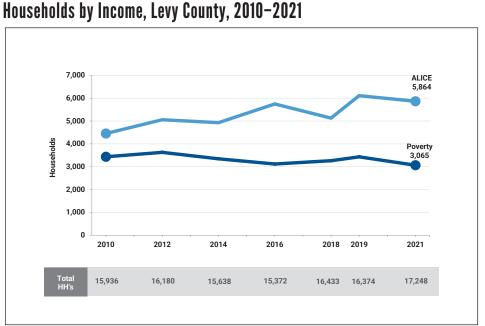
As circumstances change, households may find themselves below or above the ALICE Threshold at different times. While the COVID-19 pandemic brought employment shifts, health struggles, and school/business closures in 2021, it also spurred unprecedented public assistance through pandemic relief measures. In 2019, 9,542 households in Levy County were below the ALICE Threshold; in 2021 this number changed to 8,929, (a -6% change).

The Cost of Basics Outpaces Wages

The Household Survival Budget reflects the minimum cost to live and work in the modern economy and includes housing, child care, food, transportation, health care, a smartphone plan, and taxes. It does not include savings for emergencies or future goals like college or retirement. The Household Survival Budget is calculated at the county level and varies by household composition, as costs can vary greatly depending on location and household needs.

In 2021, household costs in Levy County were well above the Federal Poverty Level of \$12,880 for a single adult and \$26,500 for a family of four.

To see costs for different household compositions in Levy County, visit <u>UnitedForALICE.org/Household-Budgets/</u> <u>Florida</u>



Note: See an interactive version of this data at <u>UnitedForALICE.org/Florida</u>

Sources: ALICE Threshold, 2010–2021; American Community Survey, 2010–2021

Household Survival Budget, Levy County, 2021

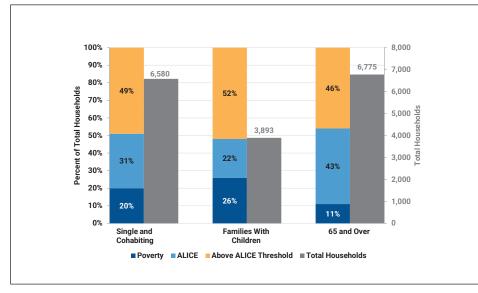
	SINGLE ADULT	2 ADULTS, 1 INFANT, 1 preschooler
Monthly Costs and Credits		
Housing – Rent	\$399	\$442
Housing – Utilities	\$154	\$292
Child Care	-	\$1,104
Food	\$408	\$1,113
Transportation	\$359	\$836
Health Care	\$224	\$854
Technology	\$75	\$110
Miscellaneous	\$162	\$475
Tax Payments	\$211	\$746
Tax Credits	\$0	-\$1,152
Monthly Total	\$1,992	\$4,820
ANNUAL TOTAL	\$23,904	\$57,840
Hourly Wage*	\$11.95	\$28.92

Groups with the largest number of households below the ALICE Threshold tend to also be the largest demographic groups. However, when looking at the percentage of each group that is below the ALICE Threshold, some groups are more likely to be ALICE than others.

By addressing the disparities in financial hardship by county demographics, community members can move toward more equitable solutions.

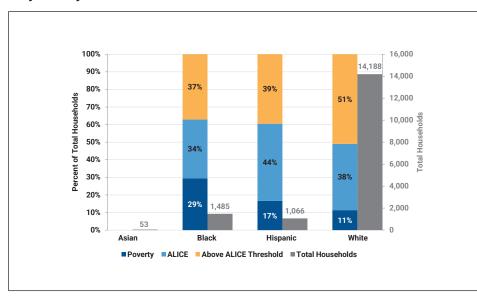
Visit UnitedForALICE.org/Florida to view more national, state, and county data.

Household Financial Status by Household Type, Levy County, 2021



Source: ALICE Threshold, 2021; American Community Survey, 2021

Household Financial Status by Race/Ethnicity, Levy County, 2021




Note: All racial categories are for one race alone. Race and ethnicity are overlapping categories; the Asian and Black groups may include Hispanic households. The White group includes only White, non-Hispanic households. The Hispanic group may include households of any race.

Source: ALICE Threshold, 2021; American Community Survey, 2021

Levy County, 2021

Town	Total Households	% ALICE & Poverty
Cedar Key-Yankeetown CCD	2,867	53%
Chiefland CCD	4,807	58%
Williston-Bronson CCD	9,574	48%

ALICE IN LIBERTY COUNTY



UNITED FOR

Population: 7,987 • Number of Households: 2,279 (-7% change from 2019)
Median Household Income: \$42,438 (state average: \$63,062)
Labor Force Participation Rate: 40.9% (state average: 59.1%)
ALICE Households: 44% (state average: 32%) • Households in Poverty: 20% (state average: 13%)

Financial Hardship Changes Over Time

ALICE is an acronym for Asset Limited, Income Constrained, Employed – households that earn more than the Federal Poverty Level, but less than the basic cost of living for the county (the ALICE Threshold). Households below the ALICE Threshold – ALICE households plus those in poverty – can't afford the essentials.

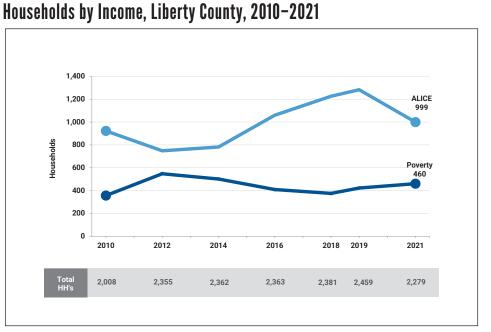
As circumstances change, households may find themselves below or above the ALICE Threshold at different times. While the COVID-19 pandemic brought employment shifts, health struggles, and school/business closures in 2021, it also spurred unprecedented public assistance through pandemic relief measures. In 2019, 1,705 households in Liberty County were below the ALICE Threshold; in 2021 this number changed to 1,459, (a -14% change).

The Cost of Basics Outpaces Wages

The Household Survival Budget reflects the minimum cost to live and work in the modern economy and includes housing, child care, food, transportation, health care, a smartphone plan, and taxes. It does not include savings for emergencies or future goals like college or retirement. The Household Survival Budget is calculated at the county level and varies by household composition, as costs can vary greatly depending on location and household needs.

In 2021, household costs in Liberty County were well above the Federal Poverty Level of \$12,880 for a single adult and \$26,500 for a family of four.

To see costs for different household compositions in Liberty County, visit <u>UnitedForALICE.org/Household-Budgets/</u> <u>Florida</u>



Note: See an interactive version of this data at <u>UnitedForALICE.org/Florida</u> Sources: ALICE Threshold. 2010–2021: American Community Survey. 2010–2021

Household Survival Budget, Liberty County, 2021

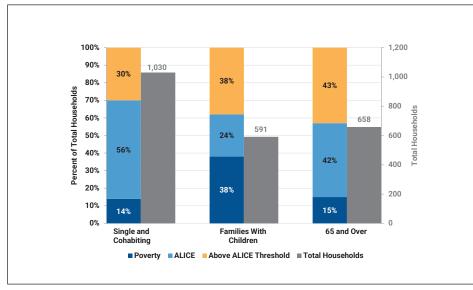
	SINGLE ADULT	2 ADULTS, 1 INFANT, 1 preschooler
Monthly Costs and Credits		
Housing – Rent	\$475	\$442
Housing – Utilities	\$154	\$292
Child Care	-	\$979
Food	\$391	\$1,067
Transportation	\$359	\$836
Health Care	\$224	\$854
Technology	\$75	\$110
Miscellaneous	\$168	\$458
Tax Payments	\$222	\$709
Tax Credits	\$0	-\$1,090
Monthly Total	\$2,068	\$4,657
ANNUAL TOTAL	\$24,816	\$55,884
Hourly Wage*	\$12.41	\$27.94

Groups with the largest number of households below the ALICE Threshold tend to also be the largest demographic groups. However, when looking at the percentage of each group that is below the ALICE Threshold, some groups are more likely to be ALICE than others.

By addressing the disparities in financial hardship by county demographics, community members can move toward more equitable solutions.

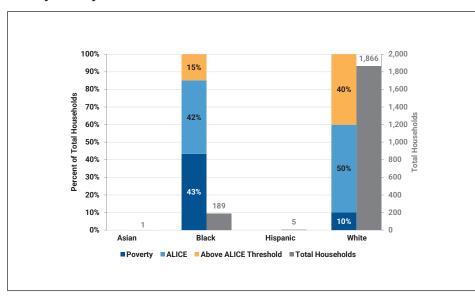
Visit UnitedForALICE.org/Florida to view more national, state, and county data.

Household Financial Status by Household Type, Liberty County, 2021



Source: ALICE Threshold, 2021; American Community Survey, 2021

Household Financial Status by Race/Ethnicity, Liberty County, 2021



Note: All racial categories are for one race alone. Race and ethnicity are overlapping categories; the Asian and Black groups may include Hispanic households. The White group includes only White, non-Hispanic households. The Hispanic group may include households of any race.

Source: ALICE Threshold, 2021; American Community Survey, 2021

Liberty County, 2021 Town Total % ALIC Households Pover

Town	lotal Households	% ALICE & Poverty
East Liberty CCD	720	57%
West Liberty CCD	1,559	67%

ALICE IN MADISON COUNTY



2021 Point-in-Time Data

Population: 18,051 • Number of Households: 6,441 (-5% change from 2019)
Median Household Income: \$39,503 (state average: \$63,062)
Labor Force Participation Rate: 42% (state average: 59.1%)
ALICE Households: 41% (state average: 32%) • Households in Poverty: 22% (state average: 13%)

Financial Hardship Changes Over Time

ALICE is an acronym for Asset Limited, Income Constrained, Employed – households that earn more than the Federal Poverty Level, but less than the basic cost of living for the county (the ALICE Threshold). Households below the ALICE Threshold – ALICE households plus those in poverty – can't afford the essentials.

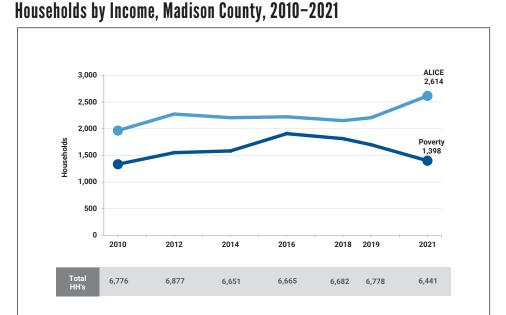
As circumstances change, households may find themselves below or above the ALICE Threshold at different times. While the COVID-19 pandemic brought employment shifts, health struggles, and school/business closures in 2021, it also spurred unprecedented public assistance through pandemic relief measures. In 2019, 3,904 households in Madison County were below the ALICE Threshold; in 2021 this number changed to 4,012, (a 3% change).

The Cost of Basics Outpaces Wages

The Household Survival Budget reflects the minimum cost to live and work in the modern economy and includes housing, child care, food, transportation, health care, a smartphone plan, and taxes. It does not include savings for emergencies or future goals like college or retirement. The Household Survival Budget is calculated at the county level and varies by household composition, as costs can vary greatly depending on location and household needs.

In 2021, household costs in Madison County were well above the Federal Poverty Level of \$12,880 for a single adult and \$26,500 for a family of four.

To see costs for different household compositions in Madison County, visit <u>UnitedForALICE.org/Household-Budgets/</u> <u>Florida</u>



Note: See an interactive version of this data at <u>UnitedForALICE.org/Florida</u> Sources: ALICE Threshold, 2010–2021; American Community Survey, 2010–2021

Household Survival Budget, Madison County, 2021

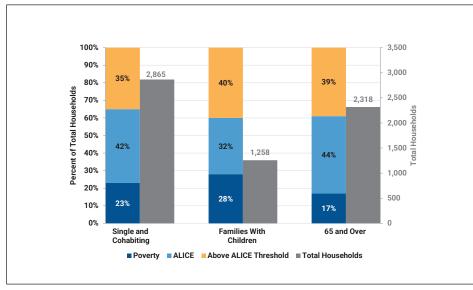
	SINGLE ADULT	2 ADULTS, 1 INFANT, 1 preschooler
Monthly Costs and Credits		
Housing – Rent	\$475	\$442
Housing – Utilities	\$154	\$292
Child Care	-	\$979
Food	\$414	\$1,128
Transportation	\$359	\$836
Health Care	\$224	\$854
Technology	\$75	\$110
Miscellaneous	\$170	\$464
Tax Payments	\$227	\$722
Tax Credits	\$0	-\$1,090
Monthly Total	\$2,098	\$4,737
ANNUAL TOTAL	\$25,176	\$56,844
Hourly Wage*	\$12.59	\$28.42

Groups with the largest number of households below the ALICE Threshold tend to also be the largest demographic groups. However, when looking at the percentage of each group that is below the ALICE Threshold, some groups are more likely to be ALICE than others.

By addressing the disparities in financial hardship by county demographics, community members can move toward more equitable solutions.

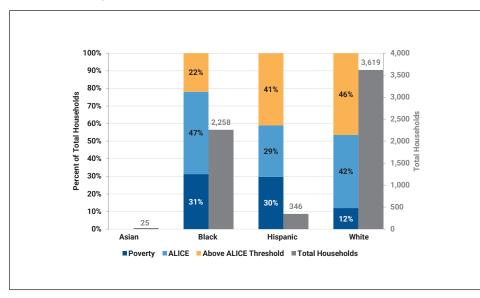
Visit UnitedForALICE.org/Florida to view more national, state, and county data.

Household Financial Status by Household Type, Madison County, 2021



Source: ALICE Threshold, 2021; American Community Survey, 2021

Household Financial Status by Race/Ethnicity, Madison County, 2021



Note: All racial categories are for one race alone. Race and ethnicity are overlapping categories; the Asian and Black groups may include Hispanic households. The White group includes only White, non-Hispanic households. The Hispanic group may include households of any race.

Source: ALICE Threshold, 2021; American Community Survey, 2021

Madison County, 2021

Town	Total Households	% ALICE & Poverty
Greenville CCD	1,058	63%
Madison CCD	5,383	62%

ALICE IN MANATEE COUNTY



2021 Point-in-Time Data

Population: 412,703 • Number of Households: 163,520 (13% change from 2019)
Median Household Income: \$68,172 (state average: \$63,062)
Labor Force Participation Rate: 55% (state average: 59.1%)
ALICE Households: 31% (state average: 32%) • Households in Poverty: 10% (state average: 13%)

Financial Hardship Changes Over Time

ALICE is an acronym for Asset Limited, Income Constrained, Employed – households that earn more than the Federal Poverty Level, but less than the basic cost of living for the county (the ALICE Threshold). Households below the ALICE Threshold – ALICE households plus those in poverty – can't afford the essentials.

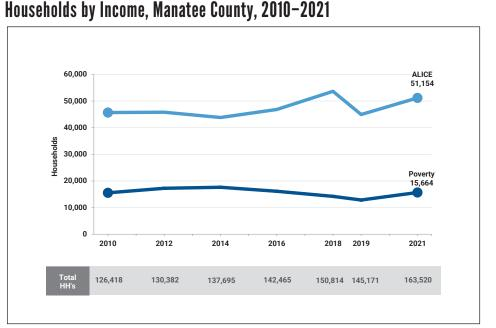
As circumstances change, households may find themselves below or above the ALICE Threshold at different times. While the COVID-19 pandemic brought employment shifts, health struggles, and school/business closures in 2021, it also spurred unprecedented public assistance through pandemic relief measures. In 2019, 57,768 households in Manatee County were below the ALICE Threshold; in 2021 this number changed to 66,818, (a 16% change).

The Cost of Basics Outpaces Wages

The Household Survival Budget reflects the minimum cost to live and work in the modern economy and includes housing, child care, food, transportation, health care, a smartphone plan, and taxes. It does not include savings for emergencies or future goals like college or retirement. The Household Survival Budget is calculated at the county level and varies by household composition, as costs can vary greatly depending on location and household needs.

In 2021, household costs in Manatee County were well above the Federal Poverty Level of \$12,880 for a single adult and \$26,500 for a family of four.

To see costs for different household compositions in Manatee County, visit <u>UnitedForALICE.org/Household-Budgets/</u> <u>Florida</u>



Note: See an interactive version of this data at <u>UnitedForALICE.org/Florida</u> Sources: ALICE Threshold, 2010–2021; American Community Survey, 2010–2021

Household Survival Budget, Manatee County, 2021

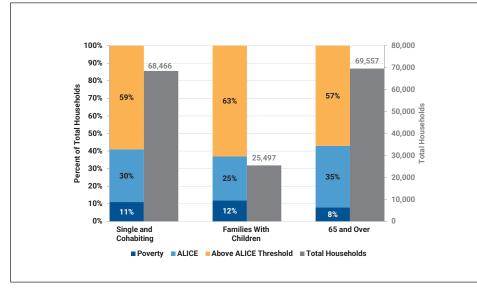
	SINGLE ADULT	2 ADULTS, 1 INFANT, 1 preschooler
Monthly Costs and Credits		
Housing – Rent	\$687	\$983
Housing – Utilities	\$154	\$292
Child Care	-	\$1,396
Food	\$470	\$1,280
Transportation	\$359	\$836
Health Care	\$224	\$854
Technology	\$75	\$110
Miscellaneous	\$197	\$575
Tax Payments	\$285	\$962
Tax Credits	\$0	-\$1,267
Monthly Total	\$2,451	\$6,021
ANNUAL TOTAL	\$29,412	\$72,252
Hourly Wage*	\$14.71	\$36.13

Groups with the largest number of households below the ALICE Threshold tend to also be the largest demographic groups. However, when looking at the percentage of each group that is below the ALICE Threshold, some groups are more likely to be ALICE than others.

By addressing the disparities in financial hardship by county demographics, community members can move toward more equitable solutions.

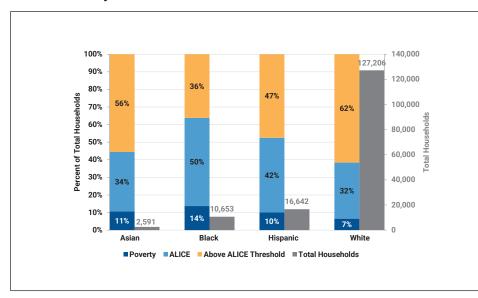
Visit UnitedForALICE.org/Florida to view more national, state, and county data.

Household Financial Status by Household Type, Manatee County, 2021



Source: ALICE Threshold, 2021; American Community Survey, 2021

Household Financial Status by Race/Ethnicity, Manatee County, 2021



Note: All racial categories are for one race alone. Race and ethnicity are overlapping categories; the Asian and Black groups may include Hispanic households. The White group includes only White, non-Hispanic households. The Hispanic group may include households of any race.

Source: ALICE Threshold, 2021; American Community Survey, 2021

Town	Total Households	% ALICE & Poverty
Bradenton CCD	105,621	48%
Myakka City CCD	25,251	25%
Palmetto CCD	13,280	51%
Parrish CCD	12,102	24%

ALICE IN MARION COUNTY



2021 Point-in-Time Data

Population: 385,915 • Number of Households: 157,348 (8% change from 2019)
Median Household Income: \$55,161 (state average: \$63,062)
Labor Force Participation Rate: 49.2% (state average: 59.1%)
ALICE Households: 30% (state average: 32%) • Households in Poverty: 13% (state average: 13%)

Financial Hardship Changes Over Time

ALICE is an acronym for Asset Limited, Income Constrained, Employed – households that earn more than the Federal Poverty Level, but less than the basic cost of living for the county (the ALICE Threshold). Households below the ALICE Threshold – ALICE households plus those in poverty – can't afford the essentials.

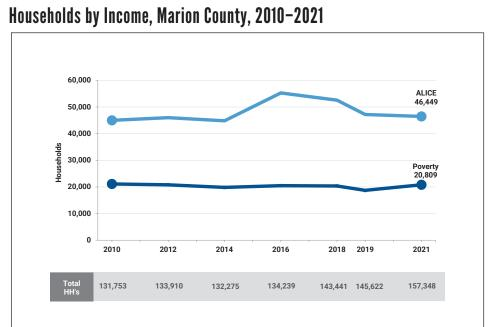
As circumstances change, households may find themselves below or above the ALICE Threshold at different times. While the COVID-19 pandemic brought employment shifts, health struggles, and school/business closures in 2021, it also spurred unprecedented public assistance through pandemic relief measures. In 2019, 65,920 households in Marion County were below the ALICE Threshold; in 2021 this number changed to 67,258, (a 2% change).

The Cost of Basics Outpaces Wages

The Household Survival Budget reflects the minimum cost to live and work in the modern economy and includes housing, child care, food, transportation, health care, a smartphone plan, and taxes. It does not include savings for emergencies or future goals like college or retirement. The Household Survival Budget is calculated at the county level and varies by household composition, as costs can vary greatly depending on location and household needs.

In 2021, household costs in Marion County were well above the Federal Poverty Level of \$12,880 for a single adult and \$26,500 for a family of four.

To see costs for different household compositions in Marion County, visit <u>UnitedForALICE.org/Household-Budgets/</u> <u>Florida</u>



Note: See an interactive version of this data at <u>UnitedForALICE.org/Florida</u> Sources: ALICE Threshold, 2010–2021; American Community Survey, 2010–2021

Household Survival Budget, Marion County, 2021

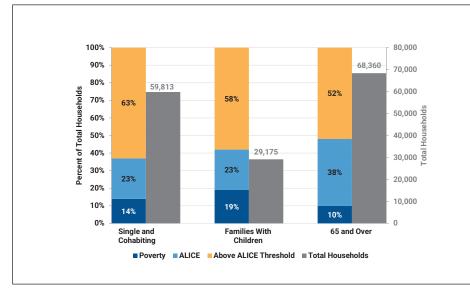
	SINGLE ADULT	2 ADULTS, 1 INFANT, 1 preschooler
Monthly Costs and Credits		
Housing – Rent	\$538	\$647
Housing – Utilities	\$154	\$292
Child Care	-	\$1,250
Food	\$428	\$1,166
Transportation	\$359	\$836
Health Care	\$224	\$854
Technology	\$75	\$110
Miscellaneous	\$178	\$516
Tax Payments	\$244	\$833
Tax Credits	\$0	-\$1,225
Monthly Total	\$2,200	\$5,279
ANNUAL TOTAL	\$26,400	\$63,348
Hourly Wage*	\$13.20	\$31.67

Groups with the largest number of households below the ALICE Threshold tend to also be the largest demographic groups. However, when looking at the percentage of each group that is below the ALICE Threshold, some groups are more likely to be ALICE than others.

By addressing the disparities in financial hardship by county demographics, community members can move toward more equitable solutions.

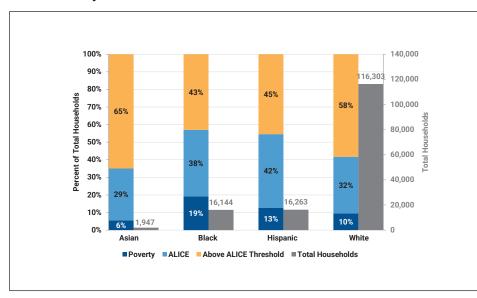
Visit UnitedForALICE.org/Florida to view more national, state, and county data.

Household Financial Status by Household Type, Marion County, 2021



Source: ALICE Threshold, 2021; American Community Survey, 2021

Household Financial Status by Race/Ethnicity, Marion County, 2021




Note: All racial categories are for one race alone. Race and ethnicity are overlapping categories; the Asian and Black groups may include Hispanic households. The White group includes only White, non-Hispanic households. The Hispanic group may include households of any race.

Source: ALICE Threshold, 2021; American Community Survey, 2021

Marion County, 2021

Town	Total Households	% ALICE & Poverty
Belleview CCD	51,507	42%
Dunnellon CCD	6,296	54%
East Marion CCD	8,057	59%
Fellowship CCD	14,457	48%
Fort McCoy-Anthony CCD	5,214	54%
Ocala CCD	60,185	48%
Reddick-McIntosh CCD	5,164	50%

ALICE IN MARTIN COUNTY





Population: 159,942 • Number of Households: 69,719 (7% change from 2019)
Median Household Income: \$64,625 (state average: \$63,062)
Labor Force Participation Rate: 51.5% (state average: 59.1%)
ALICE Households: 32% (state average: 32%) • Households in Poverty: 12% (state average: 13%)

Financial Hardship Changes Over Time

ALICE is an acronym for Asset Limited, Income Constrained, Employed – households that earn more than the Federal Poverty Level, but less than the basic cost of living for the county (the ALICE Threshold). Households below the ALICE Threshold – ALICE households plus those in poverty – can't afford the essentials.

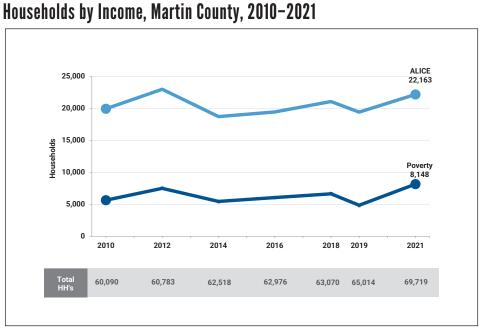
As circumstances change, households may find themselves below or above the ALICE Threshold at different times. While the COVID-19 pandemic brought employment shifts, health struggles, and school/business closures in 2021, it also spurred unprecedented public assistance through pandemic relief measures. In 2019, 24,254 households in Martin County were below the ALICE Threshold; in 2021 this number changed to 30,311, (a 25% change).

The Cost of Basics Outpaces Wages

The Household Survival Budget reflects the minimum cost to live and work in the modern economy and includes housing, child care, food, transportation, health care, a smartphone plan, and taxes. It does not include savings for emergencies or future goals like college or retirement. The Household Survival Budget is calculated at the county level and varies by household composition, as costs can vary greatly depending on location and household needs.

In 2021, household costs in Martin County were well above the Federal Poverty Level of \$12,880 for a single adult and \$26,500 for a family of four.

To see costs for different household compositions in Martin County, visit <u>UnitedForALICE.org/Household-Budgets/</u> <u>Florida</u>



Note: See an interactive version of this data at <u>UnitedForALICE.org/Florida</u> Sources: ALICE Threshold. 2010–2021: American Community Survey. 2010–2021

Household Survival Budget, Martin County, 2021

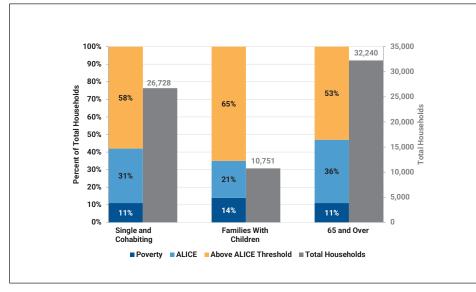
	SINGLE ADULT	2 ADULTS, 1 INFANT, 1 preschooler
Monthly Costs and Credits		
Housing – Rent	\$772	\$919
Housing – Utilities	\$154	\$292
Child Care	-	\$1,542
Food	\$517	\$1,410
Transportation	\$359	\$836
Health Care	\$224	\$854
Technology	\$75	\$110
Miscellaneous	\$210	\$596
Tax Payments	\$314	\$1,008
Tax Credits	\$0	-\$1,267
Monthly Total	\$2,625	\$6,300
ANNUAL TOTAL	\$31,500	\$75,600
Hourly Wage*	\$15.75	\$37.80

Groups with the largest number of households below the ALICE Threshold tend to also be the largest demographic groups. However, when looking at the percentage of each group that is below the ALICE Threshold, some groups are more likely to be ALICE than others.

By addressing the disparities in financial hardship by county demographics, community members can move toward more equitable solutions.

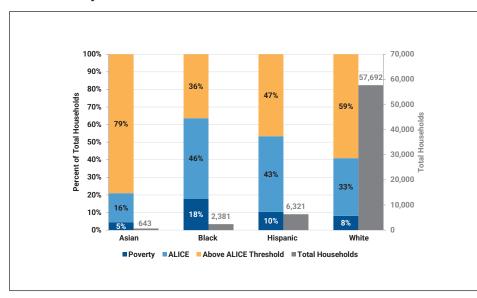
Visit UnitedForALICE.org/Florida to view more national, state, and county data.

Household Financial Status by Household Type, Martin County, 2021



Source: ALICE Threshold, 2021; American Community Survey, 2021

Household Financial Status by Race/Ethnicity, Martin County, 2021



Note: All racial categories are for one race alone. Race and ethnicity are overlapping categories; the Asian and Black groups may include Hispanic households. The White group includes only White, non-Hispanic households. The Hispanic group may include households of any race.

Source: ALICE Threshold, 2021; American Community Survey, 2021

Martin County, 2021

Town	Total Households	% ALICE & Poverty
Indiantown CCD	6,565	41%
Port Salerno-Hobe Sound CCD	27,996	41%
Stuart CCD	31,547	40%

ALICE IN MIAMI-DADE COUNTY



2021 Point-in-Time Data

Population: 2,662,777 • Number of Households: 963,477 (6% change from 2019)
Median Household Income: \$59,044 (state average: \$63,062)
Labor Force Participation Rate: 63.2% (state average: 59.1%)
ALICE Households: 34% (state average: 32%) • Households in Poverty: 17% (state average: 13%)

Financial Hardship Changes Over Time

ALICE is an acronym for Asset Limited, Income Constrained, Employed – households that earn more than the Federal Poverty Level, but less than the basic cost of living for the county (the ALICE Threshold). Households below the ALICE Threshold – ALICE households plus those in poverty – can't afford the essentials.

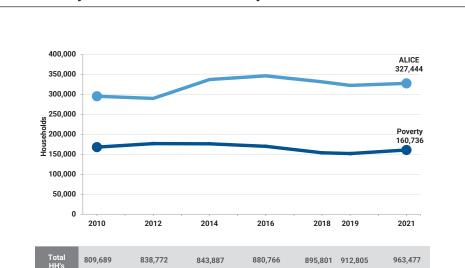
As circumstances change, households may find themselves below or above the ALICE Threshold at different times. While the COVID-19 pandemic brought employment shifts, health struggles, and school/business closures in 2021, it also spurred unprecedented public assistance through pandemic relief measures. In 2019, 474,194 households in Miami-Dade County were below the ALICE Threshold; in 2021 this number changed to 488,180, (a 3% change).

The Cost of Basics Outpaces Wages

The Household Survival Budget reflects the minimum cost to live and work in the modern economy and includes housing, child care, food, transportation, health care, a smartphone plan, and taxes. It does not include savings for emergencies or future goals like college or retirement. The Household Survival Budget is calculated at the county level and varies by household composition, as costs can vary greatly depending on location and household needs.

In 2021, household costs in Miami-Dade County were well above the Federal Poverty Level of \$12,880 for a single adult and \$26,500 for a family of four.

To see costs for different household compositions in Miami-Dade County, visit <u>UnitedForALICE.org/Household-Budgets/</u> <u>Florida</u>



Households by Income, Miami-Dade County, 2010-2021

Note: See an interactive version of this data at <u>UnitedForALICE.org/Florida</u>

Sources: ALICE Threshold, 2010–2021; American Community Survey, 2010–2021

Household Survival Budget, Miami-Dade County, 2021

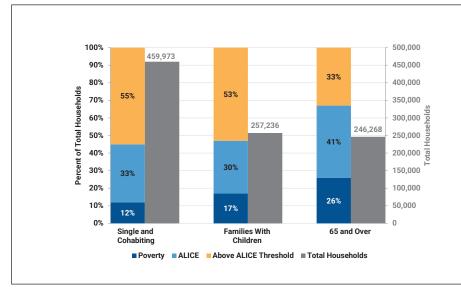
	SINGLE ADULT	2 ADULTS, 1 INFANT, 1 preschooler
Monthly Costs and Credits		
Housing – Rent	\$903	\$1,259
Housing – Utilities	\$154	\$292
Child Care	-	\$1,312
Food	\$489	\$1,334
Transportation	\$359	\$836
Health Care	\$224	\$854
Technology	\$75	\$110
Miscellaneous	\$220	\$600
Tax Payments	\$336	\$1,015
Tax Credits	\$0	-\$1,256
Monthly Total	\$2,760	\$6,356
ANNUAL TOTAL	\$33,120	\$76,272
Hourly Wage*	\$16.56	\$38.14

Groups with the largest number of households below the ALICE Threshold tend to also be the largest demographic groups. However, when looking at the percentage of each group that is below the ALICE Threshold, some groups are more likely to be ALICE than others.

By addressing the disparities in financial hardship by county demographics, community members can move toward more equitable solutions.

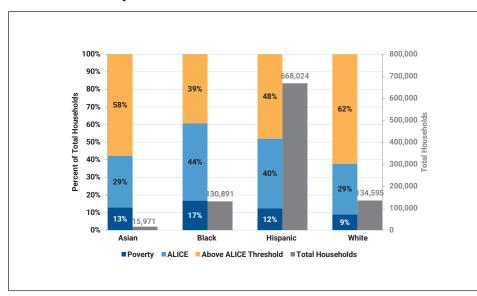
Visit UnitedForALICE.org/Florida to view more national, state, and county data.

Household Financial Status by Household Type, Miami-Dade County, 2021



Source: ALICE Threshold, 2021; American Community Survey, 2021

Household Financial Status by Race/Ethnicity, Miami-Dade County, 2021




Note: All racial categories are for one race alone. Race and ethnicity are overlapping categories; the Asian and Black groups may include Hispanic households. The White group includes only White, non-Hispanic households. The Hispanic group may include households of any race.

Source: ALICE Threshold, 2021; American Community Survey, 2021

Miami-Dade County, 2021

Town	Total Households	% ALICE & Poverty
Everglades CCD	1,837	18%
Hialeah CCD	117,660	56%
Homestead CCD	36,827	58%
Kendale Lakes-Tamiami CCD	121,216	41%
Kendall-Palmetto Bay CCD	55,337	35%
Key Biscayne CCD	4,601	21%
Miami CCD	371,376	57%
Miami Beach CCD	61,727	50%
Miami Gardens CCD	32,003	56%
North Westside CCD	52,739	49%
Princeton-Goulds CCD	53,685	50%
South Westside CCD	27,343	44%

ALICE IN MONROE COUNTY





Population: 82,170 • Number of Households: 36,078 (10% change from 2019)
Median Household Income: \$68,563 (state average: \$63,062)
Labor Force Participation Rate: 63.4% (state average: 59.1%)
ALICE Households: 33% (state average: 32%) • Households in Poverty: 10% (state average: 13%)

Financial Hardship Changes Over Time

ALICE is an acronym for Asset Limited, Income Constrained, Employed – households that earn more than the Federal Poverty Level, but less than the basic cost of living for the county (the ALICE Threshold). Households below the ALICE Threshold – ALICE households plus those in poverty – can't afford the essentials.

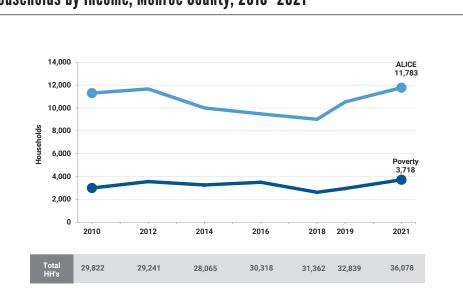
As circumstances change, households may find themselves below or above the ALICE Threshold at different times. While the COVID-19 pandemic brought employment shifts, health struggles, and school/business closures in 2021, it also spurred unprecedented public assistance through pandemic relief measures. In 2019, 13,490 households in Monroe County were below the ALICE Threshold; in 2021 this number changed to 15,501, (a 15% change).

The Cost of Basics Outpaces Wages

The Household Survival Budget reflects the minimum cost to live and work in the modern economy and includes housing, child care, food, transportation, health care, a smartphone plan, and taxes. It does not include savings for emergencies or future goals like college or retirement. The Household Survival Budget is calculated at the county level and varies by household composition, as costs can vary greatly depending on location and household needs.

In 2021, household costs in Monroe County were well above the Federal Poverty Level of \$12,880 for a single adult and \$26,500 for a family of four.

To see costs for different household compositions in Monroe County, visit <u>UnitedForALICE.org/Household-Budgets/</u> <u>Florida</u>



Households by Income, Monroe County, 2010-2021

Note: See an interactive version of this data at <u>UnitedForALICE.org/Florida</u> Sources: ALICE Threshold, 2010–2021; American Community Survey, 2010–2021

Household Survival Budget, Monroe County, 2021

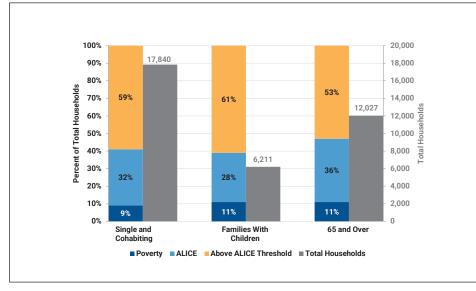
	SINGLE ADULT	2 ADULTS, 1 INFANT, 1 preschooler
Monthly Costs and Credits		
Housing – Rent	\$1,147	\$1,452
Housing – Utilities	\$154	\$292
Child Care	-	\$1,250
Food	\$601	\$1,638
Transportation	\$359	\$836
Health Care	\$224	\$854
Technology	\$75	\$110
Miscellaneous	\$256	\$643
Tax Payments	\$413	\$1,110
Tax Credits	\$0	-\$1,225
Monthly Total	\$3,229	\$6,960
ANNUAL TOTAL	\$38,748	\$83,520
Hourly Wage*	\$19.37	\$41.76

Groups with the largest number of households below the ALICE Threshold tend to also be the largest demographic groups. However, when looking at the percentage of each group that is below the ALICE Threshold, some groups are more likely to be ALICE than others.

By addressing the disparities in financial hardship by county demographics, community members can move toward more equitable solutions.

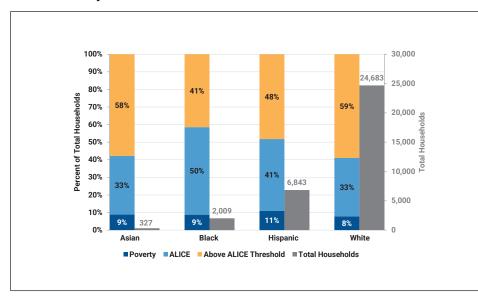
Visit UnitedForALICE.org/Florida to view more national, state, and county data.

Household Financial Status by Household Type, Monroe County, 2021



Source: ALICE Threshold, 2021; American Community Survey, 2021

Household Financial Status by Race/Ethnicity, Monroe County, 2021



Note: All racial categories are for one race alone. Race and ethnicity are overlapping categories; the Asian and Black groups may include Hispanic households. The White group includes only White, non-Hispanic households. The Hispanic group may include households of any race.

Source: ALICE Threshold, 2021; American Community Survey, 2021

	поляснония	roverty
Key West CCD	14,316	41%
Lower Keys CCD	5,096	35%
Middle Keys CCD	4,888	45%
Upper Keys CCD	9,329	44%

Total

% ALICE &

Monroe County, 2021

Town

ALICE IN NASSAU COUNTY

2021 Point-in-Time Data



Population: 94,189 • Number of Households: 34,691 (-1% change from 2019)
Median Household Income: \$75,981 (state average: \$63,062)
Labor Force Participation Rate: 57.4% (state average: 59.1%)
ALICE Households: 25% (state average: 32%) • Households in Poverty: 10% (state average: 13%)

Financial Hardship Changes Over Time

ALICE is an acronym for Asset Limited, Income Constrained, Employed – households that earn more than the Federal Poverty Level, but less than the basic cost of living for the county (the ALICE Threshold). Households below the ALICE Threshold – ALICE households plus those in poverty – can't afford the essentials.

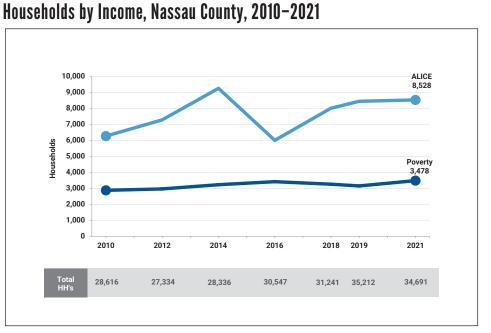
As circumstances change, households may find themselves below or above the ALICE Threshold at different times. While the COVID-19 pandemic brought employment shifts, health struggles, and school/business closures in 2021, it also spurred unprecedented public assistance through pandemic relief measures. In 2019, 11,587 households in Nassau County were below the ALICE Threshold; in 2021 this number changed to 12,006, (a 4% change).

The Cost of Basics Outpaces Wages

The Household Survival Budget reflects the minimum cost to live and work in the modern economy and includes housing, child care, food, transportation, health care, a smartphone plan, and taxes. It does not include savings for emergencies or future goals like college or retirement. The Household Survival Budget is calculated at the county level and varies by household composition, as costs can vary greatly depending on location and household needs.

In 2021, household costs in Nassau County were well above the Federal Poverty Level of \$12,880 for a single adult and \$26,500 for a family of four.

To see costs for different household compositions in Nassau County, visit <u>UnitedForALICE.org/Household-Budgets/</u> <u>Florida</u>



Note: See an interactive version of this data at <u>UnitedForALICE.org/Florida</u> Sources: ALICE Threshold, 2010–2021; American Community Survey, 2010–2021

Household Survival Budget, Nassau County, 2021

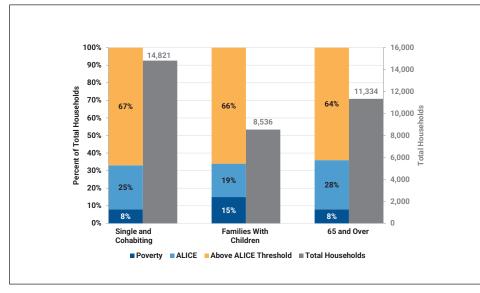
	SINGLE ADULT	2 ADULTS, 1 INFANT, 1 preschooler
Monthly Costs and Credits		
Housing – Rent	\$592	\$821
Housing – Utilities	\$154	\$292
Child Care	-	\$1,354
Food	\$495	\$1,349
Transportation	\$359	\$836
Health Care	\$224	\$854
Technology	\$75	\$110
Miscellaneous	\$190	\$562
Tax Payments	\$270	\$933
Tax Credits	\$0	-\$1,267
Monthly Total	\$2,359	\$5,844
ANNUAL TOTAL	\$28,308	\$70,128
Hourly Wage*	\$14.15	\$35.06

Groups with the largest number of households below the ALICE Threshold tend to also be the largest demographic groups. However, when looking at the percentage of each group that is below the ALICE Threshold, some groups are more likely to be ALICE than others.

By addressing the disparities in financial hardship by county demographics, community members can move toward more equitable solutions.

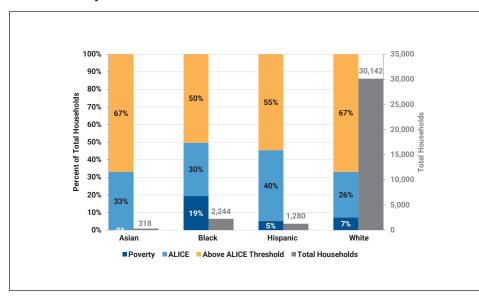
Visit UnitedForALICE.org/Florida to view more national, state, and county data.

Household Financial Status by Household Type, Nassau County, 2021



Source: ALICE Threshold, 2021; American Community Survey, 2021

Household Financial Status by Race/Ethnicity, Nassau County, 2021



Note: All racial categories are for one race alone. Race and ethnicity are overlapping categories; the Asian and Black groups may include Hispanic households. The White group includes only White, non-Hispanic households. The Hispanic group may include households of any race.

Source: ALICE Threshold, 2021; American Community Survey, 2021

 Nassau Courty, 2021

 Town
 Total Households
 X ALICE & Poverty

 Callahan-Hilliard CCD
 10,370
 41%

 Fernandina Beach CCD
 10,860
 29%

 Yulee CCD
 13,461
 34%

ALICE IN OKALOOSA COUNTY



2021 Point-in-Time Data

Population: 213,255 • Number of Households: 84,497 (11% change from 2019)
Median Household Income: \$69,823 (state average: \$63,062)
Labor Force Participation Rate: 63.1% (state average: 59.1%)
ALICE Households: 32% (state average: 32%) • Households in Poverty: 9% (state average: 13%)

Financial Hardship Changes Over Time

ALICE is an acronym for Asset Limited, Income Constrained, Employed – households that earn more than the Federal Poverty Level, but less than the basic cost of living for the county (the ALICE Threshold). Households below the ALICE Threshold – ALICE households plus those in poverty – can't afford the essentials.

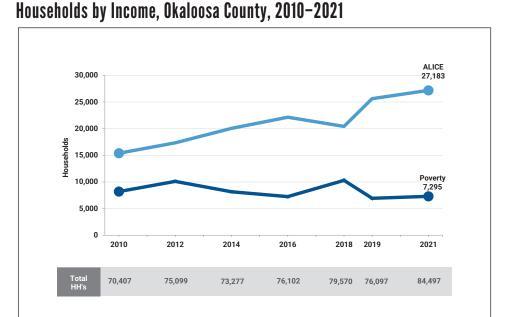
As circumstances change, households may find themselves below or above the ALICE Threshold at different times. While the COVID-19 pandemic brought employment shifts, health struggles, and school/business closures in 2021, it also spurred unprecedented public assistance through pandemic relief measures. In 2019, 32,551 households in Okaloosa County were below the ALICE Threshold; in 2021 this number changed to 34,478, (a 6% change).

The Cost of Basics Outpaces Wages

The Household Survival Budget reflects the minimum cost to live and work in the modern economy and includes housing, child care, food, transportation, health care, a smartphone plan, and taxes. It does not include savings for emergencies or future goals like college or retirement. The Household Survival Budget is calculated at the county level and varies by household composition, as costs can vary greatly depending on location and household needs.

In 2021, household costs in Okaloosa County were well above the Federal Poverty Level of \$12,880 for a single adult and \$26,500 for a family of four.

To see costs for different household compositions in Okaloosa County, visit <u>UnitedForALICE.org/Household-Budgets/</u> <u>Florida</u>



Note: See an interactive version of this data at <u>UnitedForALICE.org/Florida</u> Sources: ALICE Threshold, 2010–2021; American Community Survey, 2010–2021

Household Survival Budget, Okaloosa County, 2021

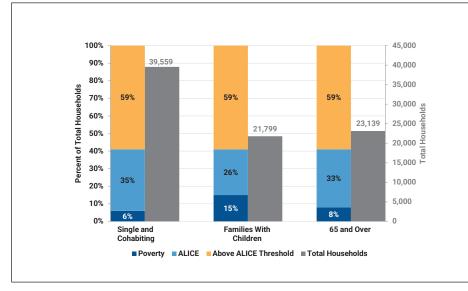
	SINGLE ADULT	2 ADULTS, 1 INFANT, 1 preschooler
Monthly Costs and Credits		
Housing – Rent	\$823	\$876
Housing – Utilities	\$154	\$292
Child Care	-	\$1,354
Food	\$461	\$1,257
Transportation	\$359	\$836
Health Care	\$224	\$854
Technology	\$75	\$110
Miscellaneous	\$210	\$558
Tax Payments	\$312	\$925
Tax Credits	\$0	-\$1,267
Monthly Total	\$2,618	\$5,795
ANNUAL TOTAL	\$31,416	\$69,540
Hourly Wage*	\$15.71	\$34.77

Groups with the largest number of households below the ALICE Threshold tend to also be the largest demographic groups. However, when looking at the percentage of each group that is below the ALICE Threshold, some groups are more likely to be ALICE than others.

By addressing the disparities in financial hardship by county demographics, community members can move toward more equitable solutions.

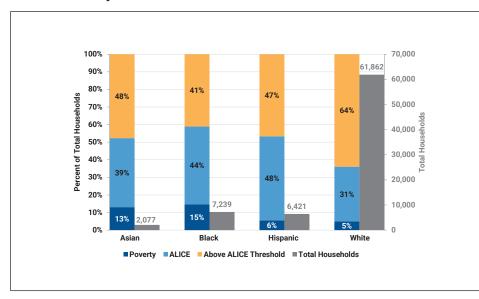
Visit UnitedForALICE.org/Florida to view more national, state, and county data.

Household Financial Status by Household Type, Okaloosa County, 2021



Source: ALICE Threshold, 2021; American Community Survey, 2021

Household Financial Status by Race/Ethnicity, Okaloosa County, 2021



Note: All racial categories are for one race alone. Race and ethnicity are overlapping categories; the Asian and Black groups may include Hispanic households. The White group includes only White, non-Hispanic households. The Hispanic group may include households of any race.

Source: ALICE Threshold, 2021; American Community Survey, 2021

Okaloosa County, 2021

Town	Total Households	% ALICE & Poverty
Baker CCD	3,503	45%
Crestview CCD	19,427	44%
Eglin AFB CCD	1,488	60%
Fort Walton Beach CCD	42,466	45%
Laurel Hill CCD	759	48%
Niceville-Valparaiso CCD	14,142	29%

ALICE IN OKEECHOBEE COUNTY



2021 Point-in-Time Data

Population: 39,716 • Number of Households: 14,794 (6% change from 2019)
Median Household Income: \$47,020 (state average: \$63,062)
Labor Force Participation Rate: 48.4% (state average: 59.1%)
ALICE Households: 33% (state average: 32%) • Households in Poverty: 17% (state average: 13%)

Financial Hardship Changes Over Time

ALICE is an acronym for Asset Limited, Income Constrained, Employed – households that earn more than the Federal Poverty Level, but less than the basic cost of living for the county (the ALICE Threshold). Households below the ALICE Threshold – ALICE households plus those in poverty – can't afford the essentials.

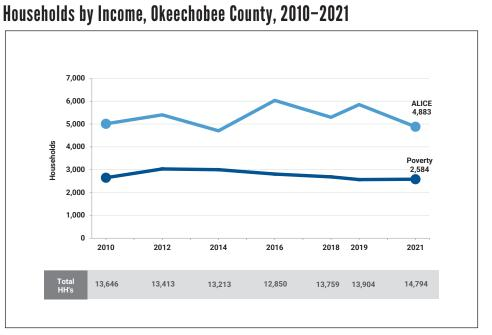
As circumstances change, households may find themselves below or above the ALICE Threshold at different times. While the COVID-19 pandemic brought employment shifts, health struggles, and school/business closures in 2021, it also spurred unprecedented public assistance through pandemic relief measures. In 2019, 8,419 households in Okeechobee County were below the ALICE Threshold; in 2021 this number changed to 7,467, (a -11% change).

The Cost of Basics Outpaces Wages

The Household Survival Budget reflects the minimum cost to live and work in the modern economy and includes housing, child care, food, transportation, health care, a smartphone plan, and taxes. It does not include savings for emergencies or future goals like college or retirement. The Household Survival Budget is calculated at the county level and varies by household composition, as costs can vary greatly depending on location and household needs.

In 2021, household costs in Okeechobee County were well above the Federal Poverty Level of \$12,880 for a single adult and \$26,500 for a family of four.

To see costs for different household compositions in Okeechobee County, visit <u>UnitedForALICE.org/Household-Budgets/</u> <u>Florida</u>



Note: See an interactive version of this data at <u>UnitedForALICE.org/Florida</u> Sources: ALICE Threshold, 2010–2021; American Community Survey, 2010–2021

Household Survival Budget, Okeechobee County, 2021

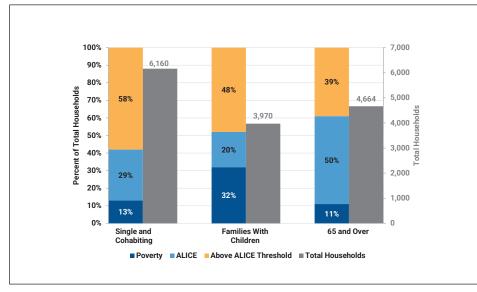
	SINGLE ADULT	2 ADULTS, 1 INFANT, 1 preschooler
Monthly Costs and Credits		
Housing – Rent	\$491	\$544
Housing – Utilities	\$154	\$292
Child Care	-	\$1,542
Food	\$400	\$1,090
Transportation	\$359	\$836
Health Care	\$224	\$854
Technology	\$75	\$110
Miscellaneous	\$170	\$527
Tax Payments	\$228	\$858
Tax Credits	\$0	-\$1,267
Monthly Total	\$2,101	\$5,386
ANNUAL TOTAL	\$25,212	\$64,632
Hourly Wage*	\$12.61	\$32.32

Groups with the largest number of households below the ALICE Threshold tend to also be the largest demographic groups. However, when looking at the percentage of each group that is below the ALICE Threshold, some groups are more likely to be ALICE than others.

By addressing the disparities in financial hardship by county demographics, community members can move toward more equitable solutions.

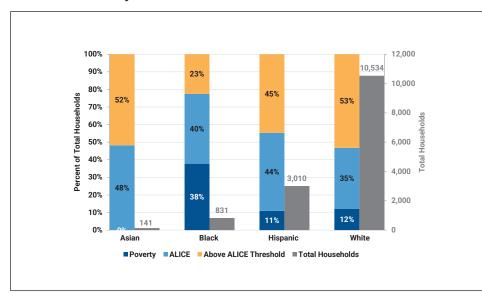
Visit UnitedForALICE.org/Florida to view more national, state, and county data.

Household Financial Status by Household Type, Okeechobee County, 2021



Source: ALICE Threshold, 2021; American Community Survey, 2021

Household Financial Status by Race/Ethnicity, Okeechobee County, 2021



Note: All racial categories are for one race alone. Race and ethnicity are overlapping categories; the Asian and Black groups may include Hispanic households. The White group includes only White, non-Hispanic households. The Hispanic group may include households of any race.

Source: ALICE Threshold, 2021; American Community Survey, 2021

Town	Total Households	% ALICE & Poverty
North Okeechobee CCD	2,686	43%
Okeechobee CCD	12,108	52%


Note: Municipal-level data on this page is 5-year

averages for Census County Subdivisions. Totals will

not match county-level numbers because data is not

available for the smallest County Subdivisions, and county-level data is often 1-year estimates.

ALICE IN ORANGE COUNTY





Population: 1,422,746 • Number of Households: 512,496 (12% change from 2019)
Median Household Income: \$64,833 (state average: \$63,062)
Labor Force Participation Rate: 65.7% (state average: 59.1%)
ALICE Households: 32% (state average: 32%) • Households in Poverty: 15% (state average: 13%)

Financial Hardship Changes Over Time

ALICE is an acronym for Asset Limited, Income Constrained, Employed – households that earn more than the Federal Poverty Level, but less than the basic cost of living for the county (the ALICE Threshold). Households below the ALICE Threshold – ALICE households plus those in poverty – can't afford the essentials.

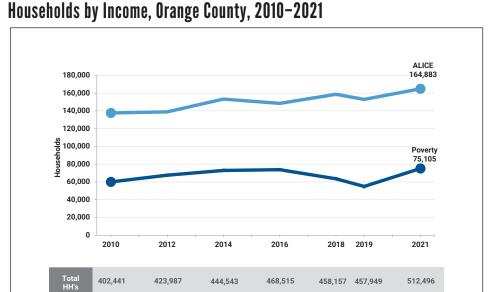
As circumstances change, households may find themselves below or above the ALICE Threshold at different times. While the COVID-19 pandemic brought employment shifts, health struggles, and school/business closures in 2021, it also spurred unprecedented public assistance through pandemic relief measures. In 2019, 207,880 households in Orange County were below the ALICE Threshold; in 2021 this number changed to 239,988, (a 15% change).

The Cost of Basics Outpaces Wages

The Household Survival Budget reflects the minimum cost to live and work in the modern economy and includes housing, child care, food, transportation, health care, a smartphone plan, and taxes. It does not include savings for emergencies or future goals like college or retirement. The Household Survival Budget is calculated at the county level and varies by household composition, as costs can vary greatly depending on location and household needs.

In 2021, household costs in Orange County were well above the Federal Poverty Level of \$12,880 for a single adult and \$26,500 for a family of four.

To see costs for different household compositions in Orange County, visit <u>UnitedForALICE.org/Household-Budgets/</u> <u>Florida</u>



Note: See an interactive version of this data at <u>UnitedForALICE.org/Florida</u> Sources: ALICE Threshold, 2010–2021; American Community Survey, 2010–2021

Household Survival Budget, Orange County, 2021

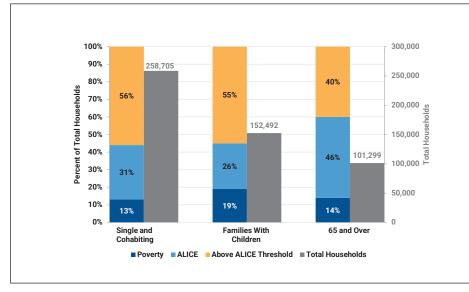
	SINGLE ADULT	2 ADULTS, 1 INFANT, 1 preschooler
Monthly Costs and Credits		
Housing – Rent	\$1,014	\$1,171
Housing – Utilities	\$154	\$292
Child Care	-	\$1,459
Food	\$450	\$1,227
Transportation	\$359	\$836
Health Care	\$224	\$854
Technology	\$75	\$110
Miscellaneous	\$228	\$595
Tax Payments	\$351	\$1,005
Tax Credits	\$0	-\$1,267
Monthly Total	\$2,855	\$6,282
ANNUAL TOTAL	\$34,260	\$75,384
Hourly Wage*	\$17.13	\$37.69

Groups with the largest number of households below the ALICE Threshold tend to also be the largest demographic groups. However, when looking at the percentage of each group that is below the ALICE Threshold, some groups are more likely to be ALICE than others.

By addressing the disparities in financial hardship by county demographics, community members can move toward more equitable solutions.

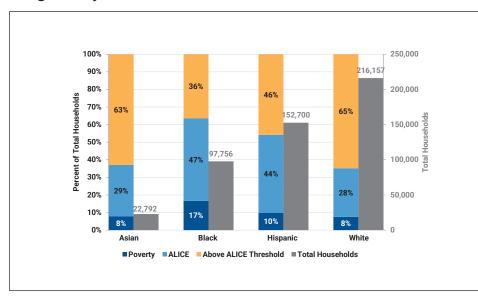
Visit UnitedForALICE.org/Florida to view more national, state, and county data.

Household Financial Status by Household Type, Orange County, 2021



Source: ALICE Threshold, 2021; American Community Survey, 2021

Household Financial Status by Race/Ethnicity, Orange County, 2021



Note: All racial categories are for one race alone. Race and ethnicity are overlapping categories; the Asian and Black groups may include Hispanic households. The White group includes only White, non-Hispanic households. The Hispanic group may include households of any race.

Source: ALICE Threshold, 2021; American Community Survey, 2021

Orange County, 2021

Town	Total Households	% ALICE & Poverty
Apopka CCD	35,897	43%
East Orange CCD	16,539	29%
Orlando CCD	233,151	53%
Southwest Orange CCD	77,139	33%
Union Park CCD	77,823	43%
Winter Garden-Ocoee CCD	34,743	48%

ALICE IN OSCEOLA COUNTY



133,330

2021 Point-in-Time Data

Population: 403,282 • Number of Households: 133,330 (20% change from 2019)
Median Household Income: \$60,585 (state average: \$63,062)
Labor Force Participation Rate: 65.2% (state average: 59.1%)
ALICE Households: 37% (state average: 32%) • Households in Poverty: 13% (state average: 13%)

Financial Hardship Changes Over Time

ALICE is an acronym for Asset Limited, Income Constrained, Employed – households that earn more than the Federal Poverty Level, but less than the basic cost of living for the county (the ALICE Threshold). Households below the ALICE Threshold – ALICE households plus those in poverty – can't afford the essentials.

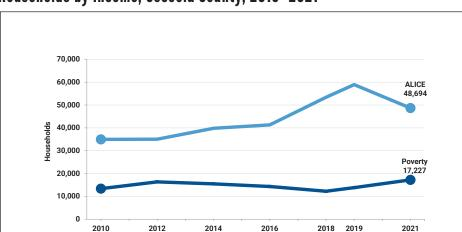
As circumstances change, households may find themselves below or above the ALICE Threshold at different times. While the COVID-19 pandemic brought employment shifts, health struggles, and school/business closures in 2021, it also spurred unprecedented public assistance through pandemic relief measures. In 2019, 72,767 households in Osceola County were below the ALICE Threshold; in 2021 this number changed to 65,921, (a -9% change).

The Cost of Basics Outpaces Wages

The Household Survival Budget reflects the minimum cost to live and work in the modern economy and includes housing, child care, food, transportation, health care, a smartphone plan, and taxes. It does not include savings for emergencies or future goals like college or retirement. The Household Survival Budget is calculated at the county level and varies by household composition, as costs can vary greatly depending on location and household needs.

In 2021, household costs in Osceola County were well above the Federal Poverty Level of \$12,880 for a single adult and \$26,500 for a family of four.

To see costs for different household compositions in Osceola County, visit <u>UnitedForALICE.org/Household-Budgets/</u> <u>Florida</u>



Households by Income, Osceola County, 2010-2021

Note: See an interactive version of this data at <u>UnitedForALICE.org/Florida</u>

90,822

Total HH's 88,089

Sources: ALICE Threshold, 2010–2021; American Community Survey, 2010–2021

Household Survival Budget, Osceola County, 2021

89.328

97,569

102.705 111.539

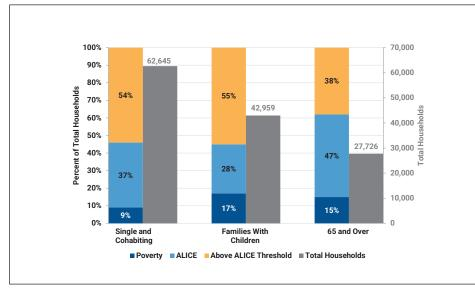
	SINGLE ADULT	2 ADULTS, 1 INFANT, 1 preschooler
Monthly Costs and Credits		
Housing – Rent	\$998	\$1,150
Housing – Utilities	\$154	\$292
Child Care	-	\$1,292
Food	\$416	\$1,136
Transportation	\$359	\$836
Health Care	\$224	\$854
Technology	\$75	\$110
Miscellaneous	\$223	\$567
Tax Payments	\$341	\$944
Tax Credits	\$0	-\$1,246
Monthly Total	\$2,790	\$5,935
ANNUAL TOTAL	\$33,480	\$71,220
Hourly Wage*	\$16.74	\$35.61

Groups with the largest number of households below the ALICE Threshold tend to also be the largest demographic groups. However, when looking at the percentage of each group that is below the ALICE Threshold, some groups are more likely to be ALICE than others.

By addressing the disparities in financial hardship by county demographics, community members can move toward more equitable solutions.

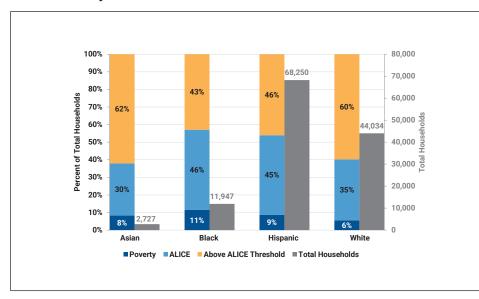
Visit UnitedForALICE.org/Florida to view more national, state, and county data.

Household Financial Status by Household Type, Osceola County, 2021



Source: ALICE Threshold, 2021; American Community Survey, 2021

Household Financial Status by Race/Ethnicity, Osceola County, 2021



Note: All racial categories are for one race alone. Race and ethnicity are overlapping categories; the Asian and Black groups may include Hispanic households. The White group includes only White, non-Hispanic households. The Hispanic group may include households of any race.

Source: ALICE Threshold, 2021; American Community Survey, 2021

Osceola County, 2021

Town	Total Households	% ALICE & Poverty
Kissimmee CCD	57,612	57%
St. Cloud CCD	49,830	46%
South and East Osceola CCD	2,714	40%

ALICE IN PALM BEACH COUNTY



2021 Point-in-Time Data

Population: 1,497,987 • Number of Households: 595,447 (5% change from 2019)
Median Household Income: \$70,002 (state average: \$63,062)
Labor Force Participation Rate: 59.4% (state average: 59.1%)
ALICE Households: 32% (state average: 32%) • Households in Poverty: 12% (state average: 13%)

Financial Hardship Changes Over Time

ALICE is an acronym for Asset Limited, Income Constrained, Employed – households that earn more than the Federal Poverty Level, but less than the basic cost of living for the county (the ALICE Threshold). Households below the ALICE Threshold – ALICE households plus those in poverty – can't afford the essentials.

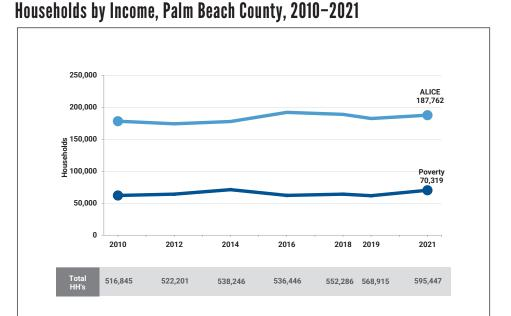
As circumstances change, households may find themselves below or above the ALICE Threshold at different times. While the COVID-19 pandemic brought employment shifts, health struggles, and school/business closures in 2021, it also spurred unprecedented public assistance through pandemic relief measures. In 2019, 244,310 households in Palm Beach County were below the ALICE Threshold; in 2021 this number changed to 258,081, (a 6% change).

The Cost of Basics Outpaces Wages

The Household Survival Budget reflects the minimum cost to live and work in the modern economy and includes housing, child care, food, transportation, health care, a smartphone plan, and taxes. It does not include savings for emergencies or future goals like college or retirement. The Household Survival Budget is calculated at the county level and varies by household composition, as costs can vary greatly depending on location and household needs.

In 2021, household costs in Palm Beach County were well above the Federal Poverty Level of \$12,880 for a single adult and \$26,500 for a family of four.

To see costs for different household compositions in Palm Beach County, visit <u>UnitedForALICE.org/Household-Budgets/</u> <u>Florida</u>



Note: See an interactive version of this data at <u>UnitedForALICE.org/Florida</u> Sources: ALICE Threshold, 2010–2021; American Community Survey, 2010–2021

Household Survival Budget, Palm Beach County, 2021

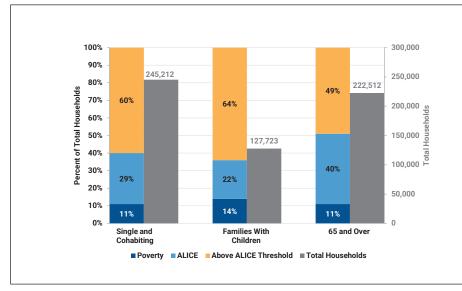
	SINGLE ADULT	2 ADULTS, 1 INFANT, 1 preschooler
Monthly Costs and Credits		
Housing – Rent	\$829	\$1,176
Housing – Utilities	\$154	\$292
Child Care	-	\$1,667
Food	\$514	\$1,402
Transportation	\$359	\$836
Health Care	\$224	\$854
Technology	\$75	\$110
Miscellaneous	\$216	\$634
Tax Payments	\$325	\$1,089
Tax Credits	\$0	-\$1,267
Monthly Total	\$2,696	\$6,793
ANNUAL TOTAL	\$32,352	\$81,516
Hourly Wage*	\$16.18	\$40.76

Groups with the largest number of households below the ALICE Threshold tend to also be the largest demographic groups. However, when looking at the percentage of each group that is below the ALICE Threshold, some groups are more likely to be ALICE than others.

By addressing the disparities in financial hardship by county demographics, community members can move toward more equitable solutions.

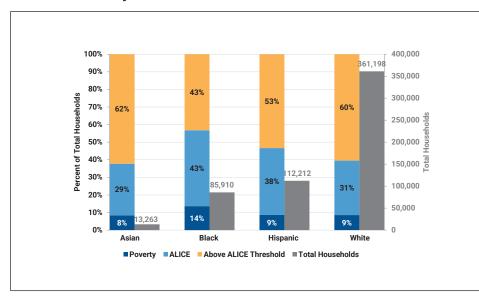
Visit UnitedForALICE.org/Florida to view more national, state, and county data.

Household Financial Status by Household Type, Palm Beach County, 2021



Source: ALICE Threshold, 2021; American Community Survey, 2021

Household Financial Status by Race/Ethnicity, Palm Beach County, 2021



Note: All racial categories are for one race alone. Race and ethnicity are overlapping categories; the Asian and Black groups may include Hispanic households. The White group includes only White, non-Hispanic households. The Hispanic group may include households of any race.

Source: ALICE Threshold, 2021; American Community Survey, 2021

Palm Beach County, 2021

Town	Total Households	% ALICE & Poverty
Belle Glade-Pahokee CCD	9,682	68%
Boca Raton CCD	61,332	37%
Boynton Beach-Delray Beach CCD	145,777	47%
Glades CCD	236	100%
Jupiter CCD	39,006	31%
Lake Worth CCD	81,619	56%
Riviera Beach CCD	45,107	44%
Royal Palm Beach-West Jupiter CCD	42,179	33%
Sunshine Parkway CCD	78,374	34%
Western Community CCD	10,119	27%
West Palm Beach CCD	67,688	55%

ALICE IN PASCO COUNTY

2021 Point-in-Time Data



Population: 584,067 • Number of Households: 230,060 (8% change from 2019) Median Household Income: \$59,470 (state average: \$63,062) Labor Force Participation Rate: 57.1% (state average: 59.1%) ALICE Households: 35% (state average: 32%) • Households in Poverty: 12% (state average: 13%)

Financial Hardship Changes Over Time

ALICE is an acronym for Asset Limited, Income Constrained, Employed households that earn more than the Federal Poverty Level, but less than the basic cost of living for the county (the ALICE Threshold). Households below the ALICE Threshold – ALICE households plus those in poverty - can't afford the essentials.

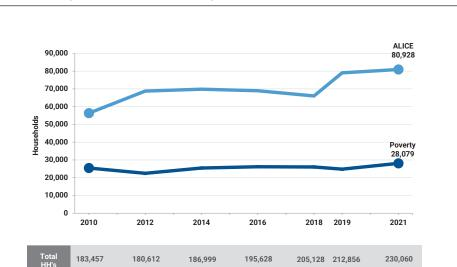
As circumstances change, households may find themselves below or above the ALICE Threshold at different times. While the COVID-19 pandemic brought employment shifts, health struggles, and school/business closures in 2021, it also spurred unprecedented public assistance through pandemic relief measures. In 2019, 103,848 households in Pasco County were below the ALICE Threshold; in 2021 this number changed to 109,007, (a 5% change).

The Cost of Basics **Outpaces Wages**

The Household Survival Budget reflects the minimum cost to live and work in the modern economy and includes housing, child care, food, transportation, health care, a smartphone plan, and taxes. It does not include savings for emergencies or future goals like college or retirement. The Household Survival Budget is calculated at the county level and varies by household composition, as costs can vary greatly depending on location and household needs.

In 2021, household costs in Pasco County were well above the Federal Poverty Level of \$12,880 for a single adult and \$26,500 for a family of four.

To see costs for different household compositions in Pasco County, visit UnitedForALICE.org/Household-Budgets/ Florida



195,628

205.128 212.856

230,060

Households by Income, Pasco County, 2010-2021

Note: See an interactive version of this data at UnitedForALICE.org/Florida

180,612

Sources: ALICE Threshold. 2010–2021: American Community Survey. 2010–2021

Household Survival Budget, Pasco County, 2021

186.999

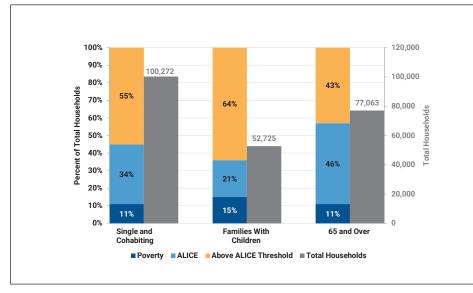
	SINGLE ADULT	2 ADULTS, 1 INFANT, 1 preschooler
Monthly Costs and Credits		
Housing – Rent	\$915	\$1,081
Housing – Utilities	\$154	\$292
Child Care	-	\$1,417
Food	\$450	\$1,227
Transportation	\$359	\$836
Health Care	\$224	\$854
Technology	\$75	\$110
Miscellaneous	\$218	\$582
Tax Payments	\$330	\$976
Tax Credits	\$0	-\$1,267
Monthly Total	\$2,725	\$6,108
ANNUAL TOTAL	\$32,700	\$73,296
Hourly Wage*	\$16.35	\$36.65

Groups with the largest number of households below the ALICE Threshold tend to also be the largest demographic groups. However, when looking at the percentage of each group that is below the ALICE Threshold, some groups are more likely to be ALICE than others.

By addressing the disparities in financial hardship by county demographics, community members can move toward more equitable solutions.

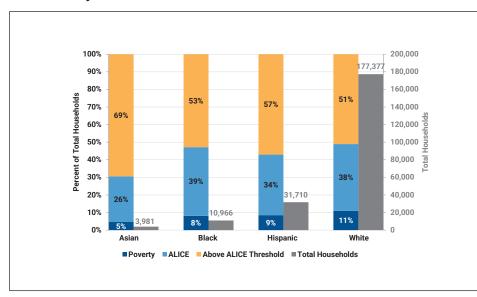
Visit UnitedForALICE.org/Florida to view more national, state, and county data.

Household Financial Status by Household Type, Pasco County, 2021



Source: ALICE Threshold, 2021; American Community Survey, 2021

Household Financial Status by Race/Ethnicity, Pasco County, 2021



Note: All racial categories are for one race alone. Race and ethnicity are overlapping categories; the Asian and Black groups may include Hispanic households. The White group includes only White, non-Hispanic households. The Hispanic group may include households of any race.

Source: ALICE Threshold, 2021; American Community Survey, 2021

Pasco County, 2021

Town	Total Households	% ALICE & Poverty
Central Pasco CCD	55,161	28%
Dade City CCD	5,329	53%
Lacoochee CCD	1,968	58%
New Port Richey CCD	77,936	51%
Port Richey CCD	50,460	59%
Zephyrhills CCD	26,464	62%

ALICE IN PINELLAS COUNTY



2021 Point-in-Time Data

Population: 956,615 • Number of Households: 419,798 (6% change from 2019)
Median Household Income: \$61,947 (state average: \$63,062)
Labor Force Participation Rate: 58.3% (state average: 59.1%)
ALICE Households: 36% (state average: 32%) • Households in Poverty: 12% (state average: 13%)

40,000

20,000

Total HH's 0 2010

402,202

Financial Hardship Changes Over Time

ALICE is an acronym for Asset Limited, Income Constrained, Employed households that earn more than the Federal Poverty Level, but less than the basic cost of living for the county (the ALICE Threshold). Households below the ALICE Threshold — ALICE households plus those in poverty — can't afford the essentials.

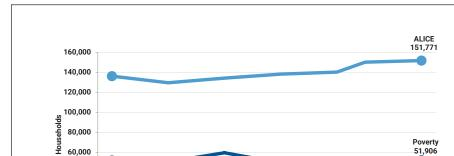
As circumstances change, households may find themselves below or above the ALICE Threshold at different times. While the COVID-19 pandemic brought employment shifts, health struggles, and school/business closures in 2021, it also spurred unprecedented public assistance through pandemic relief measures. In 2019, 193,718 households in Pinellas County were below the ALICE Threshold; in 2021 this number changed to 203,677, (a 5% change).

The Cost of Basics Outpaces Wages

The Household Survival Budget reflects the minimum cost to live and work in the modern economy and includes housing, child care, food, transportation, health care, a smartphone plan, and taxes. It does not include savings for emergencies or future goals like college or retirement. The Household Survival Budget is calculated at the county level and varies by household composition, as costs can vary greatly depending on location and household needs.

In 2021, household costs in Pinellas County were well above the Federal Poverty Level of \$12,880 for a single adult and \$26,500 for a family of four.

To see costs for different household compositions in Pinellas County, visit <u>UnitedForALICE.org/Household-Budgets/</u> <u>Florida</u>



2014

402.575

2016

407,268

2018 2019

405.892 395.286

2021

419,798

Households by Income, Pinellas County, 2010-2021

Note: See an interactive version of this data at <u>UnitedForALICE.org/Florida</u> Sources: ALICE Threshold. 2010–2021: American Community Survey. 2010–2021

2012

404,856

Household Survival Budget, Pinellas County, 2021

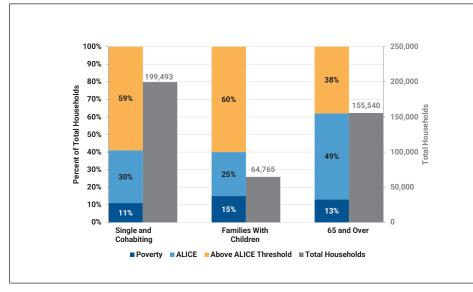
	SINGLE ADULT	2 ADULTS, 1 INFANT, 1 preschooler
Monthly Costs and Credits		
Housing – Rent	\$966	\$1,148
Housing – Utilities	\$154	\$292
Child Care	-	\$1,875
Food	\$484	\$1,318
Transportation	\$359	\$836
Health Care	\$224	\$854
Technology	\$75	\$110
Miscellaneous	\$226	\$643
Tax Payments	\$348	\$1,110
Tax Credits	\$0	-\$1,267
Monthly Total	\$2,836	\$6,919
ANNUAL TOTAL	\$34,032	\$83,028
Hourly Wage*	\$17.02	\$41.51

Groups with the largest number of households below the ALICE Threshold tend to also be the largest demographic groups. However, when looking at the percentage of each group that is below the ALICE Threshold, some groups are more likely to be ALICE than others.

By addressing the disparities in financial hardship by county demographics, community members can move toward more equitable solutions.

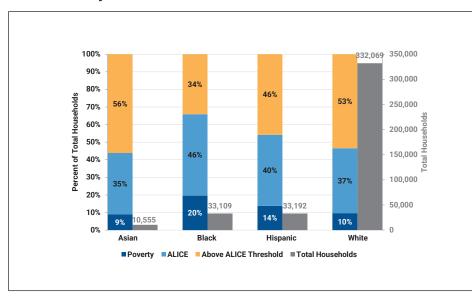
Visit UnitedForALICE.org/Florida to view more national, state, and county data.

Household Financial Status by Household Type, Pinellas County, 2021



Source: ALICE Threshold, 2021; American Community Survey, 2021

Household Financial Status by Race/Ethnicity, Pinellas County, 2021



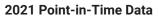
Note: All racial categories are for one race alone. Race and ethnicity are overlapping categories; the Asian and Black groups may include Hispanic households. The White group includes only White, non-Hispanic households. The Hispanic group may include households of any race.

Source: ALICE Threshold, 2021; American Community Survey, 2021

Pinellas County, 2021

Town	Total Households	% ALICE & Poverty
Boca Ciega CCD	29,322	44%
Clearwater CCD	145,797	53%
St. Pete Beach CCD	8,273	34%
St. Petersburg CCD	172,863	50%
Tarpon Springs CCD	59,475	46%

ALICE IN POLK COUNTY





Population: 753,520 • Number of Households: 276,469 (16% change from 2019)
Median Household Income: \$56,379 (state average: \$63,062)
Labor Force Participation Rate: 55.9% (state average: 59.1%)
ALICE Households: 34% (state average: 32%) • Households in Poverty: 16% (state average: 13%)

Financial Hardship Changes Over Time

ALICE is an acronym for Asset Limited, Income Constrained, Employed – households that earn more than the Federal Poverty Level, but less than the basic cost of living for the county (the ALICE Threshold). Households below the ALICE Threshold – ALICE households plus those in poverty – can't afford the essentials.

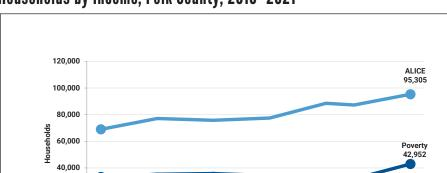
As circumstances change, households may find themselves below or above the ALICE Threshold at different times. While the COVID-19 pandemic brought employment shifts, health struggles, and school/business closures in 2021, it also spurred unprecedented public assistance through pandemic relief measures. In 2019, 118,991 households in Polk County were below the ALICE Threshold; in 2021 this number changed to 138,257, (a 16% change).

The Cost of Basics Outpaces Wages

The Household Survival Budget reflects the minimum cost to live and work in the modern economy and includes housing, child care, food, transportation, health care, a smartphone plan, and taxes. It does not include savings for emergencies or future goals like college or retirement. The Household Survival Budget is calculated at the county level and varies by household composition, as costs can vary greatly depending on location and household needs.

In 2021, household costs in Polk County were well above the Federal Poverty Level of \$12,880 for a single adult and \$26,500 for a family of four.

To see costs for different household compositions in Polk County, visit <u>UnitedForALICE.org/Household-Budgets/</u> <u>Florida</u>



Households by Income, Polk County, 2010-2021

20.000 0 2010 2012 2014 2016 2018 2019 2021 Total HH's 221,073 223,507 218.286 226,429 241.171 238.629 276,469

Note: See an interactive version of this data at <u>UnitedForALICE.org/Florida</u> Sources: ALICE Threshold, 2010–2021; American Community Survey, 2010–2021

Household Survival Budget, Polk County, 2021

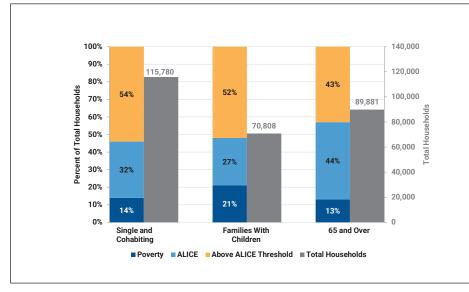
	SINGLE ADULT 2 ADUL 1 PRI	
Monthly Costs and Credits		
Housing – Rent	\$640	\$731
Housing – Utilities	\$154	\$292
Child Care	-	\$1,458
Food	\$430	\$1,174
Transportation	\$359	\$836
Health Care	\$224	\$854
Technology	\$75	\$110
Miscellaneous	\$188	\$546
Tax Payments	\$266	\$898
Tax Credits	\$0	-\$1,267
Monthly Total	\$2,336	\$5,632
ANNUAL TOTAL	\$28,032	\$67,584
Hourly Wage*	\$14.02	\$33.79

Groups with the largest number of households below the ALICE Threshold tend to also be the largest demographic groups. However, when looking at the percentage of each group that is below the ALICE Threshold, some groups are more likely to be ALICE than others.

By addressing the disparities in financial hardship by county demographics, community members can move toward more equitable solutions.

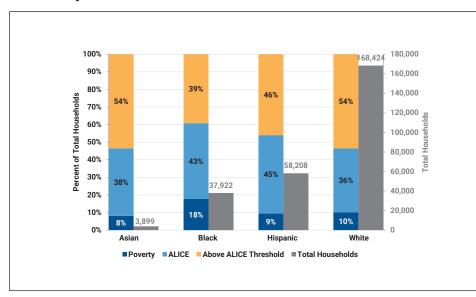
Visit UnitedForALICE.org/Florida to view more national, state, and county data.

Household Financial Status by Household Type, Polk County, 2021



Source: ALICE Threshold, 2021; American Community Survey, 2021

Household Financial Status by Race/Ethnicity, Polk County, 2021



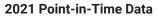
Note: All racial categories are for one race alone. Race and ethnicity are overlapping categories; the Asian and Black groups may include Hispanic households. The White group includes only White, non-Hispanic households. The Hispanic group may include households of any race.

Source: ALICE Threshold, 2021; American Community Survey, 2021

Polk County, 2021

Town	Total Households	% ALICE & Poverty
Bartow CCD	23,023	49%
Frostproof CCD	3,564	60%
Haines City CCD	59,207	50%
Lakeland CCD	99,673	50%
Lake Wales CCD	17,993	57%
Winter Haven- Auburndale CCD	49,718	53%

ALICE IN PUTNAM COUNTY





Population: 74,167 • Number of Households: 29,765 (-4% change from 2019)
Median Household Income: \$33,370 (state average: \$63,062)
Labor Force Participation Rate: 42.1% (state average: 59.1%)
ALICE Households: 37% (state average: 32%) • Households in Poverty: 26% (state average: 13%)

Financial Hardship Changes Over Time

ALICE is an acronym for Asset Limited, Income Constrained, Employed – households that earn more than the Federal Poverty Level, but less than the basic cost of living for the county (the ALICE Threshold). Households below the ALICE Threshold – ALICE households plus those in poverty – can't afford the essentials.

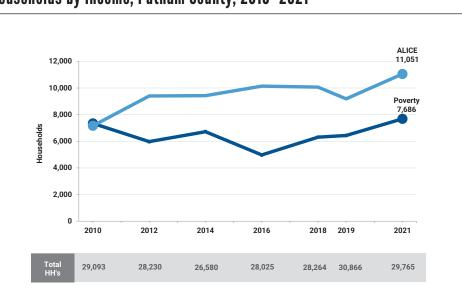
As circumstances change, households may find themselves below or above the ALICE Threshold at different times. While the COVID-19 pandemic brought employment shifts, health struggles, and school/business closures in 2021, it also spurred unprecedented public assistance through pandemic relief measures. In 2019, 15,623 households in Putnam County were below the ALICE Threshold; in 2021 this number changed to 18,737, (a 20% change).

The Cost of Basics Outpaces Wages

The Household Survival Budget reflects the minimum cost to live and work in the modern economy and includes housing, child care, food, transportation, health care, a smartphone plan, and taxes. It does not include savings for emergencies or future goals like college or retirement. The Household Survival Budget is calculated at the county level and varies by household composition, as costs can vary greatly depending on location and household needs.

In 2021, household costs in Putnam County were well above the Federal Poverty Level of \$12,880 for a single adult and \$26,500 for a family of four.

To see costs for different household compositions in Putnam County, visit <u>UnitedForALICE.org/Household-Budgets/</u> <u>Florida</u>



Note: See an interactive version of this data at <u>UnitedForALICE.org/Florida</u> Sources: ALICE Threshold, 2010–2021; American Community Survey, 2010–2021

Household Survival Budget, Putnam County, 2021

	SINGLE ADULT	2 ADULTS, 1 INFANT, 1 preschooler
Monthly Costs and Credits		
Housing – Rent	\$469	\$473
Housing – Utilities	\$154	\$292
Child Care	-	\$938
Food	\$416	\$1,136
Transportation	\$359	\$836
Health Care	\$224	\$854
Technology	\$75	\$110
Miscellaneous	\$170	\$464
Tax Payments	\$226	\$722
Tax Credits	\$0	-\$1,069
Monthly Total	\$2,093	\$4,756
ANNUAL TOTAL	\$25,116	\$57,072
Hourly Wage*	\$12.56	\$28.54

*Wage working full-time required to support this budget For ALICE Survival Budget sources, visit <u>UnitedForALICE.org/Methodology</u>

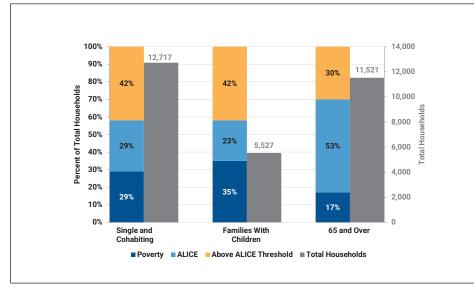
Households by Income, Putnam County, 2010-2021

Groups with the largest number of households below the ALICE Threshold tend to also be the largest demographic groups. However, when looking at the percentage of each group that is below the ALICE Threshold, some groups are more likely to be ALICE than others.

By addressing the disparities in financial hardship by county demographics, community members can move toward more equitable solutions.

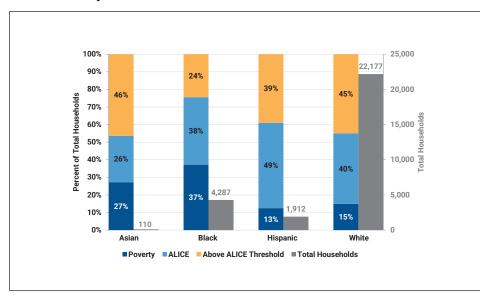
Visit UnitedForALICE.org/Florida to view more national, state, and county data.

Household Financial Status by Household Type, Putnam County, 2021



Source: ALICE Threshold, 2021; American Community Survey, 2021

Household Financial Status by Race/Ethnicity, Putnam County, 2021



Note: All racial categories are for one race alone. Race and ethnicity are overlapping categories; the Asian and Black groups may include Hispanic households. The White group includes only White, non-Hispanic households. The Hispanic group may include households of any race.

Source: ALICE Threshold, 2021; American Community Survey, 2021

Putnam County, 2021

Town	Total Households	% ALICE & Poverty
Crescent City CCD	6,378	60%
East Palatka CCD	3,420	53%
Interlachen-Florahome CCD	10,055	59%
Palatka CCD	9,321	59%

ALICE IN ST. JOHNS COUNTY



2021 Point-in-Time Data

Population: 292,466 • Number of Households: 109,147 (15% change from 2019)
Median Household Income: \$91,602 (state average: \$63,062)
Labor Force Participation Rate: 60.5% (state average: 59.1%)
ALICE Households: 32% (state average: 32%) • Households in Poverty: 6% (state average: 13%)

Financial Hardship Changes Over Time

ALICE is an acronym for Asset Limited, Income Constrained, Employed – households that earn more than the Federal Poverty Level, but less than the basic cost of living for the county (the ALICE Threshold). Households below the ALICE Threshold – ALICE households plus those in poverty – can't afford the essentials.

As circumstances change, households may find themselves below or above the ALICE Threshold at different times. While the COVID-19 pandemic brought employment shifts, health struggles, and school/business closures in 2021, it also spurred unprecedented public assistance through pandemic relief measures. In 2019, 28,391 households in St. Johns County were below the ALICE Threshold; in 2021 this number changed to 41,200, (a 45% change).

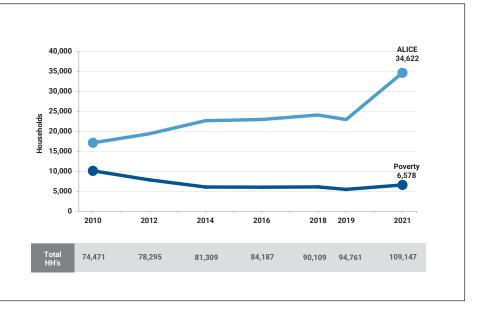
The Cost of Basics Outpaces Wages

The Household Survival Budget reflects the minimum cost to live and work in the modern economy and includes housing, child care, food, transportation, health care, a smartphone plan, and taxes. It does not include savings for emergencies or future goals like college or retirement. The Household Survival Budget is calculated at the county level and varies by household composition, as costs can vary greatly depending on location and household needs.

In 2021, household costs in St. Johns County were well above the Federal Poverty Level of \$12,880 for a single adult and \$26,500 for a family of four.

To see costs for different household compositions in St. Johns County, visit <u>UnitedForALICE.org/Household-Budgets/</u> <u>Florida</u>





Note: See an interactive version of this data at <u>UnitedForALICE.org/Florida</u> Sources: ALICE Threshold, 2010–2021; American Community Survey, 2010–2021

Household Survival Budget, St. Johns County, 2021

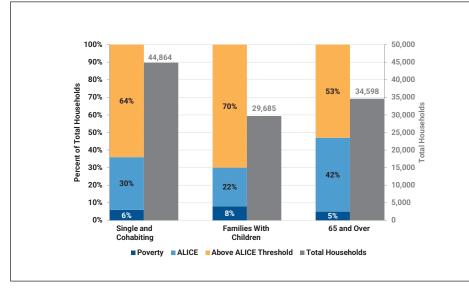
	SINGLE ADULT	2 ADULTS, 1 INFANT, 1 preschooler
Monthly Costs and Credits		
Housing – Rent	\$810	\$1,146
Housing – Utilities	\$154	\$292
Child Care	-	\$1,458
Food	\$539	\$1,471
Transportation	\$359	\$836
Health Care	\$224	\$854
Technology	\$75	\$110
Miscellaneous	\$216	\$617
Tax Payments	\$327	\$1,052
Tax Credits	\$0	-\$1,267
Monthly Total	\$2,704	\$6,569
ANNUAL TOTAL	\$32,448	\$78,828
Hourly Wage*	\$16.22	\$39.41

Groups with the largest number of households below the ALICE Threshold tend to also be the largest demographic groups. However, when looking at the percentage of each group that is below the ALICE Threshold, some groups are more likely to be ALICE than others.

By addressing the disparities in financial hardship by county demographics, community members can move toward more equitable solutions.

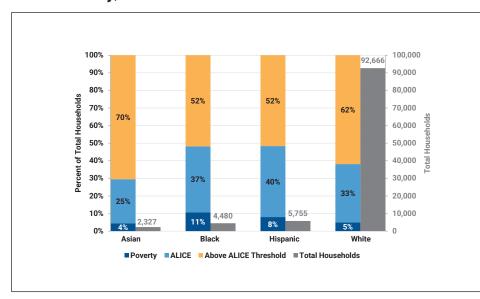
Visit UnitedForALICE.org/Florida to view more national, state, and county data.

Household Financial Status by Household Type, St. Johns County, 2021



Source: ALICE Threshold, 2021; American Community Survey, 2021

Household Financial Status by Race/Ethnicity, St. Johns County, 2021



Note: All racial categories are for one race alone. Race and ethnicity are overlapping categories; the Asian and Black groups may include Hispanic households. The White group includes only White, non-Hispanic households. The Hispanic group may include households of any race.

Source: ALICE Threshold, 2021; American Community Survey, 2021

Town	Total Households	% ALICE & Poverty
Fruit Cove CCD	18,005	21%
Hastings CCD	4,823	51%
Matanzas CCD	8,235	55%
Ponte Vedra CCD	12,441	32%
St. Augustine CCD	52,136	43%

ALICE IN ST. LUCIE COUNTY



2021 Point-in-Time Data

Population: 343,579 • Number of Households: 131,235 (12% change from 2019) Median Household Income: \$62,797 (state average: \$63,062) Labor Force Participation Rate: 56.1% (state average: 59.1%) ALICE Households: 35% (state average: 32%) • Households in Poverty: 10% (state average: 13%)

Financial Hardship Changes Over Time

ALICE is an acronym for Asset Limited, Income Constrained, Employed households that earn more than the Federal Poverty Level, but less than the basic cost of living for the county (the ALICE Threshold). Households below the ALICE Threshold – ALICE households plus those in poverty - can't afford the essentials.

As circumstances change, households may find themselves below or above the ALICE Threshold at different times. While the COVID-19 pandemic brought employment shifts, health struggles, and school/business closures in 2021, it also spurred unprecedented public assistance through pandemic relief measures. In 2019, 53,557 households in St. Lucie County were below the ALICE Threshold; in 2021 this number changed to 58,714, (a 10% change).

The Cost of Basics **Outpaces Wages**

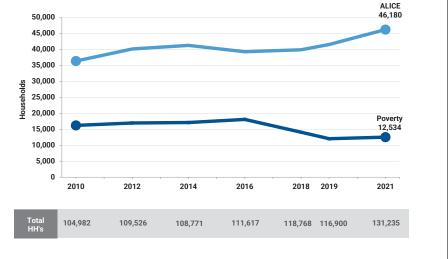
The Household Survival Budget reflects the minimum cost to live and work in the modern economy and includes housing, child care, food, transportation, health care, a smartphone plan, and taxes. It does not include savings for emergencies or future goals like college or retirement. The Household Survival Budget is calculated at the county level and varies by household composition, as costs can vary greatly depending on location and household needs.

In 2021, household costs in St. Lucie County were well above the Federal Poverty Level of \$12,880 for a single adult and \$26,500 for a family of four.

To see costs for different household compositions in St. Lucie County, visit UnitedForALICE.org/Household-Budgets/ Florida



Households by Income, St. Lucie County, 2010–2021



Note: See an interactive version of this data at UnitedForALICE.org/Florida Sources: ALICE Threshold, 2010-2021; American Community Survey, 2010-2021

Household Survival Budget, St. Lucie County, 2021

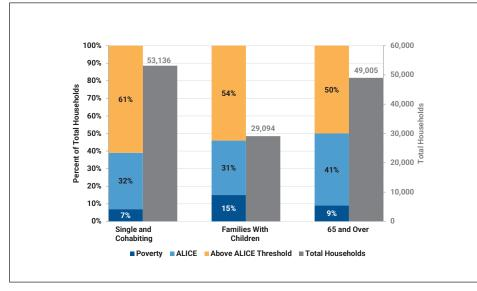
	SINGLE ADULT	2 ADULTS, 1 INFANT, 1 preschooler
Monthly Costs and Credits		
Housing – Rent	\$811	\$970
Housing – Utilities	\$154	\$292
Child Care	-	\$1,354
Food	\$436	\$1,189
Transportation	\$359	\$836
Health Care	\$224	\$854
Technology	\$75	\$110
Miscellaneous	\$206	\$560
Tax Payments	\$304	\$931
Tax Credits	\$0	-\$1,267
Monthly Total	\$2,569	\$5,829
ANNUAL TOTAL	\$30,828	\$69,948
Hourly Wage*	\$15.41	\$34.97

Groups with the largest number of households below the ALICE Threshold tend to also be the largest demographic groups. However, when looking at the percentage of each group that is below the ALICE Threshold, some groups are more likely to be ALICE than others.

By addressing the disparities in financial hardship by county demographics, community members can move toward more equitable solutions.

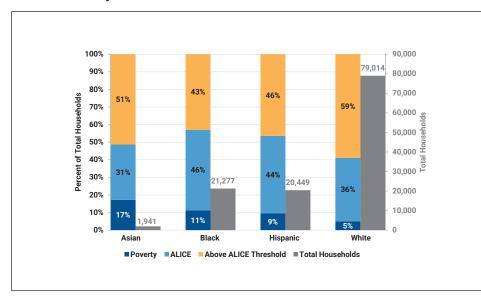
Visit UnitedForALICE.org/Florida to view more national, state, and county data.

Household Financial Status by Household Type, St. Lucie County, 2021



Source: ALICE Threshold, 2021; American Community Survey, 2021

Household Financial Status by Race/Ethnicity, St. Lucie County, 2021



Note: All racial categories are for one race alone. Race and ethnicity are overlapping categories; the Asian and Black groups may include Hispanic households. The White group includes only White, non-Hispanic households. The Hispanic group may include households of any race.

Source: ALICE Threshold, 2021; American Community Survey, 2021

Total

Households

33.121

5,067

% ALICE &

Poverty

63%

42%

St. Lucie County, 2021

Town

Hutchinson Island CCD

Port St. Lucie CCD

West St. Lucie CCD

Fort Pierce CCD

ALICE IN SANTA ROSA COUNTY



2021 Point-in-Time Data

Population: 193,998 • Number of Households: 67,534 (2% change from 2019) Median Household Income: \$82,059 (state average: \$63,062) Labor Force Participation Rate: 58.5% (state average: 59.1%) ALICE Households: 27% (state average: 32%) • Households in Poverty: 9% (state average: 13%)

Financial Hardship Changes Over Time

ALICE is an acronym for Asset Limited, Income Constrained, Employed households that earn more than the Federal Poverty Level, but less than the basic cost of living for the county (the ALICE Threshold). Households below the ALICE Threshold – ALICE households plus those in poverty - can't afford the essentials.

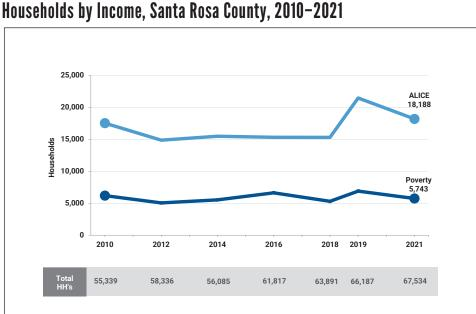
As circumstances change, households may find themselves below or above the ALICE Threshold at different times. While the COVID-19 pandemic brought employment shifts, health struggles, and school/business closures in 2021, it also spurred unprecedented public assistance through pandemic relief measures. In 2019, 28,355 households in Santa Rosa County were below the ALICE Threshold; in 2021 this number changed to 23,931, (a -16% change).

The Cost of Basics **Outpaces Wages**

The Household Survival Budget reflects the minimum cost to live and work in the modern economy and includes housing, child care, food, transportation, health care, a smartphone plan, and taxes. It does not include savings for emergencies or future goals like college or retirement. The Household Survival Budget is calculated at the county level and varies by household composition, as costs can vary greatly depending on location and household needs.

In 2021, household costs in Santa Rosa County were well above the Federal Poverty Level of \$12,880 for a single adult and \$26,500 for a family of four.

To see costs for different household compositions in Santa Rosa County, visit UnitedForALICE.org/Household-Budgets/ Florida



Note: See an interactive version of this data at UnitedForALICE.org/Florida Sources: ALICE Threshold. 2010–2021: American Community Survey. 2010–2021

<u>Household Survival Budget, Santa Rosa County, 2021</u>

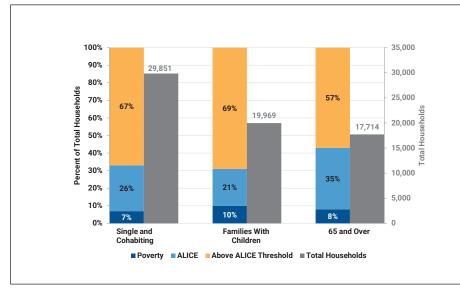
	SINGLE ADULT	2 ADULTS, 1 INFANT, 1 preschooler
Monthly Costs and Credits		
Housing – Rent	\$710	\$806
Housing – Utilities	\$154	\$292
Child Care	-	\$1,354
Food	\$478	\$1,303
Transportation	\$359	\$836
Health Care	\$224	\$854
Technology	\$75	\$110
Miscellaneous	\$200	\$556
Tax Payments	\$292	\$920
Tax Credits	\$0	-\$1,267
Monthly Total	\$2,492	\$5,764
ANNUAL TOTAL	\$29,904	\$69,168
Hourly Wage*	\$14.95	\$34.58

Groups with the largest number of households below the ALICE Threshold tend to also be the largest demographic groups. However, when looking at the percentage of each group that is below the ALICE Threshold, some groups are more likely to be ALICE than others.

By addressing the disparities in financial hardship by county demographics, community members can move toward more equitable solutions.

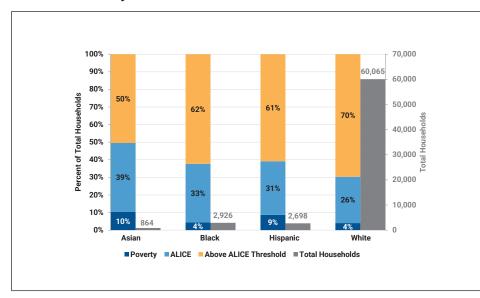
Visit UnitedForALICE.org/Florida to view more national, state, and county data.

Household Financial Status by Household Type, Santa Rosa County, 2021



Source: ALICE Threshold, 2021; American Community Survey, 2021

Household Financial Status by Race/Ethnicity, Santa Rosa County, 2021



Note: All racial categories are for one race alone. Race and ethnicity are overlapping categories; the Asian and Black groups may include Hispanic households. The White group includes only White, non-Hispanic households. The Hispanic group may include households of any race.

Source: ALICE Threshold, 2021; American Community Survey, 2021

Santa Rosa County, 2021

Town	Total Households	% ALICE & Poverty
Allentown CCD	1,196	43%
Avalon-Mulat CCD	3,072	17%
Bagdad CCD	2,214	46%
Berrydale CCD	647	37%
East Milton CCD	3,396	52%
Gulf Breeze CCD	2,665	25%
Harold CCD	411	47%
Holley-Navarre CCD	14,525	29%
Jay CCD	1,351	46%
Midway CCD	10,811	34%
Milton CCD	5,166	42%
Munson CCD	603	60%
Navarre Beach CCD	761	24%
Pace CCD	13,898	38%
Skyline CCD	6,818	36%

ALICE IN SARASOTA COUNTY



2021 Point-in-Time Data

Population: 447,057 • Number of Households: 204,018 (9% change from 2019)
Median Household Income: \$71,761 (state average: \$63,062)
Labor Force Participation Rate: 50.2% (state average: 59.1%)
ALICE Households: 29% (state average: 32%) • Households in Poverty: 9% (state average: 13%)

Financial Hardship Changes Over Time

ALICE is an acronym for Asset Limited, Income Constrained, Employed – households that earn more than the Federal Poverty Level, but less than the basic cost of living for the county (the ALICE Threshold). Households below the ALICE Threshold – ALICE households plus those in poverty – can't afford the essentials.

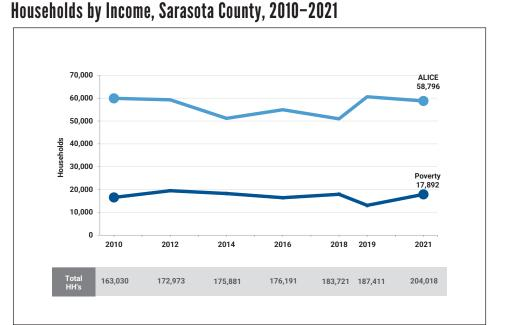
As circumstances change, households may find themselves below or above the ALICE Threshold at different times. While the COVID-19 pandemic brought employment shifts, health struggles, and school/business closures in 2021, it also spurred unprecedented public assistance through pandemic relief measures. In 2019, 73,702 households in Sarasota County were below the ALICE Threshold; in 2021 this number changed to 76,688, (a 4% change).

The Cost of Basics Outpaces Wages

The Household Survival Budget reflects the minimum cost to live and work in the modern economy and includes housing, child care, food, transportation, health care, a smartphone plan, and taxes. It does not include savings for emergencies or future goals like college or retirement. The Household Survival Budget is calculated at the county level and varies by household composition, as costs can vary greatly depending on location and household needs.

In 2021, household costs in Sarasota County were well above the Federal Poverty Level of \$12,880 for a single adult and \$26,500 for a family of four.

To see costs for different household compositions in Sarasota County, visit <u>UnitedForALICE.org/Household-Budgets/</u> <u>Florida</u>



Note: See an interactive version of this data at <u>UnitedForALICE.org/Florida</u> Sources: ALICE Threshold, 2010–2021; American Community Survey, 2010–2021

Household Survival Budget, Sarasota County, 2021

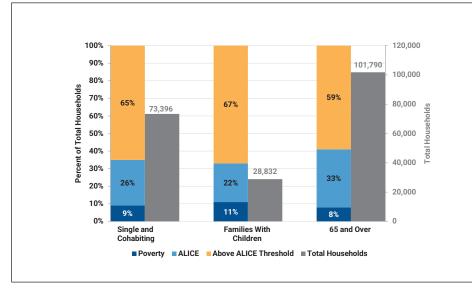
	SINGLE ADULT	2 ADULTS, 1 INFANT, 1 preschooler
Monthly Costs and Credits		
Housing – Rent	\$757	\$1,089
Housing – Utilities	\$154	\$292
Child Care	-	\$1,500
Food	\$509	\$1,387
Transportation	\$359	\$836
Health Care	\$224	\$854
Technology	\$75	\$110
Miscellaneous	\$208	\$607
Tax Payments	\$309	\$1,031
Tax Credits	\$0	-\$1,267
Monthly Total	\$2,595	\$6,439
ANNUAL TOTAL	\$31,140	\$77,268
Hourly Wage*	\$15.57	\$38.63

Groups with the largest number of households below the ALICE Threshold tend to also be the largest demographic groups. However, when looking at the percentage of each group that is below the ALICE Threshold, some groups are more likely to be ALICE than others.

By addressing the disparities in financial hardship by county demographics, community members can move toward more equitable solutions.

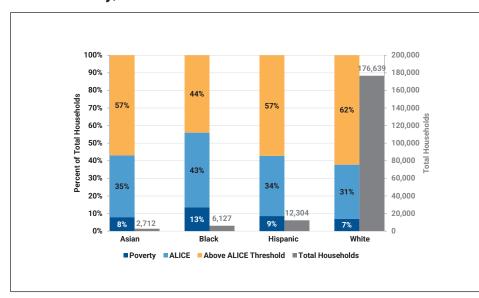
Visit UnitedForALICE.org/Florida to view more national, state, and county data.

Household Financial Status by Household Type, Sarasota County, 2021



Source: ALICE Threshold, 2021; American Community Survey, 2021

Household Financial Status by Race/Ethnicity, Sarasota County, 2021



Note: All racial categories are for one race alone. Race and ethnicity are overlapping categories; the Asian and Black groups may include Hispanic households. The White group includes only White, non-Hispanic households. The Hispanic group may include households of any race.

Source: ALICE Threshold, 2021; American Community Survey, 2021

county-level data is often 1-year estimates

Sarasota County, 2021

Town	Total Households	% ALICE & Poverty
Englewood CCD	8,059	45%
Interior County CCD	4,000	19%
Longboat Key CCD	2,564	20%
North Port CCD	27,941	42%
Osprey-Laurel-Nokomis CCD	11,359	37%
Sarasota CCD	100,407	40%
Venice CCD	39,593	37%

ALICE IN SEMINOLE COUNTY



2021 Point-in-Time Data

Population: 470,093 • Number of Households: 188,239 (4% change from 2019) Median Household Income: \$70,236 (state average: \$63,062) Labor Force Participation Rate: 66.3% (state average: 59.1%) ALICE Households: 33% (state average: 32%) • Households in Poverty: 10% (state average: 13%)

Financial Hardship Changes Over Time

ALICE is an acronym for Asset Limited, Income Constrained, Employed households that earn more than the Federal Poverty Level, but less than the basic cost of living for the county (the ALICE Threshold). Households below the ALICE Threshold – ALICE households plus those in poverty - can't afford the essentials.

As circumstances change, households may find themselves below or above the ALICE Threshold at different times. While the COVID-19 pandemic brought employment shifts, health struggles, and school/business closures in 2021, it also spurred unprecedented public assistance through pandemic relief measures. In 2019, 73,023 households in Seminole County were below the ALICE Threshold; in 2021 this number changed to 80,168, (a 10% change).

The Cost of Basics **Outpaces Wages**

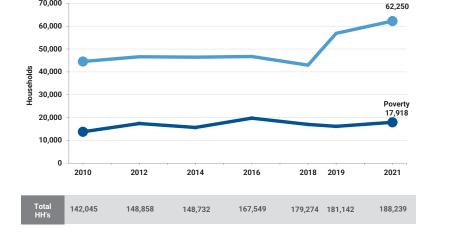
The Household Survival Budget reflects the minimum cost to live and work in the modern economy and includes housing, child care, food, transportation, health care, a smartphone plan, and taxes. It does not include savings for emergencies or future goals like college or retirement. The Household Survival Budget is calculated at the county level and varies by household composition, as costs can vary greatly depending on location and household needs.

In 2021, household costs in Seminole County were well above the Federal Poverty Level of \$12,880 for a single adult and \$26,500 for a family of four.

To see costs for different household compositions in Seminole County, visit UnitedForALICE.org/Household-Budgets/ Florida



Households by Income, Seminole County, 2010–2021



Note: See an interactive version of this data at UnitedForALICE.org/Florida Sources: ALICE Threshold, 2010-2021; American Community Survey, 2010-2021

Household Survival Budget, Seminole County, 2021

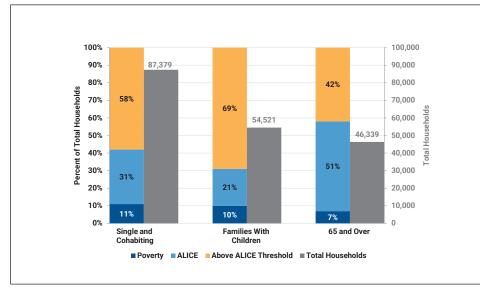
	SINGLE ADULT	2 ADULTS, 1 INFANT, 1 preschooler
Monthly Costs and Credits		
Housing – Rent	\$1,029	\$1,189
Housing – Utilities	\$154	\$292
Child Care	-	\$1,474
Food	\$478	\$1,303
Transportation	\$359	\$836
Health Care	\$224	\$854
Technology	\$75	\$110
Miscellaneous	\$232	\$606
Tax Payments	\$361	\$1,029
Tax Credits	\$0	-\$1,267
Monthly Total	\$2,912	\$6,426
ANNUAL TOTAL	\$34,944	\$77,112
Hourly Wage*	\$17.47	\$38.56

Groups with the largest number of households below the ALICE Threshold tend to also be the largest demographic groups. However, when looking at the percentage of each group that is below the ALICE Threshold, some groups are more likely to be ALICE than others.

By addressing the disparities in financial hardship by county demographics, community members can move toward more equitable solutions.

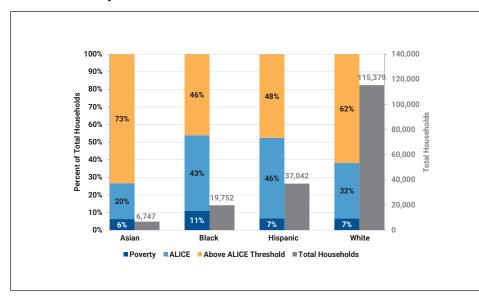
Visit UnitedForALICE.org/Florida to view more national, state, and county data.

Household Financial Status by Household Type, Seminole County, 2021



Source: ALICE Threshold, 2021; American Community Survey, 2021

Household Financial Status by Race/Ethnicity, Seminole County, 2021



Note: All racial categories are for one race alone. Race and ethnicity are overlapping categories; the Asian and Black groups may include Hispanic households. The White group includes only White, non-Hispanic households. The Hispanic group may include households of any race.

Source: ALICE Threshold, 2021; American Community Survey, 2021

% ALICE &

Poverty

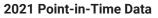
Total

Springs CCD		
Oviedo CCD	36,296	31%
Sanford CCD	54.837	40%

Seminole County, 2021

Town

ALICE IN SUMTER COUNTY





Population: 135,638 • Number of Households: 61,441 (9% change from 2019) Median Household Income: \$64,608 (state average: \$63,062) Labor Force Participation Rate: 24.6% (state average: 59.1%) ALICE Households: 28% (state average: 32%) • Households in Poverty: 9% (state average: 13%)

Financial Hardship Changes Over Time

ALICE is an acronym for Asset Limited, Income Constrained, Employed households that earn more than the Federal Poverty Level, but less than the basic cost of living for the county (the ALICE Threshold). Households below the ALICE Threshold – ALICE households plus those in poverty - can't afford the essentials.

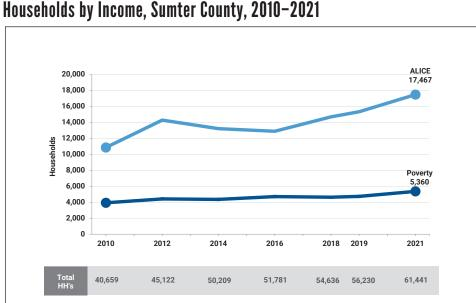
As circumstances change, households may find themselves below or above the ALICE Threshold at different times. While the COVID-19 pandemic brought employment shifts, health struggles, and school/business closures in 2021, it also spurred unprecedented public assistance through pandemic relief measures. In 2019, 20,056 households in Sumter County were below the ALICE Threshold; in 2021 this number changed to 22,827, (a 14% change).

The Cost of Basics **Outpaces Wages**

The Household Survival Budget reflects the minimum cost to live and work in the modern economy and includes housing, child care, food, transportation, health care, a smartphone plan, and taxes. It does not include savings for emergencies or future goals like college or retirement. The Household Survival Budget is calculated at the county level and varies by household composition, as costs can vary greatly depending on location and household needs.

In 2021, household costs in Sumter County were well above the Federal Poverty Level of \$12,880 for a single adult and \$26,500 for a family of four.

To see costs for different household compositions in Sumter County, visit UnitedForALICE.org/Household-Budgets/ Florida



Note: See an interactive version of this data at UnitedForALICE.org/Florida Sources: ALICE Threshold. 2010–2021: American Community Survey. 2010–2021

Household Survival Budget, Sumter County, 2021

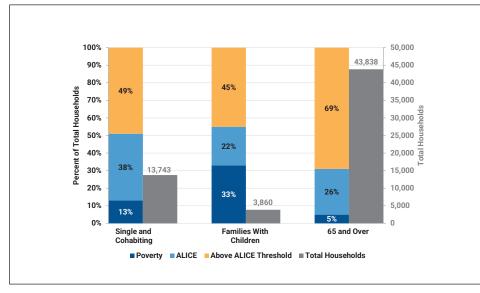
	SINGLE ADULT	2 ADULTS, 1 INFANT, 1 preschooler
Monthly Costs and Credits		
Housing – Rent	\$562	\$654
Housing – Utilities	\$154	\$292
Child Care	-	\$938
Food	\$481	\$1,311
Transportation	\$359	\$836
Health Care	\$224	\$854
Technology	\$75	\$110
Miscellaneous	\$186	\$500
Tax Payments	\$260	\$799
Tax Credits	\$0	-\$1,069
Monthly Total	\$2,301	\$5,225
ANNUAL TOTAL	\$27,612	\$62,700
Hourly Wage*	\$13.81	\$31.35

Groups with the largest number of households below the ALICE Threshold tend to also be the largest demographic groups. However, when looking at the percentage of each group that is below the ALICE Threshold, some groups are more likely to be ALICE than others.

By addressing the disparities in financial hardship by county demographics, community members can move toward more equitable solutions.

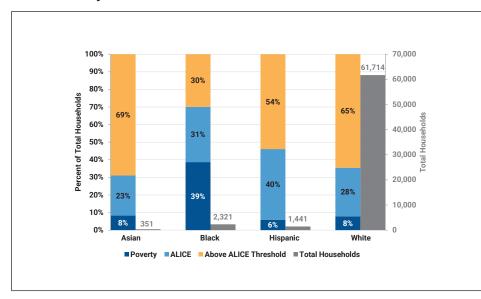
Visit UnitedForALICE.org/Florida to view more national, state, and county data.

Household Financial Status by Household Type, Sumter County, 2021



Source: ALICE Threshold, 2021; American Community Survey, 2021

Household Financial Status by Race/Ethnicity, Sumter County, 2021



Note: All racial categories are for one race alone. Race and ethnicity are overlapping categories; the Asian and Black groups may include Hispanic households. The White group includes only White, non-Hispanic households. The Hispanic group may include households of any race.

Source: ALICE Threshold, 2021; American Community Survey, 2021

 Sumter County, 2021

 Town
 Total Households
 % ALICE & Poverty

 Bushnell-Center Hill CCD
 9,872
 54%

 Wildwood CCD
 51,569
 34%

ALICE IN SUWANNEE COUNTY



2021 Point-in-Time Data

Population: 43,514 • Number of Households: 15,098 (1% change from 2019)
Median Household Income: \$47,218 (state average: \$63,062)
Labor Force Participation Rate: 49.2% (state average: 59.1%)
ALICE Households: 34% (state average: 32%) • Households in Poverty: 16% (state average: 13%)

Financial Hardship Changes Over Time

ALICE is an acronym for Asset Limited, Income Constrained, Employed – households that earn more than the Federal Poverty Level, but less than the basic cost of living for the county (the ALICE Threshold). Households below the ALICE Threshold – ALICE households plus those in poverty – can't afford the essentials.

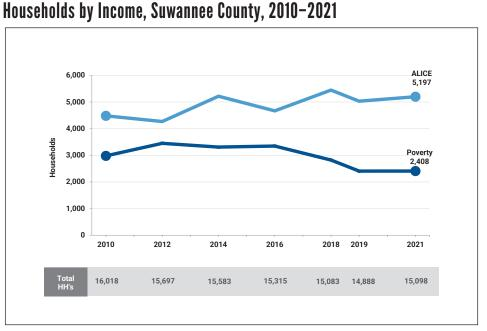
As circumstances change, households may find themselves below or above the ALICE Threshold at different times. While the COVID-19 pandemic brought employment shifts, health struggles, and school/business closures in 2021, it also spurred unprecedented public assistance through pandemic relief measures. In 2019, 7,438 households in Suwannee County were below the ALICE Threshold; in 2021 this number changed to 7,605, (a 2% change).

The Cost of Basics Outpaces Wages

The Household Survival Budget reflects the minimum cost to live and work in the modern economy and includes housing, child care, food, transportation, health care, a smartphone plan, and taxes. It does not include savings for emergencies or future goals like college or retirement. The Household Survival Budget is calculated at the county level and varies by household composition, as costs can vary greatly depending on location and household needs.

In 2021, household costs in Suwannee County were well above the Federal Poverty Level of \$12,880 for a single adult and \$26,500 for a family of four.

To see costs for different household compositions in Suwannee County, visit <u>UnitedForALICE.org/Household-Budgets/</u> <u>Florida</u>



Note: See an interactive version of this data at <u>UnitedForALICE.org/Florida</u> Sources: ALICE Threshold, 2010–2021; American Community Survey, 2010–2021

Household Survival Budget, Suwannee County, 2021

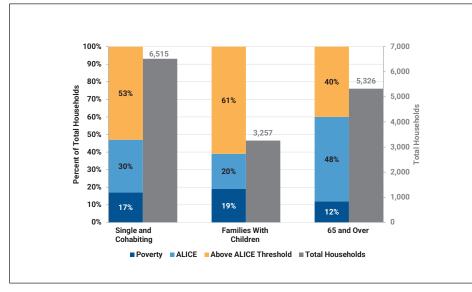
	SINGLE ADULT	2 ADULTS, 1 INFANT, 1 preschooler
Monthly Costs and Credits		
Housing – Rent	\$475	\$442
Housing – Utilities	\$154	\$292
Child Care	-	\$896
Food	\$408	\$1,113
Transportation	\$359	\$836
Health Care	\$224	\$854
Technology	\$75	\$110
Miscellaneous	\$170	\$454
Tax Payments	\$226	\$701
Tax Credits	\$0	-\$1,048
Monthly Total	\$2,091	\$4,650
ANNUAL TOTAL	\$25,092	\$55,800
Hourly Wage*	\$12.55	\$27.90

Groups with the largest number of households below the ALICE Threshold tend to also be the largest demographic groups. However, when looking at the percentage of each group that is below the ALICE Threshold, some groups are more likely to be ALICE than others.

By addressing the disparities in financial hardship by county demographics, community members can move toward more equitable solutions.

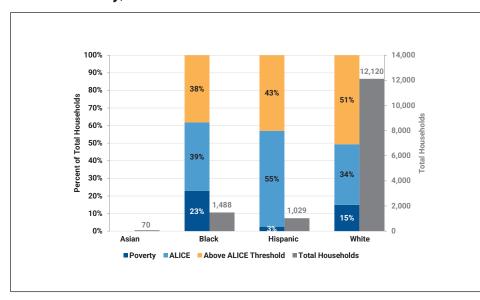
Visit UnitedForALICE.org/Florida to view more national, state, and county data.

Household Financial Status by Household Type, Suwannee County, 2021



Source: ALICE Threshold, 2021; American Community Survey, 2021

Household Financial Status by Race/Ethnicity, Suwannee County, 2021



Note: All racial categories are for one race alone. Race and ethnicity are overlapping categories; the Asian and Black groups may include Hispanic households. The White group includes only White, non-Hispanic households. The Hispanic group may include households of any race.

Source: ALICE Threshold, 2021; American Community Survey, 2021

Town	Total Households	% ALICE & Poverty
Branford CCD	2,481	57%
Dowling Park CCD	3,420	53%
Live Oak CCD	6,600	51%
McAlpin-Wellborn CCD	2,597	39%

ALICE IN TAYLOR COUNTY

2021 Point-in-Time Data



Population: 21,762 • Number of Households: 7,270 (-2% change from 2019)
Median Household Income: \$43,563 (state average: \$63,062)
Labor Force Participation Rate: 39.5% (state average: 59.1%)
ALICE Households: 37% (state average: 32%) • Households in Poverty: 15% (state average: 13%)

Financial Hardship Changes Over Time

ALICE is an acronym for Asset Limited, Income Constrained, Employed – households that earn more than the Federal Poverty Level, but less than the basic cost of living for the county (the ALICE Threshold). Households below the ALICE Threshold – ALICE households plus those in poverty – can't afford the essentials.

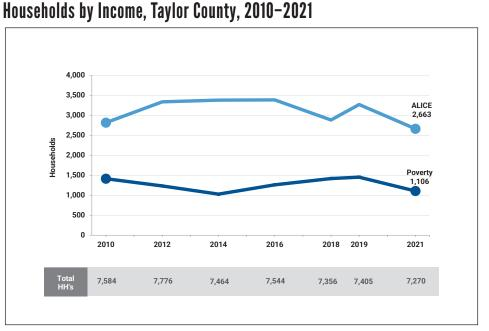
As circumstances change, households may find themselves below or above the ALICE Threshold at different times. While the COVID-19 pandemic brought employment shifts, health struggles, and school/business closures in 2021, it also spurred unprecedented public assistance through pandemic relief measures. In 2019, 4,723 households in Taylor County were below the ALICE Threshold; in 2021 this number changed to 3,769, (a -20% change).

The Cost of Basics Outpaces Wages

The Household Survival Budget reflects the minimum cost to live and work in the modern economy and includes housing, child care, food, transportation, health care, a smartphone plan, and taxes. It does not include savings for emergencies or future goals like college or retirement. The Household Survival Budget is calculated at the county level and varies by household composition, as costs can vary greatly depending on location and household needs.

In 2021, household costs in Taylor County were well above the Federal Poverty Level of \$12,880 for a single adult and \$26,500 for a family of four.

To see costs for different household compositions in Taylor County, visit <u>UnitedForALICE.org/Household-Budgets/</u> <u>Florida</u>



Note: See an interactive version of this data at <u>UnitedForALICE.org/Florida</u> Sources: ALICE Threshold. 2010–2021: American Community Survey. 2010–2021

Household Survival Budget, Taylor County, 2021

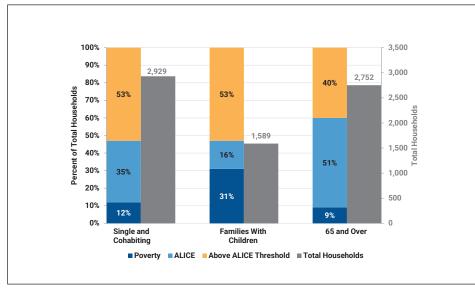
	SINGLE ADULT	2 ADULTS, 1 INFANT, 1 preschooler
Monthly Costs and Credits		
Housing – Rent	\$475	\$442
Housing – Utilities	\$154	\$292
Child Care	-	\$1,146
Food	\$391	\$1,067
Transportation	\$359	\$836
Health Care	\$224	\$854
Technology	\$75	\$110
Miscellaneous	\$168	\$475
Tax Payments	\$222	\$745
Tax Credits	\$0	-\$1,173
Monthly Total	\$2,068	\$4,794
ANNUAL TOTAL	\$24,816	\$57,528
Hourly Wage*	\$12.41	\$28.76

Groups with the largest number of households below the ALICE Threshold tend to also be the largest demographic groups. However, when looking at the percentage of each group that is below the ALICE Threshold, some groups are more likely to be ALICE than others.

By addressing the disparities in financial hardship by county demographics, community members can move toward more equitable solutions.

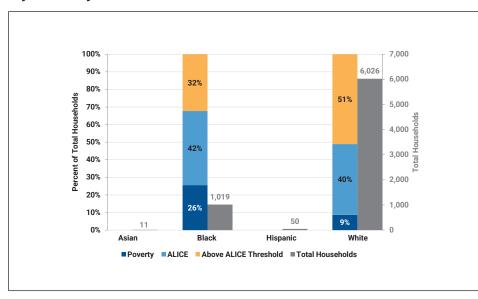
Visit UnitedForALICE.org/Florida to view more national, state, and county data.

Household Financial Status by Household Type, Taylor County, 2021



Source: ALICE Threshold, 2021; American Community Survey, 2021

Household Financial Status by Race/Ethnicity, Taylor County, 2021



Note: All racial categories are for one race alone. Race and ethnicity are overlapping categories; the Asian and Black groups may include Hispanic households. The White group includes only White, non-Hispanic households. The Hispanic group may include households of any race.

Source: ALICE Threshold, 2021; American Community Survey, 2021

Taylor County, 2021

Town	Total Households	% ALICE & Poverty
Perry North CCD	5,377	52%
Perry South CCD	1,893	51%

ALICE IN UNION COUNTY

2021 Point-in-Time Data



Population: 16,141 • Number of Households: 4,064 (3% change from 2019) Median Household Income: \$55,463 (state average: \$63,062) Labor Force Participation Rate: 32.6% (state average: 59.1%) ALICE Households: 28% (state average: 32%) • Households in Poverty: 15% (state average: 13%)

Financial Hardship Changes Over Time

ALICE is an acronym for Asset Limited, Income Constrained, Employed households that earn more than the Federal Poverty Level, but less than the basic cost of living for the county (the ALICE Threshold). Households below the ALICE Threshold – ALICE households plus those in poverty - can't afford the essentials.

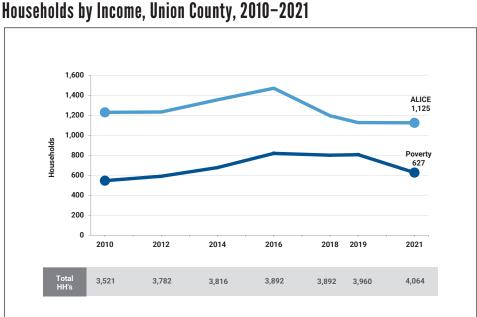
As circumstances change, households may find themselves below or above the ALICE Threshold at different times. While the COVID-19 pandemic brought employment shifts, health struggles, and school/business closures in 2021, it also spurred unprecedented public assistance through pandemic relief measures. In 2019, 1,933 households in Union County were below the ALICE Threshold; in 2021 this number changed to 1,752, (a -9% change).

The Cost of Basics **Outpaces Wages**

The Household Survival Budget reflects the minimum cost to live and work in the modern economy and includes housing, child care, food, transportation, health care, a smartphone plan, and taxes. It does not include savings for emergencies or future goals like college or retirement. The Household Survival Budget is calculated at the county level and varies by household composition, as costs can vary greatly depending on location and household needs.

In 2021, household costs in Union County were well above the Federal Poverty Level of \$12,880 for a single adult and \$26,500 for a family of four.

To see costs for different household compositions in Union County, visit UnitedForALICE.org/Household-Budgets/ Florida



Note: See an interactive version of this data at UnitedForALICE.org/Florida Sources: ALICE Threshold, 2010-2021; American Community Survey, 2010-2021

Household Survival Budget, Union County, 2021

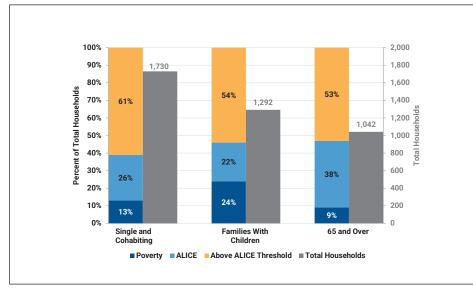
	SINGLE ADULT	2 ADULTS, 1 INFANT, 1 preschooler
Monthly Costs and Credits		
Housing – Rent	\$475	\$442
Housing – Utilities	\$154	\$292
Child Care	-	\$1,416
Food	\$402	\$1,097
Transportation	\$359	\$836
Health Care	\$224	\$854
Technology	\$75	\$110
Miscellaneous	\$169	\$505
Tax Payments	\$225	\$810
Tax Credits	\$0	-\$1,267
Monthly Total	\$2,083	\$5,095
ANNUAL TOTAL	\$24,996	\$61,140
Hourly Wage*	\$12.50	\$30.57

Groups with the largest number of households below the ALICE Threshold tend to also be the largest demographic groups. However, when looking at the percentage of each group that is below the ALICE Threshold, some groups are more likely to be ALICE than others.

By addressing the disparities in financial hardship by county demographics, community members can move toward more equitable solutions.

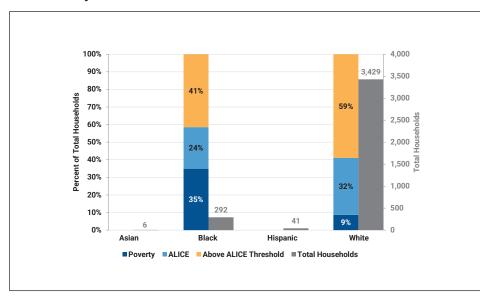
Visit UnitedForALICE.org/Florida to view more national, state, and county data.

Household Financial Status by Household Type, Union County, 2021



Source: ALICE Threshold, 2021; American Community Survey, 2021

Household Financial Status by Race/Ethnicity, Union County, 2021



Note: All racial categories are for one race alone. Race and ethnicity are overlapping categories; the Asian and Black groups may include Hispanic households. The White group includes only White, non-Hispanic households. The Hispanic group may include households of any race.

Source: ALICE Threshold, 2021; American Community Survey, 2021

Union County, 2021

Town

Lake Butler CCD

Worthington Springs

Raiford CCD

CCD

Total

Households

1.719

685

1,660

% ALICE &

Poverty

49%

45%

37%

ALICE IN VOLUSIA COUNTY



2021 Point-in-Time Data

Population: 564,412 • Number of Households: 243,344 (11% change from 2019) Median Household Income: \$58,380 (state average: \$63,062) Labor Force Participation Rate: 53.2% (state average: 59.1%) ALICE Households: 28% (state average: 32%) • Households in Poverty: 14% (state average: 13%)

Financial Hardship Changes Over Time

ALICE is an acronym for Asset Limited, Income Constrained, Employed households that earn more than the Federal Poverty Level, but less than the basic cost of living for the county (the ALICE Threshold). Households below the ALICE Threshold – ALICE households plus those in poverty - can't afford the essentials.

As circumstances change, households may find themselves below or above the ALICE Threshold at different times. While the COVID-19 pandemic brought employment shifts, health struggles, and school/business closures in 2021, it also spurred unprecedented public assistance through pandemic relief measures. In 2019, 98,772 households in Volusia County were below the ALICE Threshold; in 2021 this number changed to 101,751, (a 3% change).

The Cost of Basics **Outpaces Wages**

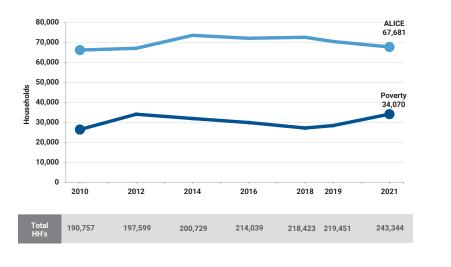
The Household Survival Budget reflects the minimum cost to live and work in the modern economy and includes housing, child care, food, transportation, health care, a smartphone plan, and taxes. It does not include savings for emergencies or future goals like college or retirement. The Household Survival Budget is calculated at the county level and varies by household composition, as costs can vary greatly depending on location and household needs.

In 2021, household costs in Volusia County were well above the Federal Poverty Level of \$12,880 for a single adult and \$26,500 for a family of four.

To see costs for different household compositions in Volusia County, visit UnitedForALICE.org/Household-Budgets/ Florida



Households by Income, Volusia County, 2010-2021



Note: See an interactive version of this data at UnitedForALICE.org/Florida Sources: ALICE Threshold, 2010-2021; American Community Survey, 2010-2021

Household Survival Budget, Volusia County, 2021

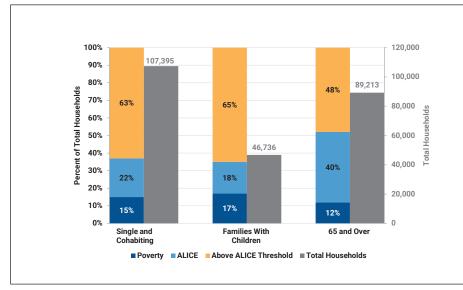
	SINGLE ADULT	2 ADULTS, 1 INFANT, 1 preschooler
Monthly Costs and Credits		
Housing – Rent	\$539	\$758
Housing – Utilities	\$154	\$292
Child Care	-	\$1,375
Food	\$458	\$1,250
Transportation	\$359	\$836
Health Care	\$224	\$854
Technology	\$75	\$110
Miscellaneous	\$181	\$548
Tax Payments	\$251	\$902
Tax Credits	\$0	-\$1,267
Monthly Total	\$2,241	\$5,658
ANNUAL TOTAL	\$26,892	\$67,896
Hourly Wage*	\$13.45	\$33.95

Groups with the largest number of households below the ALICE Threshold tend to also be the largest demographic groups. However, when looking at the percentage of each group that is below the ALICE Threshold, some groups are more likely to be ALICE than others.

By addressing the disparities in financial hardship by county demographics, community members can move toward more equitable solutions.

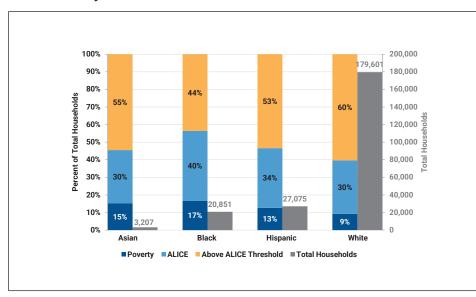
Visit UnitedForALICE.org/Florida to view more national, state, and county data.

Household Financial Status by Household Type, Volusia County, 2021



Source: ALICE Threshold, 2021; American Community Survey, 2021

Household Financial Status by Race/Ethnicity, Volusia County, 2021



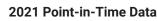
Note: All racial categories are for one race alone. Race and ethnicity are overlapping categories; the Asian and Black groups may include Hispanic households. The White group includes only White, non-Hispanic households. The Hispanic group may include households of any race.

Source: ALICE Threshold, 2021; American Community Survey, 2021

Volusia County, 2021

Town	Total Households	% ALICE & Poverty
Central Volusia CCD	17,745	27%
Daytona Beach CCD	18,009	62%
DeBary-Orange City CCD	19,062	38%
DeLand CCD	28,024	42%
Deltona CCD	36,066	38%
New Smyrna Beach CCD	29,892	44%
North Peninsula CCD	12,320	51%
Ormond Beach CCD	27,210	47%
Pierson-Seville CCD	2,642	36%
Port Orange CCD	31,061	50%
South Peninsula CCD	6,538	41%

ALICE IN WAKULLA COUNTY



Population: 33,144 • Number of Households: 11,266 (1% change from 2019)
Median Household Income: \$72,941 (state average: \$63,062)
Labor Force Participation Rate: 56.6% (state average: 59.1%)
ALICE Households: 30% (state average: 32%) • Households in Poverty: 7% (state average: 13%)

Financial Hardship Changes Over Time

ALICE is an acronym for Asset Limited, Income Constrained, Employed – households that earn more than the Federal Poverty Level, but less than the basic cost of living for the county (the ALICE Threshold). Households below the ALICE Threshold – ALICE households plus those in poverty – can't afford the essentials.

As circumstances change, households may find themselves below or above the ALICE Threshold at different times. While the COVID-19 pandemic brought employment shifts, health struggles, and school/business closures in 2021, it also spurred unprecedented public assistance through pandemic relief measures. In 2019, 4,838 households in Wakulla County were below the ALICE Threshold; in 2021 this number changed to 4,108, (a -15% change).

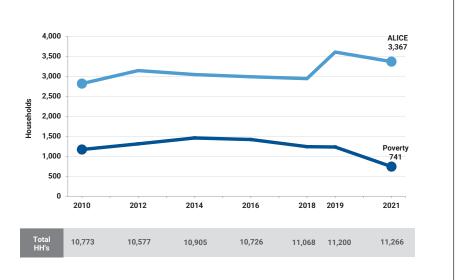
The Cost of Basics Outpaces Wages

The Household Survival Budget reflects the minimum cost to live and work in the modern economy and includes housing, child care, food, transportation, health care, a smartphone plan, and taxes. It does not include savings for emergencies or future goals like college or retirement. The Household Survival Budget is calculated at the county level and varies by household composition, as costs can vary greatly depending on location and household needs.

In 2021, household costs in Wakulla County were well above the Federal Poverty Level of \$12,880 for a single adult and \$26,500 for a family of four.

To see costs for different household compositions in Wakulla County, visit <u>UnitedForALICE.org/Household-Budgets/</u> <u>Florida</u>

Households by Income, Wakulla County, 2010–2021



Note: See an interactive version of this data at <u>UnitedForALICE.org/Florida</u> Sources: ALICE Threshold, 2010–2021; American Community Survey, 2010–2021

Household Survival Budget, Wakulla County, 2021

	SINGLE ADULT	2 ADULTS, 1 INFANT, 1 preschooler
Monthly Costs and Credits		
Housing – Rent	\$524	\$600
Housing – Utilities	\$154	\$292
Child Care	-	\$1,237
Food	\$411	\$1,120
Transportation	\$359	\$836
Health Care	\$224	\$854
Technology	\$75	\$110
Miscellaneous	\$175	\$505
Tax Payments	\$237	\$810
Tax Credits	\$0	-\$1,219
Monthly Total	\$2,159	\$5,145
ANNUAL TOTAL	\$25,908	\$61,740
Hourly Wage*	\$12.95	\$30.87

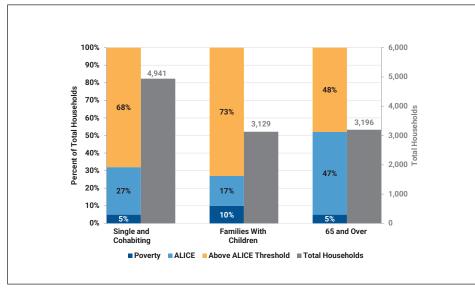


Groups with the largest number of households below the ALICE Threshold tend to also be the largest demographic groups. However, when looking at the percentage of each group that is below the ALICE Threshold, some groups are more likely to be ALICE than others.

By addressing the disparities in financial hardship by county demographics, community members can move toward more equitable solutions.

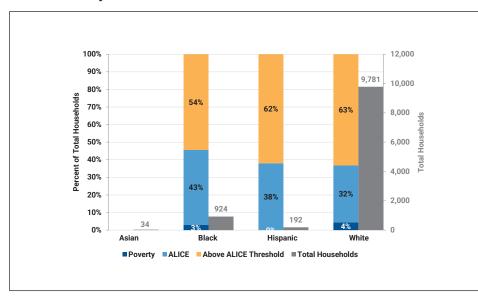
Visit UnitedForALICE.org/Florida to view more national, state, and county data.

Household Financial Status by Household Type, Wakulla County, 2021



Source: ALICE Threshold, 2021; American Community Survey, 2021

Household Financial Status by Race/Ethnicity, Wakulla County, 2021




Note: All racial categories are for one race alone. Race and ethnicity are overlapping categories; the Asian and Black groups may include Hispanic households. The White group includes only White, non-Hispanic households. The Hispanic group may include households of any race.

Source: ALICE Threshold, 2021; American Community Survey, 2021

Wakulla County, 2021

Town	Total Households	% ALICE & Poverty
East Wakulla CCD	9,007	33%
West Wakulla CCD	2,259	51%

ALICE IN WALTON COUNTY





Population: 80,069 • Number of Households: 30,182 (10% change from 2019)
Median Household Income: \$61,787 (state average: \$63,062)
Labor Force Participation Rate: 58.6% (state average: 59.1%)
ALICE Households: 31% (state average: 32%) • Households in Poverty: 12% (state average: 13%)

Financial Hardship Changes Over Time

ALICE is an acronym for Asset Limited, Income Constrained, Employed – households that earn more than the Federal Poverty Level, but less than the basic cost of living for the county (the ALICE Threshold). Households below the ALICE Threshold – ALICE households plus those in poverty – can't afford the essentials.

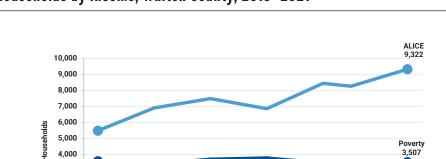
As circumstances change, households may find themselves below or above the ALICE Threshold at different times. While the COVID-19 pandemic brought employment shifts, health struggles, and school/business closures in 2021, it also spurred unprecedented public assistance through pandemic relief measures. In 2019, 11,620 households in Walton County were below the ALICE Threshold; in 2021 this number changed to 12,829, (a 10% change).

The Cost of Basics Outpaces Wages

The Household Survival Budget reflects the minimum cost to live and work in the modern economy and includes housing, child care, food, transportation, health care, a smartphone plan, and taxes. It does not include savings for emergencies or future goals like college or retirement. The Household Survival Budget is calculated at the county level and varies by household composition, as costs can vary greatly depending on location and household needs.

In 2021, household costs in Walton County were well above the Federal Poverty Level of \$12,880 for a single adult and \$26,500 for a family of four.

To see costs for different household compositions in Walton County, visit <u>UnitedForALICE.org/Household-Budgets/</u> <u>Florida</u>



Households by Income, Walton County, 2010-2021

3,000 2,000 1.000 0 2010 2012 2014 2016 2018 2019 2021 Tota HH's 22,447 22,138 22.638 27,207 26.432 27.420 30,182

Note: See an interactive version of this data at <u>UnitedForALICE.org/Florida</u> Sources: ALICE Threshold, 2010–2021; American Community Survey, 2010–2021

Household Survival Budget, Walton County, 2021

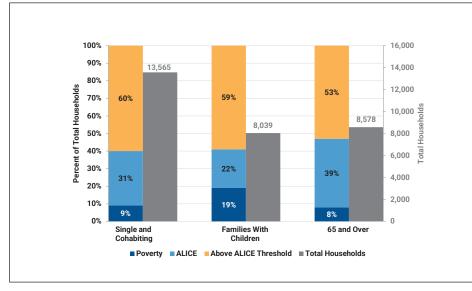
	SINGLE ADULT	2 ADULTS, 1 INFANT, 1 preschooler
Monthly Costs and Credits		
Housing – Rent	\$638	\$674
Housing – Utilities	\$154	\$292
Child Care	-	\$1,219
Food	\$523	\$1,425
Transportation	\$359	\$836
Health Care	\$224	\$854
Technology	\$75	\$110
Miscellaneous	\$197	\$541
Tax Payments	\$286	\$888
Tax Credits	\$0	-\$1,210
Monthly Total	\$2,456	\$5,629
ANNUAL TOTAL	\$29,472	\$67,548
Hourly Wage*	\$14.74	\$33.77

Groups with the largest number of households below the ALICE Threshold tend to also be the largest demographic groups. However, when looking at the percentage of each group that is below the ALICE Threshold, some groups are more likely to be ALICE than others.

By addressing the disparities in financial hardship by county demographics, community members can move toward more equitable solutions.

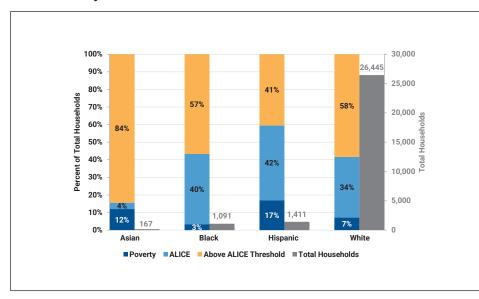
Visit UnitedForALICE.org/Florida to view more national, state, and county data.

Household Financial Status by Household Type, Walton County, 2021



Source: ALICE Threshold, 2021; American Community Survey, 2021

Household Financial Status by Race/Ethnicity, Walton County, 2021



Note: All racial categories are for one race alone. Race and ethnicity are overlapping categories; the Asian and Black groups may include Hispanic households. The White group includes only White, non-Hispanic households. The Hispanic group may include households of any race.

Source: ALICE Threshold, 2021; American Community Survey, 2021

Total

Households

5.975

5 906

4,143

% ALICE &

Poverty

57%

42%

60%

Walton County, 2021

Town

DeFuniak Springs CCD

Paxton-Darlington CCD

Walton Beaches CCD

Freeport CCD

Redbay CCD

ALICE IN WASHINGTON COUNTY



2021 Point-in-Time Data

Population: 24,906 • Number of Households: 8,853 (0% change from 2019)
Median Household Income: \$41,806 (state average: \$63,062)
Labor Force Participation Rate: 44.8% (state average: 59.1%)
ALICE Households: 35% (state average: 32%) • Households in Poverty: 20% (state average: 13%)

Financial Hardship Changes Over Time

ALICE is an acronym for Asset Limited, Income Constrained, Employed – households that earn more than the Federal Poverty Level, but less than the basic cost of living for the county (the ALICE Threshold). Households below the ALICE Threshold – ALICE households plus those in poverty – can't afford the essentials.

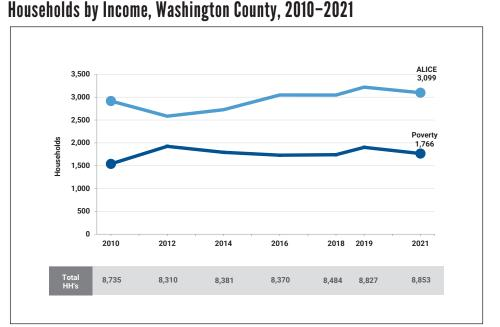
As circumstances change, households may find themselves below or above the ALICE Threshold at different times. While the COVID-19 pandemic brought employment shifts, health struggles, and school/business closures in 2021, it also spurred unprecedented public assistance through pandemic relief measures. In 2019, 5,122 households in Washington County were below the ALICE Threshold; in 2021 this number changed to 4,865, (a -5% change).

The Cost of Basics Outpaces Wages

The Household Survival Budget reflects the minimum cost to live and work in the modern economy and includes housing, child care, food, transportation, health care, a smartphone plan, and taxes. It does not include savings for emergencies or future goals like college or retirement. The Household Survival Budget is calculated at the county level and varies by household composition, as costs can vary greatly depending on location and household needs.

In 2021, household costs in Washington County were well above the Federal Poverty Level of \$12,880 for a single adult and \$26,500 for a family of four.

To see costs for different household compositions in Washington County, visit <u>UnitedForALICE.org/Household-Budgets/</u> <u>Florida</u>



Note: See an interactive version of this data at <u>UnitedForALICE.org/Florida</u> Sources: ALICE Threshold, 2010–2021; American Community Survey, 2010–2021

Household Survival Budget, Washington County, 2021

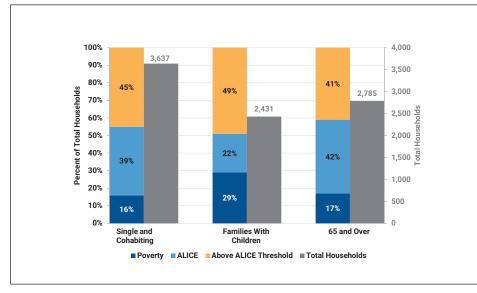
	SINGLE ADULT	2 ADULTS, 1 INFANT, 1 preschooler
Monthly Costs and Credits		
Housing – Rent	\$399	\$442
Housing – Utilities	\$154	\$292
Child Care	-	\$1,045
Food	\$386	\$1,052
Transportation	\$359	\$836
Health Care	\$224	\$854
Technology	\$75	\$110
Miscellaneous	\$160	\$463
Tax Payments	\$207	\$720
Tax Credits	\$0	-\$1,123
Monthly Total	\$1,964	\$4,691
ANNUAL TOTAL	\$23,568	\$56,292
Hourly Wage*	\$11.78	\$28.15

Groups with the largest number of households below the ALICE Threshold tend to also be the largest demographic groups. However, when looking at the percentage of each group that is below the ALICE Threshold, some groups are more likely to be ALICE than others.

By addressing the disparities in financial hardship by county demographics, community members can move toward more equitable solutions.

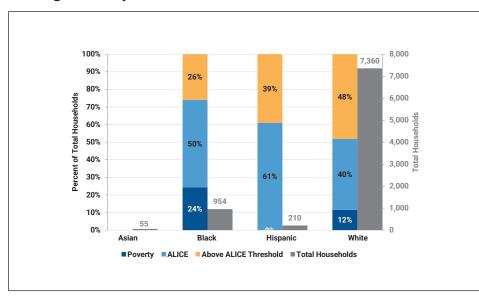
Visit UnitedForALICE.org/Florida to view more national, state, and county data.

Household Financial Status by Household Type, Washington County, 2021



Source: ALICE Threshold, 2021; American Community Survey, 2021

Household Financial Status by Race/Ethnicity, Washington County, 2021



Note: All racial categories are for one race alone. Race and ethnicity are overlapping categories; the Asian and Black groups may include Hispanic households. The White group includes only White, non-Hispanic households. The Hispanic group may include households of any race.

Source: ALICE Threshold, 2021; American Community Survey, 2021

4,374

Total

% ALICE &

Poverty

55%

Washington County, 2021

Town

Caryville CCD

Chipley CCD

Vernon CCD

Note: Municipal-level data on this page is 5-year averages for Census County Subdivisions. Totals will not match county-level numbers because data is not available for the smallest County Subdivisions, and county-level data is often 1-year estimates.
county-level data is often 1-year estimates.